# **TECHNICAL MANUAL**


ORGANIZATIONAL MAINTENANCE
REPAIR PARTS AND SPECIAL TOOLS LISTS

FOR

TRUCK UTILITY: 1/4 TON, 4X4 M151 (2320-00-542-4783) M151A1 (2320-00-763-1092), M151A2 (2320-00-177-9258)

TRUCK, UTILITY: 1/4 TON, 4X4, M151A1C (2320-00-763-1091), M825 (2320-00-177-9257), 106MM RECOILLESS RIFLE

TRUCK, AMBULANCE, FRONTLINE: 1/4 TON, 4X4, M718 (2310-00-782-6056), M718A1 (2310-00-177-9256)



**Technical Manual** 

No. 9-2320-218-20P

HEADQUARTERS
DEPARTMENT OF THE ARMY
Washington, D.C. 15 December 1978

# ORGANIZATIONAL MAINTENANCE REPAIR PARTS AND SPECIAL TOOLS LISTS

TRUCK, UTILITY: 1/4 TON, 4X4, M151 (2320-00-542-4783), M151A1 (2320-00-763-1092), M151A2 (2320-00-177-9258)

TRUCK, UTILITY: 1/4 TON, 4X4, M151A1C (2320-00-763-1091), M825 (2320-00-177-9257), 106MM RECOILLESS RIFLE

TRUCK, AMBULANCE, FRONTLINE: 1/4 TON, 4X4, M718 (2310-00-782-6056), M718A1 (2310-00-177-9256)

Current as of 17 July 1978

## REPORTING ERRORS AND RECOMMENDING IMPROVEMENTS

You can help improve this manual. If you find any mistakes or if you know of a way to improve the procedures, please let us know. Mail your letter, DA Form 2028 (Recommended Changes to Publication and Blank Forms), or DA Form 2028-2 located in the back of this manual direct to: Commander, U.S. Army Tank-Automotive Materiel Readiness Command, ATTN; DRSTA-MBA, Warren, Michigan 48090. A reply will be furnished to you.

# TABLE OF CONTENTS

		Page	Illus. Figure
SECTION I.	INTRODUCTION		
II.	REPAIR PARTS LIST		
GROUP 01	ENGINE ASSEMBLY	3	1
0101	Crankcase, block, and cylinder head	5	2
0102	Crankshaft and related parts	7	3
0103	Flywheel assembly	9	4.
0105	Valve, camshaft and timing gear	11	5/6
0106	Engine lubrication system	15	8/9
0108	Intake manifolds, exhaust manifold and related parts	21	10
02	CLUTCH		
0202	Clutch release mechanism	23	11
03	FUEL SYSTEM		
0301	Carburetor	25	12
0302	Fuel pump and fuel level sending unit	27	13/14
0304	Air cleaner	31	15/17
0306	Fuel tanks, fuel lines and fittings	37	18/22
0312	Accelerator, throttle and choke	49	23/24

\*This manual supersedes TM 9-2320-218-20P, 12 January 1972, including all changes.

		Page	Illus. Figure
04	EXHAUST SYSTEM		
04 0401	Muffler and pipes	53	25
05	COOLING SYSTEM		
0501	Radiator and related parts	55	26
0503	Thermostat and water manifold, water pump and hoses	57	27
0505	Fan and related parts	59	28
06	ELECTRICAL SYSTEM		
0601	Generator, alternator assembly	61	29/30
0603	Starting motor	65	31/32
0605	Ignition components	69	33/35
0607	Instrument panel	77	36/39
0608	Miscellaneous items, electrical	85	40
0609	Lights	87	41/47
0610	Sending units and warning switches	101	48
0611	Horn	103	49
0612	Batteries, storage	105	50
0613	Chassis wiring	109	51/56
07	TRANSMISSION-TRANSFER		1
0700	Transmission assembly	121	57
08	TRANSFER TRANSMISSION		220
0803	Gearshift and controls	123	58
09	PROPELLER SHAFTS		
0900	Propeller shaft	125	73
10	FRONT AXLE		
1002	Differential, front	127	60
1002	Wheel mechanism, front	129	61
1004			
. 11	REAR AXLE	122	62
1102	Differential, rear	133	63
1104	Wheel mechanism	135	03
12	BRAKES		
1201	Handbrakes	139	64/65
1202	Service brakes	143	66
1204	Hydraulic brake system		67/70
13	WHEELS, HUBS, DRUMS		
1301	WHEELS, HUBS, DRUMS Suspension assembly	159	71/74
14	and the state of t		
1401	STEERING Steering assembly	167	75/76
15	FRAME, TOWING ATTACHMENTS		Specific-
1501	Frame assembly	171	77
1503	Pintle and towing attachments	173	78/80
1504	Spare wheel carrier, tire lock	179	81

		Page	Illus. Figure
16	SPRINGS AND SHOCK ABSORBERS		
1601 1604	Springs	181 183	82 83
18	BODY, CAB, HOOD, HULL		
1801	Body, cab, and hood	185	84/86
1805	Floors, transmission cover plate and related parts	191	87
1806	Upholstery and seats	193	88/89
1808	Ambulance litter rails, straps	197	90/93
1812	Special purpose bodies	207	94
22	BODY ACCESSORIES		
2201	Canvas curtains and supports	200	05 107
2202	Accessory items	209	95/97
2210	Data and instruction plates	215	98/106 107
		255	107
33	SPECIAL PURPOSE KITS		
3303	Winterization kits	235	108/122
3305	Deep water fording kit	265	123/125
3307	Special purpose kits	271	126/133
47			
47 4701	GAGES (NON-ELECTRICAL)		
4701	Speedometer and related parts	287	134
95	GENERAL USE STANDARDIZED PARTS		
9501	Bulk material	289	
		207	
SECTION III.	SPECIAL TOOLS LIST		
Group 26	SPECIAL TOOLS AND TEST EQUIPMENT		
2604	Special tools	291	135
SECTION IV.	NCN/DADT NO INDEV	1 2 1	
SECTION IV.	NSN/PART NO. INDEX	293	

# Section I. INTRODUCTION

- 1. Scope. This manual lists spares and repair parts; special tools; special test, measurement, and diagnostic equipment (TMDE), and other special support equipment required for performance of organizational, direct support, and general support maintenance of the M151 series of vehicles. It authorizes the requisitioning and issue of spares and repair parts as indicated by the source and maintenance codes.
- 2. General. This Repair Parts and Special Tools List is divided into the following section:
- a. Section II. Repair Parts List. A list of spares and repair parts authorized for use in the performance of maintenance. The list also includes parts which must be removed for replacement of the authorized parts. Parts lists are composed of functional groups in numeric sequence, with the parts in each group listed in figure and item number sequence. Bulk materials are listed in NSN sequence.
- b. Section III. Special Tools List. A list of special tools, special TMDE, and other special support equipment authorized for the performance of maintenance.
- c. Section IV. National Stock Number and Part Number Index. A list, in National item identification number (NIIN) sequence, of all National stock numbers (NSN) appearing in the listings, followed by a list in alphanumeric sequence of all part numbers appearing in the listings. National stock numbers and part numbers are cross-referenced to each illustration figure and item number appearance. This index is followed by a cross-reference list of reference designators to figure and item numbers.

# 3. Explanation of Columns.

- a. Illustration. This column is divided as follows:
- (1) Figure Number. Indicates the figure number of the illustration on which the item is shown.
- (2) Item Number. The number used to identify item called out in the illustration.
- b. Source, Maintenance, and Recoverability (SMR) Codes.
- (1) Source code. Source codes indicate the manner of acquiring support items for maintenance, repair, or overhaul of end items. Source codes are entered in the first and second positions of the Uniform SMR Code format as follows:

# Code Definition

- PA Item procured and stocked for anticipated or known usage.
- PB Item procured and stocked for insurance purpose because essentiality dictates that a minimum quantity be available in the supply system.
- PC Item procured and stocked and which otherwise would be coded PA except that it is deteriorative in nature.
- PD Support item, excluding support equipment, procured for initial issue or outfitting and stocked only for subsequent or additional initial issues or outfittings.

  Not subject to automatic replenishment.
- PE Support equipment procured and stocked for initial issue or outfitting to specified maintenance repair activities.
- PF Support equipment which will not be stocked but which will be centrally procured on demand.
- PG Item procured and stocked to provide for sustained support for the life of the equipment. It is applied to an item peculiar to the equipment which, because of probable discontinuance or shutdown of production facilities, would prove uneconomical to reproduce at a later time.
- KD An item of a depot overhaul/repair kit and not purchased separately. Depot kit defined as a kit that provides items required at the time of overhaul or repair.
- KF An item of a maintenance kit and not purchased separately. Maintenance kit defined as a kit that provides an item that can be replaced at organizational or intermediate levels of maintenance.
- KB Item included in both a depot overhaul/repair kit and a maintenance kit.
- MO Item to be manufactured or fabricated at organizational level.
- MF Item to be manufactured or fabricated at the direct support maintenance level.

- Item to be manufactured or fabricated at MH the general support maintenance level.
- Item to be manufactured or fabricated at MD the depot maintenance level.
- AO - Item to be assembled at organizational level.
- AF - Item to be assembled at direct support maintenance level.
- AH Item to be assembled at general support maintenance level.
- AD - Item to be assembled at depot maintenance
- XA - Item is not procured or stocked because the requirements for the item will result in the replacement of the next higher assembly.
- XB — Item is not procured or stocked. If not available through salvage, requisition.
- XC - Installation drawing, diagram, instruction sheet, field service drawing, that is identified by manufacturer's part number.
- XD - A support item that is not stocked. When required, item will be procured through normal supply channels.

## NOTE

Cannibalization or salvage may be used as a source of supply for any items coded above except those coded XA and aircraft support items as restricted by AR 700-42.

- (2) Maintenance Code. Maintenance codes are assigned to indicate the levels of maintenance authorized to USE and REPAIR support items. The maintenance codes are entered in the third and fourth positions of the Uniform SMR Code format as follows:
- (a) The maintenance code entered in the third position will indicate the lowest maintenance level authorized to remove, replace, and use the support item. The maintenance code entered in the third position will indicate one of the following levels of maintenance:

Code Application | Explanation

C Crew or operator maintenance performed within organizational maintenance.

- 0 Support item is removed, replaced, used at the organizational level.
- F -Support item is removed, replaced, used at the direct support level.
- Support item is removed, replaced, used at H the general support level.
- D Support items that are removed, replaced. used at depot, mobile depot, or specialized repair activity only.
- (b) The maintenance code entered in the fourth position indicates whether the item is to be repaired and identifies the lowest maintenance level with the capability to perform complete repair (i.e., all authorized maintenance functions). This position will contain one of the following maintenance codes.

#### Code Application | Explanation

- The lowest maintenance level capable of 0 complete repair of the support item is the organizational level.
- F The lowest maintenance level capable of complete repair of the support item is the direct support level.
- H - The lowest maintenance level capable of complete repair of the support item is the general support level.
- D The lowest maintenance level capable of complete repair of the support item is the depot level.
- L - Repair restricted to Specialized Repair Activity.
- Z Nonreparable. No repair is authorized.
- No repair is authorized. The item may be B reconditioned by adjusting, lubricating, etc., at the user level. No parts or special tools are procured for the maintenance of this item.
- (3) Recoverability Code. Recoverability codes are assigned to support items to indicate the disposition action on unserviceable items. The recoverability code is entered in the fifth position of the Uniform SMR Code format as follows:

# Recoverability

Codes

Z - Nonreparable item. When unserviceable, condemn and dispose at the level indicated in position 3.

Definition

- Reparable item. When uneconomically reparable, condemn and dispose at organizational level.
- F Reparable item. When uneconomically reparable, condemn and dispose at the direct support level.
- H Reparable item. When uneconomically reparable, condemn and dispose at the general support level.
- D Reparable item. When beyond lower level repair capability, return to depot.
   Condemnation and disposal not authorized below depot level.
- Reparable item. Repair, condemnation, and disposal not authorized below depot/specialized repair activity level.
- A Item requires special handling or condemnation procedures because of specific reasons (i.e., precious metal content, high dollar value, critical material or hazardous material). Refer to appropriate manuals/directives for specific instructions.
- c. National Stock Number. Indicates the National stock number assigned to the item and which will be used for requisitioning.
- d. Part Number. Indicates the primary number used by the manufacturer (individual, company, firm, corporation, or Government activity), which controls the design and characteristics of the item by means of its engineering drawings, specifications, standards, and inspection requirements to identify an item or range of items.

### NOTE

When a stock numbered item is requisitioned, the item received may have a different part number than the part being replaced.

- e. Federal Supply Code for Manufacturer (FSCM). The FSCM is a 5-digit numeric code listed in SB 708-42 which is used to identify the manufacturer, distributor, or Government agency, etc.
- f. Description. Indicates the Federal item name and, if required, a minimum description to identify the item. Items that are included in kits and sets are listed below the name of the kit or set with the quantity of each item in the kit or set indicated in the quantity incorporated in unit column. When the part to be used

differs between serial numbers of the same model, the effective serial numbers are shown as the last line of the description. In the Special Tools List, the initial basis of issue (BOI) appears as the last line in the entry for each special tool, special TMDE, and other special support equipment. When density of equipments supported exceeds density spread indicated in the basis of issue, the total authorization is increased accordingly.

- g. Unit of Measure (U/M). Indicates the standard of the basic quantity of the listed item as used in performing the actual maintenance function. This measure is expressed by a two-character alphabetical abbreviation (e.g., ea, in, pr, etc). When the unit of measure differs from the unit of issue, the lowest unit of issue that will satisfy the required units of measure will be requisitioned.
- h. Quantity Incorporated in Unit. Indicates the quantity of the item used in the breakout shown on the illustration figure, which is prepared for a functional group, subfunctional group, or an assembly. A "V" appearing in this column in lieu of a quantity indicates that no specific quantity is applicable, (e.g., shims, spacers, etc).

# 4. Special Information.

a. Usable on codes are shown in the description column. Uncoded items are applicable to all models. Identification of the usable codes used in this publication are:

Code	Used On
910	M151
178	M151A1
911	M151A1C
B32	M151A2
243	M718
B30	M718A1
B31	M825

- b. Detailed manufacturing instructions for items source coded to be manufactured or fabricated are found in TM 9-2320-218-20. Bulk materials required to manufacture items are listed in the Bulk Material Group of this manual.
- c. Detailed assembly instructions for items source coded to be assembled are found in TM 9-2320-218-20. Assemble components are listed immediately following the item to be assembled.
- d. Repair parts kits and gasket sets appear as the last entries of the functional group in which the applicable assembly is listed.
- e. (Applicable to revisions or changes only). Action change codes indicated in the left-hand margin of the listing page denote the following:

N-Indicates an added item.

C-Indicates a change in data.

R-Indicates a change in NSN only.

f. The following publications pertain to the M151 series of vehicles and their components:

LO 9-2320-218-12	Lubrication Order
TM 9-2320-218-10	Operator's Manual
TM 9-2320-218-20	Organizational Mainte- nance Manual
TM 9-2320-218-20P	Organizational Mainte- nance Repair Parts and Special Tools List

### 5. How to Locate Repair Parts.

- a. When National Stock Number or Part Number is Unknown:
- (1) First. Using the table of contents, determine the functional group or subgroup, i.e., engine, engine assembly, transmission, transmission assembly, within which the repair part belongs. This is necessary since illustrations are prepared for functional groups or subgroups, and listings are divided into the same groups.
- (2) Second. Find the illustration covering the functional group or subgroup to which the item belongs.
- (3) Third. Identify the item on the illustration and note the illustration figure and item number of the item.

- (4) Fourth. Using the Repair Parts Listing, find the figure and item number noted on the illustration.
- b. When National Stock Number or Part Number is Known:
- (1) First. Using the Index of National Stock Numbers and Part Numbers, find the pertinent National stock number or part number. This index is in ascending NSN sequence followed by a list of part numbers in ascending alphanumeric sequence, crossreferenced to the illustration figure number and item number.
- (2) Second. After finding the figure and item number, locate the figure and item number in the repair parts list.

# 6. Abbreviations and Symbols.

### a. Abbreviations.

Abbreviation	Explanation
al	
alloy-S	
	American Wire Gauge
br	
brg	
cand	
carb-S	carbon steel
cd	cadmium
cond	conductor
cop	copper
ср	
ctd	coated
deg	
dia	diameter
ea	
fil	filament
fin	
ft	
hex	hexagon
hyd	hydraulic
id	inside diameter
in	inch(es)
int-teeth	interlocking teeth
lg	long (length)
lh	
max	
med	
min	
mm	millimeter
	American National Coarse Thread
NEF	American National Extra Fine
	Thread
neg	negative
NF	American National Fine Thread

### TM 9-2320-218-20P

Nonumber	srsingle roll
NPTF American Standards Taper Pipe	stdstandard
Threads (Dryseal)	synsynthetic
odoutside diameter	thkthick
phosphosphate	tndtinned
pltdplated	tuntungsten
pos positive	UNCUnified Coarse Thread
rhright hand	Vvolt
Ssteel	wwide (width)
sglesingle	w/with
sil silver	w/owithout
sqsquare	znzinc

THIS PAGE INTENTIONALLY LEFT BLANK

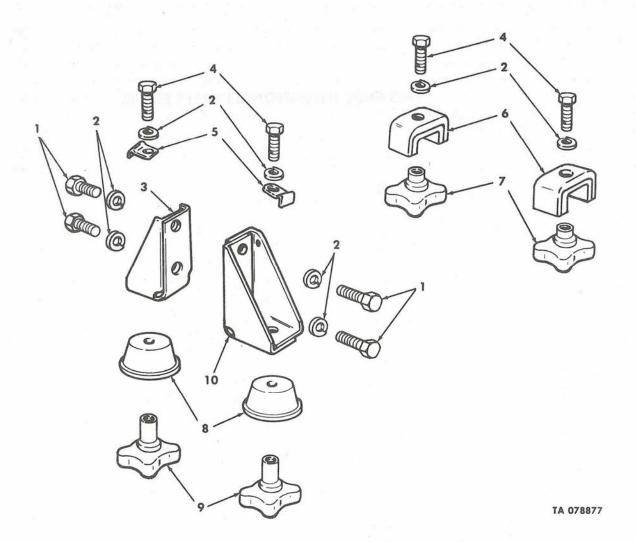


Figure 1. Engine Mounts and Related parts.

(1		(2)	(3)	(4)	(5)	(6)	(7)	(8
(a) IG	(b)	SMR	FEDERAL STOCK	PART		DESCRIPTION		QT IN
10.	NO.	CODE	NUMBER	NUMBER	FSCM	USABLE ON CODE	U/M	UN
						GROUP 0100 ENGINE ASSEMBLY		
1	1	PAOZZ	5306-00-832-6188	10884988	19207	BOLT, MACHINE 7-16 14UNC3A 1 IN. LG ENGINE SUPPORT BRACKET	EA	
1	2	PAOZZ	5310-00-209-0965	MS35338-47	96906	WASHER, LOCK ENGINE SUPPORT BRACKETS ATTACHING (4) FRONT MOUNTS (2) REAR XMOUNTS (2)	EA	
1	3	PAOZZ	2990-00-234-1259	11630498	19207	BRACKET ENGINE SUPPORT FRONT RH	EA	
1	4	PAOZZ	5305-00-710-4193	MS90726-88	96906	SCREW,CAP,HEXAGON ENGINE FRONT MOUNT 2, ENGINE REAR MOUNT 2.	EA	
1	5	PAOZZ	5310-00-809-4085	MS27183-16	96906	WASHER, FLAT ENGINE FRONT MOUNT	EA	
1	6	PAOZZ	5340-00-678-3306	8754676	19207	.MOUNT, RESILIENT ENGINE REAR PART OF KIT P/N 5702254	EA	
1	7	PAOZZ	5340-00-678-1414	8754679	19207	.MOUNT, RESILIENT ENGINE REAR PART OF KIT P/N 5702254	EA	
1	8	PAOZZ	5340-00-678-3304	8754216	19207	.MOUNT, RESILIENT ENGINE FRONT PART OF KIT P/N 5702254	EA	
1	9	PAOZZ	5340-00-678-1413	8754683	19207	MOUNT, RESILIENT ENGINE FRONT PART OF KIT P/N 5702254	EA	
L	10	PAOZZ	2990-00-234-1257	11630497	19207	BRACKET ENGINE SUPPORT FRONT LH	EA	
1 1 1 1 1 1 1 1 1 1 1 1 1 1 1 1 1 1 1 1	6 7 8 9	PAOZZ	2990-00-886-8082	5702254	19207	MOUNT SET RESILIENT ENGINE SUPPORT	EA EA EA EA	
					1			
					a de la constante de la consta			
			-					
		14						
			V					
					100			
	-				1			
					100			
	-				100-			
	1	0.00	14					
						3		

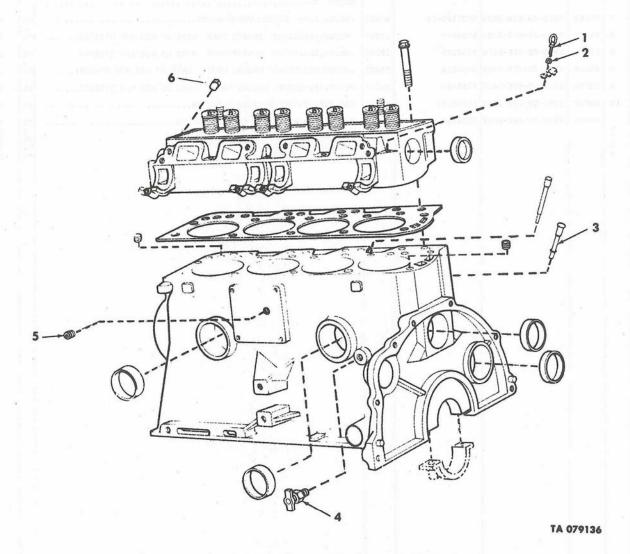


Figure 2. Engine Block and Cylinder Head.

TM9-2320-218-20P

SEC	TION	II				TM9-2320-218-20P		
(1		(2)	(3)	(4)	(5)	(6)	(7)	(8
(a) FIG	(b)	SMR	FEDERAL STOCK	PART		DESCRIPTION		IN U
10.	NO.	CODE	NUMBER	NUMBER	FSCM	USABLE ON CODE.	U/M	U
						GROUP 0101 CRANKCASE, BLOCK AND CYLINDER HEAD		
2	1	PAOZZ	5306-00-050-0346	MS51937-3	96906	BOLT EYE ENGINE LIFTING REAR	EA	
2	2	PAOZZ	5310-00-851-2682		96906		EA	
2	3	PAOZZ	2805-00-177-7880		19207		EA	
2	4	PAOZZ	4820-00-849-1220		96906		EA	
2	200		Manufacture and the second of the second	Construence between the construence	96906			
	5	PAOZZ	4730-00-088-8665					
2	6	PAOZZ	4730-00-221-2138	MS2091.3-3S	96906	PLUG, PIPE SQUARE HEAD, CYLINDER HEATER OUTLET	EA	
						786 - Million 178 - 1		
								-
				47				
		1,000						
		-4			1 1			
		177					15	
		×***	of A. Sure					1
		. 1	1 - 11-6,000 38		1			
		100	9					
		. 1 7		- 1,11111				
					1930			
		11/1	*10 XXI	The Market				
		1 7 14 1		5 (4.9)(3)				
			1 1 1 1 1 1 1 1 1 1 1 1 1 1 1 1 1 1 1 1			The Assessment of the State of		
			a comment					
		Comp						
			12 To	13/12/1/20		1. 1. 1. 1. 1. 1. 1. 1. 1. 1. 1. 1. 1. 1		
			7 0 11 7 20			5		
							1	

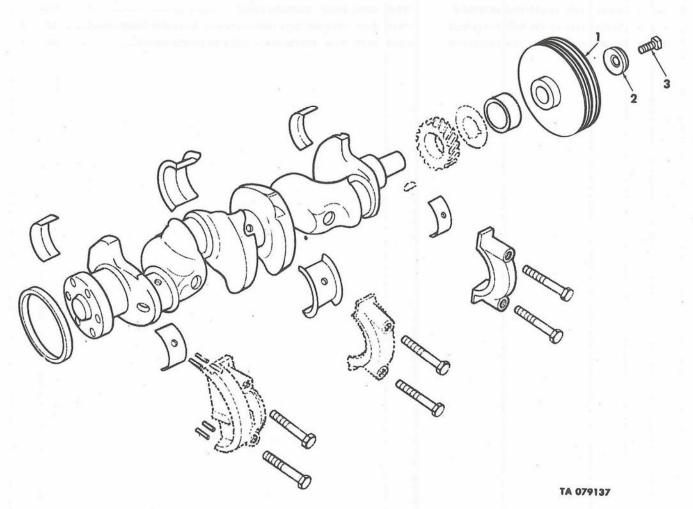
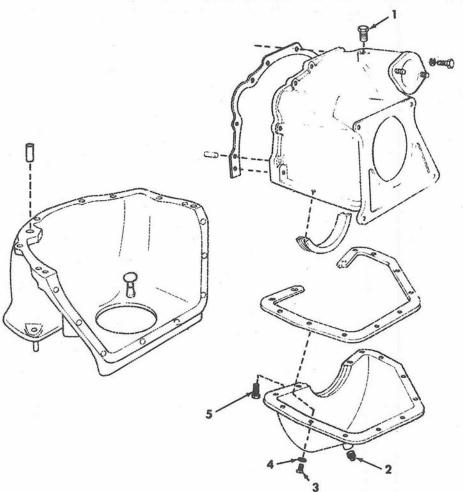
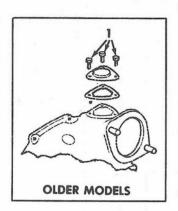


Figure 3. Crankshaft and Related Parts.

100			ON II	(4)	(5)	TM9-2320-218-20P	(7)	(8
(1)	ATION	(2)	(3)	(4)	(5)		1.7	QT
(a)	(b)		FEDERAL			DESCRIPTION		IN
IG IO.	ITEM NO.	SMR	STOCK NUMBER	PART NUMBER	FSCM	USABLE ON CODE.	U/M	U
						GROUP 0102 CRANKSHAFT AND RELATED PARTS		
3	1	PAOZZ	3020-00-832-5659	11599022	19207	PULLRY, GROOVED CRANKSHAFT 60 AMP ALTERNATOR	EA	
3	1	PAOZZ	3020-00-678-1365	8754660	19207	PULLEY, GROOVED CRANKSHAFT 25 AMP GENERATOR178,243,910,911	EA	
3	2	PAOZZ	5305-00-724-6768	MS90726-135	96906	SCREW, CAP, HEXAGON DRIVE PULLEY TO CRANKSHAFT	EA	١,
3	3	PAOZZ	5310-00-410-5754	8754661	19207	WASHER, FLAT CRANKSHAFT PULLEY	EA	
		7						
			para .					
				7 5 6 3 5 6				
							l s	
				President Time				8
							1	
				CHE WITH	-			
			The State of					
	-			10.023	1000		10	
			1 m					
				5,-191				
				714				
				100				
		20	100000					
				1 1 1 1				
				" SUA LO	M R W	a promit forth the disput?		
				1. 7. Tes				
				- 10 mg				
				12 933				
						7		
				1-01-51-6				





TA 079138

Figure 4. Flywheel Housing and Related Parts.

(1)	ATION	(2)	(3)	(4)	(5)	(6) TM9-2320-218-20P	(7)	(8)
a) IG	(b) ITEM	SMR	FEDERAL STOCK	PART NUMBER	FSCM	DESCRIPTION	U/M	INC INC UNI
0.	NO.	CODE	NUMBER	NOMBER	PSOM	USABLE ON CODE	-	
						GROUP 0103 FLYWHEEL ASSEMBLY		
4	,	PAOZZ	5306-30-342-4208	42 42 08	21450		EA	
4		PAOZZ	4730-00-221-2136		96906		EA	
4		PAOZZ	5305-00-988-1723		96906	SCREW, MACHINE FLYWHEEL HOUSING COVER TO HOUSING	EA	
4	4	PAOZZ	5310-00-209-0786	MS35335-33	96906	WASHER, LOCK FLYWHEEL HOUSING COVER TO HOUSING	EA	
4	5	PAOZZ	5305-00-019-1676	7520725	19207	SCREW, ASSEMBLED FLYWHEEL HOUSING COVER TO ENGINE	ΕA	7.
			The second second					
		- 11	"- Nest a			Pari		
			1 7469 11					
				- 1 ASSE			16	
		18 7		1.0				
			Towns and	100				
				- 10 2000				
					100			
							1	
				79.75 (80)			1	
			A TABLE	1 15000				
		3 1						
			0.00					
		- 77	Brillian Co					
						F 35 MT-2		
			6 - 0 - 0 -			Company of the Compan		
				THE LEASE				
			100					
						1.2.2.2.2.3.1		
		.(0						
						9		

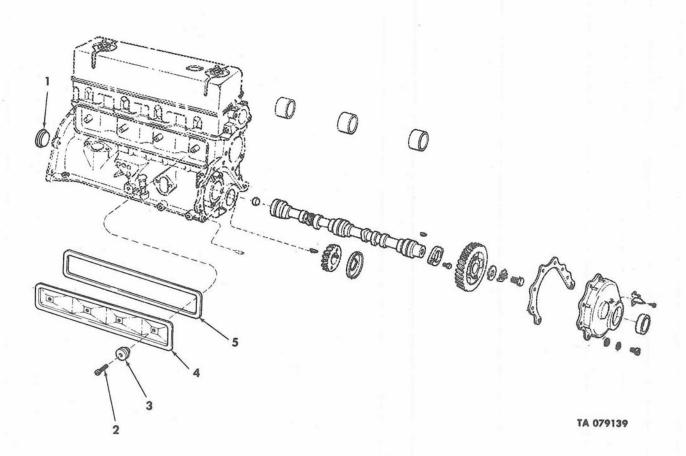


Figure 5. Camshaft, Timing Gear and Valve Push Rod covers.

(1)	- 1	S E G T I ON (2)	(3)	(4)	(5)	(6) TM9-2320-218-20R	(7)	(8
G O.	(b) ITEM NO.	SMR CODE	FEDERAL STOCK NUMBER	PART NUMBER	FSCM	DESCRIPTION	U/M	IN II UN
-			HOMBER		100111	USABLE ON CODE	0716	-
						GROUP 0105 VALVE, CAMSHAFT AND TIMING GEAR	1.	
5	1	PAOZZ	5340-00-578-1424	8754412	19207	PLUG, EXPANSION CYLINDER BLJCK	EA	
5	2	PAOZZ	5305-00-988-1170	MS 35206-284	96906	SCREW, MACHINE VALVE PUSH ROD COVER	EA	
5	3	KFOZZ		8754321	19207	SEAL ASSEMBLY VALVE PUSH ROD COVER	EA	
5	4	XBOZZ		8754319	19207	COVER VALVE PUSH ROD	EA	
5	5	KFOZZ	V 1	8754320	19207	-GASKET VALVE PUSH ROD COVER	EA	
			187					
					4 2			
12			E 45					i i
					F 1			
				A STATE OF THE PARTY OF THE PAR				
			-	0 5 1 1 1 1 1 1 1				
			A					
	- 1							
	-							
			. 5 97 2	OVER DE				
	7							
Į.								133
			46.2 1					
			3/1/200					
30			1152 - 178					
1			14/11/1					
						11		

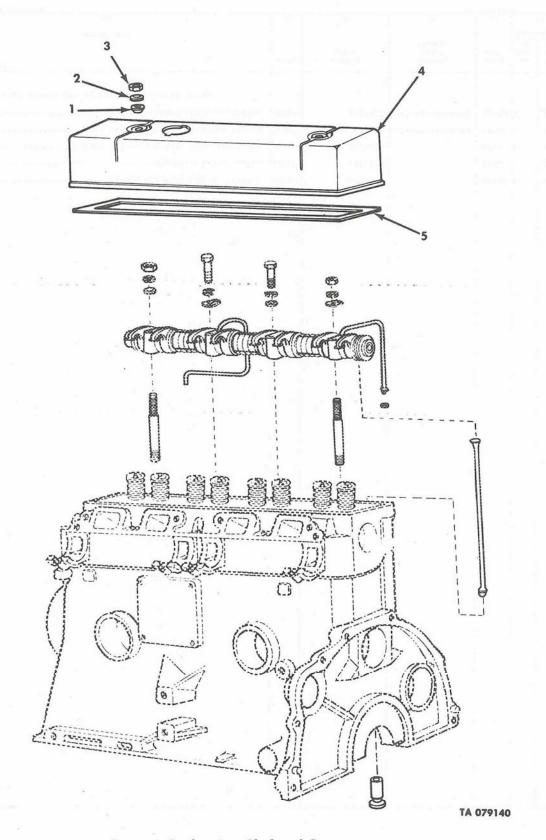


Figure 6. Rocker Arm Shaft and Cover.

(1)		ECTION (2)	(3)	(4)	(5)	(6)	(7)	(8
USTRA						DESCRIPTION		Q
(a) FIG	(b) ITEM	SMR	FEDERAL STOCK	PART	11-			IN
10.	NO.	CODE	NUMBER	NUMBER	FSCM	USABLE ON CODE	U/M	
-	T <sub>oo</sub>				4 -	GROUP 0105 CONTINUED		
6	1	KFOZZ	The state of the s	8754183	19207	SEAL ROCKER ARM COVER	EA	
6		PAOZZ	2805-00-578-1378		19207	RETAINER ROCKER ARM COVER	EA	
			5310-00-880-7746		96906	NUT, PLAIN, HEXAGON ROCKER ARM COVER	EA	
6		PAOZZ					EA	
6		PAOZZ	2805-30-420-9012		19207	COVER ASSEMBLY ROCKER ARM		
6	5	PAOZZ	5330-30-774-6553		19207	GASKET ROCKER ARM COVER	EA	١,
5 5	2	PAOZZ	5330-00-578-1822	5702207	19207	GASKET AND VALVE PUSH ROD COVERGASKET SEAL	EA EA	
5 6 6	3 4	PAOZZ	5330-00-578-1821	5702208	19207	GASKET SET ROCKER ARM COVERGASKET SEAL	EA EA	
				Man . Miles				
				100				
	1 3							
				1 2 2	3 -			
				1 3 - 3 - 3 - 3				
				- J-40				
	4		Mary -					
				1 1				
						.80 1		
					-			
				7.7				
				1751		13		

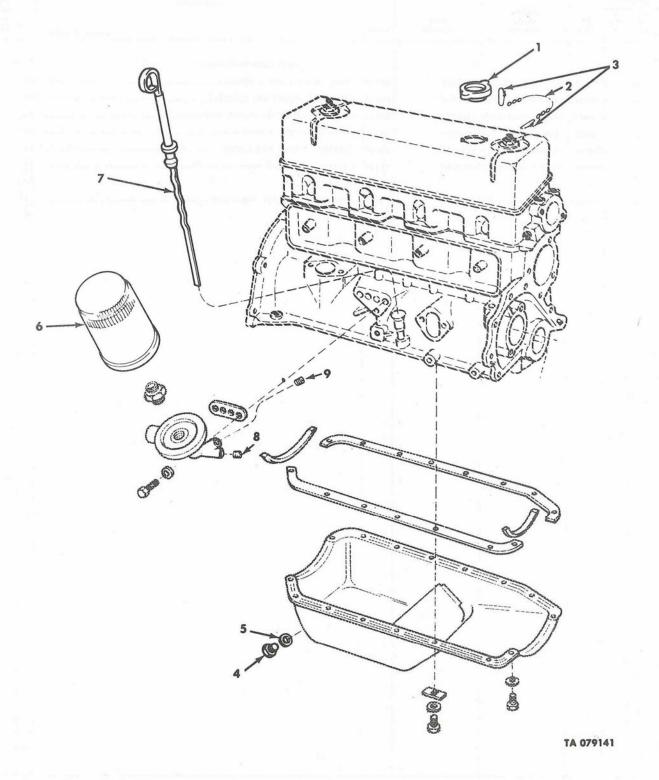


Figure 7. Engine Oil Filter, Oil Pan and Related Parts.

(1)		ECTION (2)	(3)	(4)	(5)	(6) TM9-2320-218-208	(7)	(8)
-	ATION	1	FEDERAL			DESCRIPTION		QTY
a) IG O.	(b) ITEM NO.	SMR	FEDERAL STOCK NUMBER	PART NUMBER	FSCM	USABLE ON CODE	<b>U/M</b>	IN UNIT
						GROUP 0106 ENGINE LUBRICATION SYSTEM		
7	1	PAOZZ	2805-00-578-1386	7044860	19207	CAP ASSEMBLY OIL FILLER	EA	
7	2	PAOZZ	4010-00-262-1551	42C14155-1	80244	CHAIN, WELDLESS DIL FILLER CAP, 6 IN LG	FT	
7	3	PAOZZ	5315-00-514-2660	MS29523-1	96906	PIN, RETAINING OIL FILLER CAP CHAIN	EA	
7	4	PAOZZ	5365-00-476-1028		96906	PLUG, MACHINE OIL PAN, DRAIN	EA	
7		PAOZZ	5330-00-834-2912		96906	GASKET OIL PAN DRAIN PLUG	EA	
7		PAOZZ	2940-30-832-6054		19207	FILTER, FLUID OIL	EA	
7		PAOZZ	6680-30-688-9965 4730-00-344-4683		19207 21450	.PLUG PIPE OIL FILTER ADAPTER	EA	
7		PAOZZ	4730-00-044-4688	100000000000000000000000000000000000000	83299	PLUG PIPE OIL FILTER ADAPTER	EA	
'	,	PAULL	4750 00 044 4000	341000200				
		100	P					
		- 1						
	0.7				10 .			
				-15,2			1.	
				- 15,75				
٠,			17.00					
					-			
				10 00				
		-						
				1,35				
				17. 7.4				
			1.7	1 - 1 5 - 1				
					-			
						* 30°		
						The state of the s		
		1200						
		-						
						to and the surrous some		
			12 SH F 24	100,500	100 -75	Committee of the state of the s		
						15		

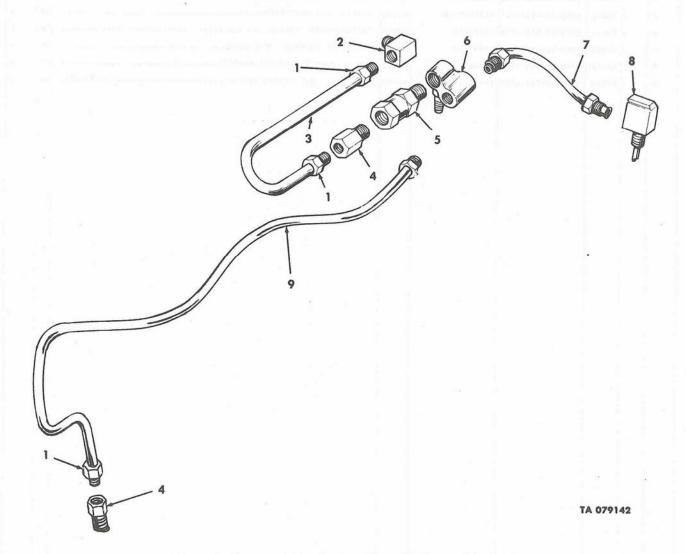


Figure 8. Crankcase Ventilation Lines, Fitting and Related Parts.

(1)	ATION	. (2)	(3)	(4)	(5)	(6)	(7)	(8)
a)	(b)		FEDERAL			DESCRIPTION	-	INC
0.	NO.	CODE	STOCK NUMBER	PART NUMBER	FSCM	USABLE ON CODE	U/M	UN
						GROUP 0106 CONTINJED		
8	1	PAOZZ	4730-00-014-2427	5262172	19207	INVERTED NUT TUBE ROCKER COVER TO VENT VALVE PART OF TUBE	ĒΑ	
8	2	PAOZZ	4730-00-314-3343	143343	24617	ELBOW, PIPE TO TUBE ROCKER SOVER TUBE VENT	EA	
8	3	MOOZZ		10884984	19207	TUBE ASSEMBLY METAL, ROCKER COVER TO VENT VALVE, FABRICATE FROM 2 INERTED NUTS 4730000142427 AND 8.40 INCHES OF TUBE COPPER 4710002775526	EA	
8	-4	PAOZZ	4730-00-288-9953	187343	12204	ADAPTER STRAIGHT CRANKCASE VENT LINE AND VALVE	EA	
8	5	PAOZZ	2805-00-248-1623	11630591	19207	BREATHER CRANKCASE VENTILATION	EA	
8		PAOZZ	4730-00-459-6504		19207	FITTING INTAKE MANIFOLD AND CRANKCASE VALVE	EA	
8		MFOZZ	-rodings	8754548	19207	TUBE ASSEMBLY CARBURETOR TO INTAKE MANIFOLD FABRICATED FROM (2) NUTS 4730-00-014-2427 AND 6-97 IN TUBING 4710-00-277-5526 178,243,910,911	EA	
8	Q	PACZZ	4730-00-406-6782	8754433	19207	FITTING ASSEMBLY VENTILATION SYSTEM	EA	
8		MFOZZ	400 0102	7535983	19207	TUBE ASSEMBLY CYLINDER BLOCK VENT FABRICATE FROM (2) NUT	EA	
•		022				4730-00-014-2427 AND 26.09 IN TUBING 4710-00-277-5526178 243,910,911		
					000			
			- 5 -					
				77				
				100				
			The state of					
	200	uls.					1	
	100		-1/1-0					
	177	H.						
	-		F/F 118	417				
				1000				
			12.4		1 500			
		. /	7 70 63					
				7				
×		100	Marine C	4 38				
		18	1 7	1000				
		V 3				***		
		-3.7	100	100		2 (42) (20)/24 (4)		
					16 5			
			Track.			Street benefits in sometimes plant the		
				T SAME		1. Tarana - 1		
				No. of H	57 TU			

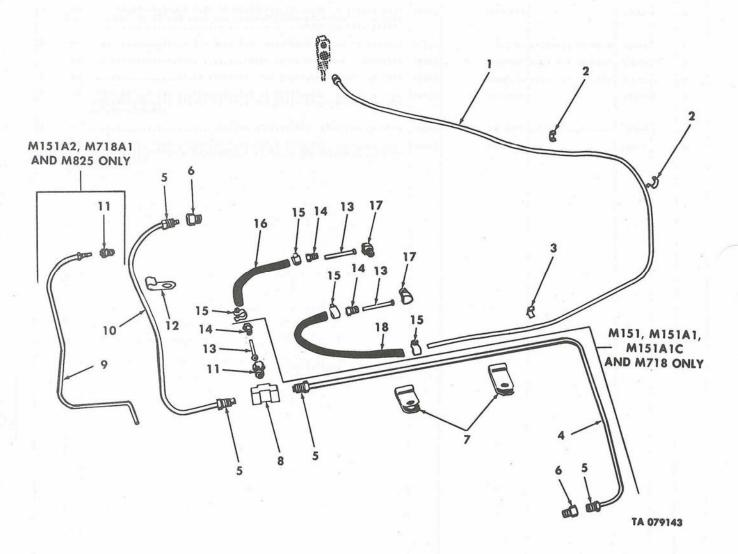


Figure 9. Distributor Ventilation Lines, Fittings and Related Parts.

(1)		ECTION (2)	(3)	(4)	(5)	(6) TM9-2320-218-20P	(7)	(8
a)	(b)		FEDERAL			DESCRIPTION		Q1 IN
IG IO.	NO.	CODE	STOCK NUMBER	PART NUMBER	FSCM	USABLE ON CODE	U/M	U
						GROUP 0106 CONTINUED		
9	1	MFOZZ		8754554	19207	TUBE ASSEMBLY DISTRIBUTOR TO CARBURETOR FABRICATE FROM,1 INVERTED NUT 4730002889390 AND 33-57 INCHES OF STEEL TUBE 4710002898165	EA	
9	2	PAOZZ	5340-30-513-7807	87 54 59 5	19207	CLIP TUBE VENT LINE RETAINING	EA	2
9	3	PAOZZ	5340-00-613-7808	87 54596	19207	CLIP TUBE VENT LINE REFAINING	EA	
9	4	MFOZZ		8754551	19207	TUBE ASSEMBLY VACUUM PUMP TO MANIFOLD FABRICATE FROM (2) NUTS 4730-00-014-2432 AND 23-22 IN OF TJBING 4710-00-277-5525 178,243,910,911	EA	
9	5	PAOZZ	4730-00-014-2432	SM1804	03477	.INVERTED NUT TUBE COUPLING USED TO FABRICATE TUBE 8754551 178,243,910,911	EA	
9	6	PAOZZ	4730-00-540-2612	73017B	64104	CONNECTOR STRAIGHT VENT LINE TO MANIFOLD 1 VENT LINE TO VACUUM PUMP 1	EA	
9	7	PACZZ	5340-00-177-7803	8754593	19207	CLAMP, LOOP TUBE VACUUM PUMP LINE	EA	
9	7	PAOZZ	5340-00-307-6195	8754593-1	19207	CLAMP, LOOP DISTRIBUTOR TO CARBJRETOR LINE	EA	
9		PAOZZ	4730-00-832-6057	8754590	19207	CONNECTOR DISTRIBUTOR VENT LINE TO MANIFOLDB30,B31,B32	EA	
9	9	MFOZZ		11660444	19207	TUBE ASSEMBLY METAL DISTRIBUTOR TO INTAKE MANIFOLD, FABRICATE FROM 1 INVERTED NUT 4730002889390 AND 21.00 INCHE STEEL TUBING 4710002898165	EA	
9	10	MFGZZ		7046621	19207	TUBE ASSEMBLY DISTRIBUTUR TO INTAKE MANIFOLD, FABRICATE FROM (2) NUTS 4730-00-014-2432, AND 17 IN STEEL TUBE 4710-00-277- 5525	EA	
9	11	PAOZZ	4730-00-832-6057	8754590	19207	CONNECTOR DISTRIBUTOR VENT LINE TO TEE	EA	
9	12	PAOZZ	5340-00-760-7488	8754594	19207	CLIP ENGINE TUBE RETAINING178,243,910,911	EA	
9	12	PAUZZ	5340-00-214-8225	8754594-1	19207	SPRING, TENSION ENGINE TUBE RETAINING	EA	
9	13	PAOZZ	4710-00-168-2076	8754589	19207	TUBE, METALLIC DISTRIBUTOR VENT LINES	EA	
9	14	PAOZZ	4730-30-014-2431	5262187	19207	INVERTED NUT TUBE COUPLING DISTRIBUTOR VENT LINES	EA	
9	15	PAOZZ		7536166	19207	CLAMP DISTRIBUT OR EXHAUST HOSE 2 DISTRIBUTOR INTAKE HOSE 2.	EA	
9	16	PAUZZ	4720-30-150-6088	8754585	19207	HOSE RUBBER DISTRIBUTOR VENT 4.70 IN. LG	EA	
9	20020	PAOZZ	4730-00-277-8269	SCORE ACCOMMENSAGE	79470	ELBOW PIPE DISTRIBUTOR VENT LIVES	EA	
9	18	PAOZZ	4720-00-143-9368	8754586	19207	HOSE RUBBER DISTRIBUTOR VENT 7.74 IN. LG	EA	
					1000		1	
				189				
							1	
					190			1
			200					
			, 3	AND DES	13			
				3445				
			S SF					
						19		

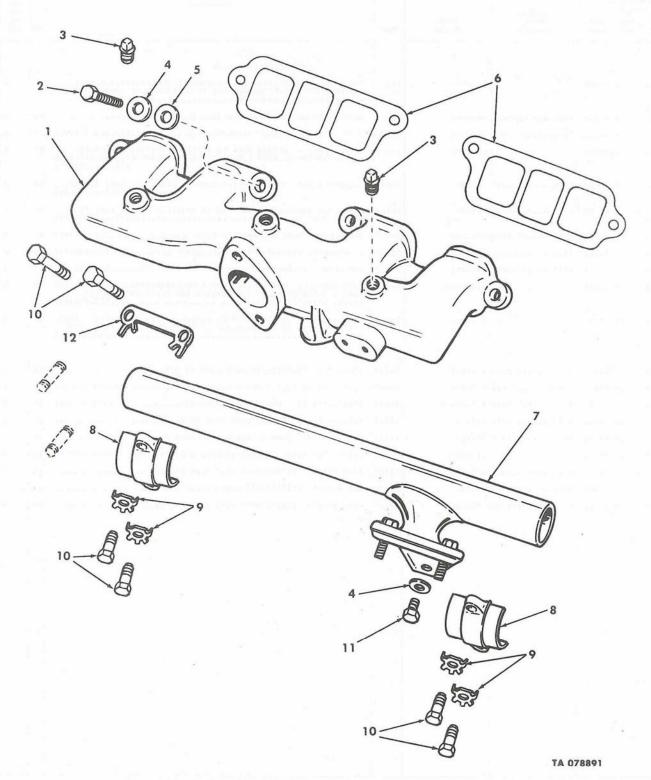


Figure 10. Intake Manifold, Exhaust Manifold and Related Parts.

(1)		SECTION (2)	(3)	(4)	(5)	(6) DESCRIPTION	(7)	(8 QT
a) IG O.	(b) ITEM NO.	SMR CODE	FEDERAL STOCK NUMBER	PART NUMBER	FSCM	USABLE ON CODE.	U/M	IN
						GROUP 0108 INTAKE MANIFOLD, EXHAUST MANIFOLD AND RELATED PARTS		
0	1	PAOZZ	2805-00-678-1390	8754622	19207	MANIFOLD, INTAKE	EA	
0	2	PAOZZ	5305-00-269-3213	MS 90725-62	96906	SCREW, CAP, HEXAGON HEAD 3/8-16UNC-2A X 1 1/4 IN. LONG INTAKE MANIFOLD TO CYLINDER HEAD	EA	
0	3	PAOZZ	4730-00-221-2137	MS20913-25	96906	PLUG, SQUARE HEAD, 1/4 NPT, INTAKE MANIFOLD	EA	
0	4	PAOZZ	5310-00-637-9541	MS35338-46	96906	WASHER,LOCK FOR 3/8 SCREW SIZE INTAKE MANIFOLD (4),EXHAUST MANIFOLD (1)	EA	
0	.5	PAOZZ	5310-00-167-0821	502204	21450	WASHER,FLAT 25/64 ID,5/8 OD, .064IN. THICK,(SPECIAL) INTAKE MANIFOLD TO CYLINDER BLOCK	EA	
0	6	PAOZZ	2805-00-678-1379	8754623	19207	GASKET, INTAKE MANIFOLD	EA	
0	7	PAOZZ	2805-00-678-1391	8754032	19207	MANIFOLD ASSEMBLY, EXHAUST	EA	
0	8	PAOZZ	2805-00-121-6183	8754029	19207	CLAMP, EXHAUST MANIFOLD	EA	
0	9	PAOZZ	5310-00-655-9532	8754028	19207	WASHER, TAB LOCK EXHAUST MANIFOLD	EA	
0	10	PAOZZ	5305-00-021-3740	MS35307-364	96906	SCREW,CAP,HEXAGON,HEAD,CORROSION RESISTING STEEL,PASSIVATED, 3/8-16 UNC-2A X 1 1/2 IN. LG,EXHAUST MANIFOLD (4) INTAKE MANIFOLD (2)	EA	
.0	11	PAOZZ	5305-00-269-3208	MS90725-57	96906	SCREW, CAP, HEXAGON HEAD 3/8-16 UNC-2A X 5/8 IN. LG, EXHAUST MANIFOLD.	EA	
0	12	PAOZZ	2805-00-832-6055	8754624	19207	PLATE, LOCKING INTAKE MANIFOLD	EA	
			A LEGICAL CO.					
				A THE				
		mai	3 *					
			100			regions flower stronger		
				7				
						21		

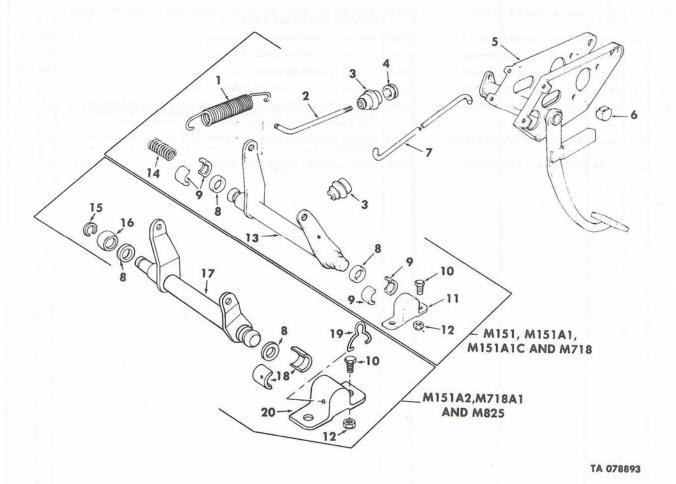


Figure 11. Clutch Linkage and Related Parts.

(1)		ECTION (2)	(3)	(4)	(5)	(6) TH9-2320-218-20P	(7)	1
ustr.	(b)		FEDERAL			DESCRIPTION		C
IG IO.	ITEM NO.	SMR CODE	STOCK NUMBER	PART NUMBER	FSCM	USABLE ON CODE	U/M	
-						USABLE ON COOL		
						GROUP 0202 CLUTCH RELEASE MECHANISM		
11	1	PAOZZ	5360-00-578-1360	8754073	19207	SPRING HELICAL EXTENSION CLUTCH RETURN	EA	
11	2	PAOZZ	2520-00-578-3001	8754069	19207	ROD CLUTCH RELEASE	EA	
11	3	PAOZZ	2520-00-578-1352	8754071	19207	SEAL BELLOW RUBBER CLUTCH RELEASE ROD	EA	
11	4	PAOZZ	2520-00-332-6046	8754067	19207	RETAINER CLUTCH ROD SEAL	EA	
11	5	XBOZZ		10885514	19207	PEDAL AND BRACKET BRAKE AND CLUTCH178,243,910,911	EA	
11	5	XBOZZ		11644904	19207	PEDAL AND BRACKET BRAKE AND CLUTCHB30,B31,B32	EA	
11		PAOZZ	5340-00-578-1431	8754527	19207	BUMPER RUBBER 'CLUTCH PEDAL	EA	
11		PAOZZ	2520-00-907-0660		19207	ROD CROSS SHAFT CLUTCH	EA	
11		PAOZZ	5310-00-177-1286		19207	WASHER RUBBER CLUTCH EQUALIZER SHAFT	EA	
11		PAOZZ	2520-00-228-0873 5306-30-225-8497		96906	SOCKET, BALL CLUTCH SHAFT	EA	
.		PAULL	3300 00 115 0477	11370125 32	70700	X 3/4 IN-LG		
11	11	XBOZZ		8754076	19207	BRACKET CLUTCH EDUALIZER SHAFT178,243,910,911	EA	
11	12	PAGZZ	5310-30-984-3806	MS51922-9	96906	NUT, SELF-LOCKING, CLUTCH EQUALIZER SHAFT BRACKET, 5/16- 18UNC	EA	
11	13	PAOZZ	2520-00-177-8237	10 9219 08	19207	SHAFT, STRAIGHT CLUTCH EQUALIZER178,243,910,911	EA	
11	14	PAOZZ	5360-00-578-1359	8754060	19207	SPRING HELICAL EXTENSION CLUTCH	EA	
11	15	PAOZZ	5365-00-493-8125	MS16626-1062	96906	RING, RETAINING CLUTCH EQUALIZER SHAFT BEARINGB30,B31	EA	
11	16	PAOZZ	5365-00-176-0452	11639718	19207	BEARING SLEEVE UALIZER SHAFT	EΑ	
11	17	XBOZZ		11639719	19207	SHAFT CLUTCH EQUALIZER830,831,832	EA	
11	18	PACZZ	2520-00-176-8937	11639714	19207	SOCKET BALL CLUTCH EQUALIZER SHAFT830,831,832	EA	
11	19	PAOZZ	5340-00-176-0935	11639715	19207	CLIP RETAINING CLUTCH EQUALIZER SHAFT ASSEMBLY	ΕA	
11	20	XBOZZ		11639717	19207	BRACKET CLUTCH EQUALIZER SHAFT	EA	
			1					
						10.00		
	100							
		P.	7			- 3 - 12 - 12 - 2		
					- 1			
			350	l'é tant soid a	1334	dilamen marakatik "Skryaji"li.		
1								
						23		

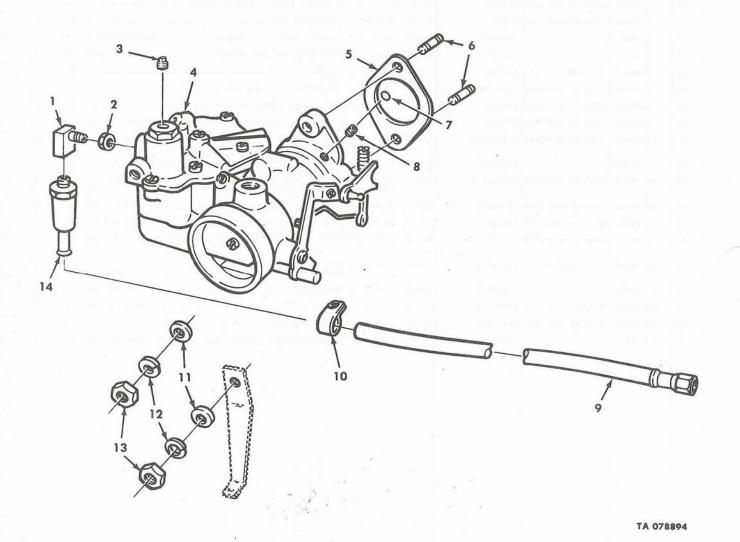
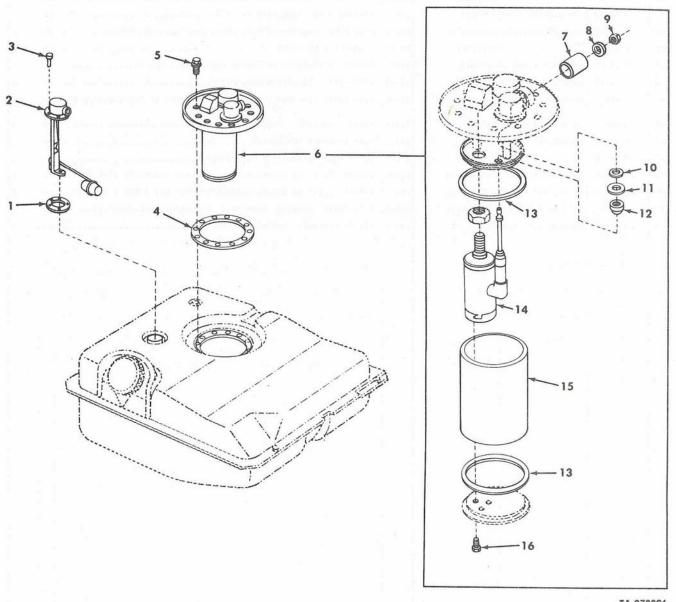


Figure 12. Carburetor Assembly, and In-Line Fuel Filter

(1)		(2)	(3)	(4)	(5)	(6)	(7)	3)
USTR.	ATION (b)		FEDERAL			DESCRIPTION		Q1
IG	ITEM	SMR	STOCK	PART				1
0.	NO.	CODE	NUMBER	NUMBER	FSCM	USABLE ON CODE	U/M	UI
						GROUP 0301 CARBURETOR		
12	1	KFOZZ		11668003	19207	ELBOW PIPE 90 DEG CARBURETOR FUEL INLET	EA	
12		PAOZZ	4730-00-832-5670		19207	LOCKNUT PIPE FUEL LINE INLET	EA	
12		PAOZZ	4730-00-221-2136		96906	PLUG, PIPE CARBURETOR FUEL VAPOR VENT AND AIR CLEANER	EA	
12	4	KFOFF		11681709	19207	CARBURETOR ASSEMBLY	EA	
12	. 5	PAOZZ	5330-00-578-3236	8754663	19207	GASKET CARBURETOR TO INTAKE MAINFOLD	EA	
12	6	PAUZZ	5307-00-017-8453	178453	21450	STUD PLAIN TO ATTACH CARBURETOR	EA	
12	7	PAOZZ	5340-01-024-7183	MS9379-2	96906	PLUG EXPANSION CARBURETOR FOR FIELD SERVICE DNLY830,831	EA	
12	8	PAOZZ	5305-01-036-9690	C46-71	79960	SCREW, ADJUSTING CARBURETOR	EA	
12	9	PAOZZ	4720-30-244-0895	11668004	19207	HOSE ASSEMBLY FUEL LINE	EA	
12	10	KFOZZ		11662913	19207	CLAMP HOSE CARBURETOR FUEL INLET	ĒΑ	
12	11	PAOZZ	5310-00-080-5004	MS 27 18 3-14	96906	WASHER, FLAT TO ATTACH CARBURETOR, FOR 3/8 SCREW SIZE	EA	
2	12	PAOZZ	5310-00-637-9541	MS 35338-46	96906	WASHER, LOCK TO ATTACH CARBURETOR, FOR 3/8 SCREW SIZE	ĒΑ	
12	13	PAOZZ	5310-00-975-2075	MS35691-21	96906	NUT, PLAIN, HEXAGON TO ATTACH CARBURETOR, 3/6-24UNF-28	EA	
12	14	PAOZZ	2910-30-176-8928	11640944	19207	FILTER ASSEMBLY CARBURETOR FUEL	EA	
							18	
1								
	i		100					
-								
					.			
			100					
			3.5					
			, To.,					
					1			
			11/2					
					- 1			
	DE H. D.							
			Anna Canada					
			100 101 000		1111/3			
			1		1 1		1	1



TA 078896

Figure 13. Fuel Pump (M151, M151A1, M151A1C and M718) and Fuel Level Sending Unit (All Models).

(1)		(2)		(4)	(6)	TM9-2320-218-20P	1 (2)	
	ATION	(2)	(3)	(4)	(5)	*	(7)	(
a)	(b)		FEDERAL			DESCRIPTION		Q 11
IG	ITEM	SMR	STOCK	PART				
0.	NO.	CODE	NUMBER	NUMBER	FSCM	USABLE ON CODE	U/M	U
						GROUP 0302 FUEL PUMP AND FUEL LEVEL SENDING		
						UNIT		
3	T	PAOZZ	5330-00-159-3263	7375146	19207	GASKET FUEL LEVEL TRANSMITTER	EA	
3	2	PAOZZ	6680-00-576-9242	8376496	19207	TRANSMITTER FUEL LEVEL	EA	
3	3	PAOZZ	5305-00-042-4505	424505	21450	SCREW AND WASHER FUEL LEVEL TRANSMITTER	EA	
3	4	PAOZZ	5330-00-578-1855	7331166	19207	GASKET FUEL PUMP MOUNTING	EA	-
		PAOZZ						
3	2	PAUZZ	5306-30-342-5848	42 3848	24617	BOLT, ASSEMBLED FUEL PUMP AND FILTER ATTACHING 178,243,910 911	EA	
3	6	PAOFZ	2910-00-921-5616	7017601	19207	PUMP ASSEMBLY FUEL	EA	
.3	7	PAOZZ	6620-00-906-0159	7982399	19207	SHELL, PART OF KIT 5703309178,243,910,911	EA	
3	8	KF OZ Z		11601291	19207	.CUP ELECTRICAL FUEL PUMP PART OF KIT P/N 5703309178	EA	
3	9	KFOZZ	K., John	11601150	19207	243,910,911  .NUT HEXAGON ELECTRICAL FUEL PUMP PART OF KIT P/N 5703309. 178,243,910,911	EA	
.3	10	KFOZZ		10950782	19207	.WASHER ELECTRICAL FUEL PUMP PART OF KIT P/N 5703309	EA	
3	11	KFOZZ	1.	11601292	19207	243,910  -SLEEVF ELECTRICAL FUEL PUMP PART OF KIT P/N 5703309	EA	
3	12	KFOZZ	104	10950783	19207	178,243,910,911  GROMMET ELECTRICAL FUEL PUMP PART OF KIT P/N 5703309	EA	
						178,243,910,911		
3		PAOZZ	5330-33-578-7281	7045096	19207	-GASKET FILTER ELECTRICAL FUEL PUMP	EA	
3	14	KFOZZ		10950785	19207	PUMP MOTOR ELECTRICAL FUEL PUMP PART OF KIT P/N 5703309 178,243,910,911	EΔ	
3	15	PAOZZ	2910-00-678-7283	7045098	19207	FILTER, FUEL	EA	
.3	16	PAOZZ	5305-00-019-1245	191245	21450	SCREW ASSEMBLED ELECTRICAL FUEL PUMP178,243,910,911	EA	
3		KFOZZ		10950984	19207	WRENCH ELECTRICAL PUMP PART OF KIT P/N 5703309	EΑ	
- 1	- 1							
							1 3	-
	9.5		. 1 *					
			-	*		B 0 9		
					A 63.			
							-	
	1				1 1	27		

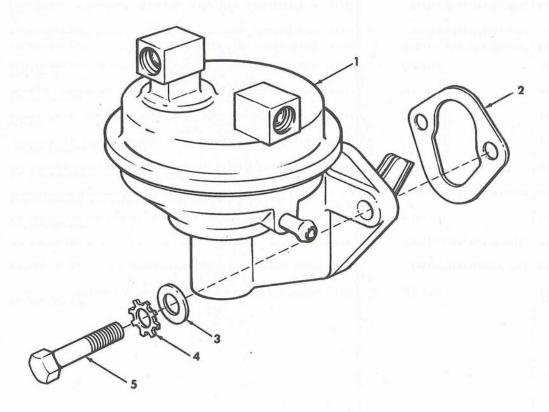


Figure 14. Fuel Pump (M151A2, M825 and M718A1).

(1)		(2)	(3)	(4)	(5)	TM9-2320-218-20P	(7)	(
a) IG IO.	(b) ITEM NO.	SMR CODE	FEDERAL STOCK NUMBER	PART NUMBER	FSCM	DESCRIPTION  USABLE ON CODE	U/M	U
						53.525 61 6000		
						GROUP 0302 CONTINUED		
14		PAOZZ	2910-33-176-8869	180000000000000000000000000000000000000	19207	PUMP FUEL CAM ACTUATED	EA	
14		PAOZZ	5330-30-700-6868	and the second second	19207	GASKET FUEL PUMP MOUNTING	EA	
14	٥	PAOZZ	5310-00-081-4219	MS27183-12	96906	WASHER, FLAT 5/16 NOM SIZE TO ATTACH FUEL PUMPB30,B31 B32	EA	
14	4	PACZZ	5310-00-167-0721	MS 35333-41	96906	WASHFR, LOCK: TO ATTACH FUEL PUMP MS35333-41 (96906) M151AZ M825 M718A1830,B31,B32	EA	
14	5	PAOZZ	5306-03-225-8502	MS 90725-38	96906	SCRFW, CAP, HEXAGON CARB-S, CD-PLTD.5/16-18 UNC-2AX11/2IN.LG.TD	ΕA	
13		PAOFZ	2910-30-921-5618	5703309	19207	KIT, REPAIR, FUEL FUEL ELECTRICAL IN-TANK 178, 243, 910, 911	E A E A	
13 13 13 13 13 13 13	7 8 9 10 11 12 13 14					WRENCH SHELL CUP NUT WASHER SLEEVE GROMMET GASK ET PUMP MOTOR	EA EA EA EA EA EA EA EA EA EA EA EA EA E	
			PROPERTY I	uma sart				
			a1					
				F 1 3 1				
				1. 1. 1. 1. 1. 1. 1.				
				A. The			2	
					100			
					-			
				- 10 A. 6				
				Control and		Control of the second		
						area repaired for any scores.		
				11.75				
				75.4				
				11.1				
				1 1 2 2 3				
						29		
						43		

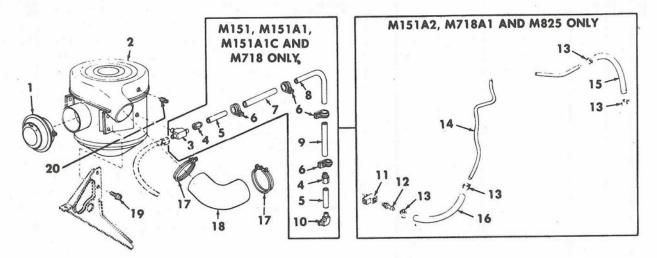


Figure 15. Air Cleaner and Ventilation Lines.

(1 LUSTE		SECTION (2)	(3)	(4)	(5)	TM9-2320-218-20P	(7)	T
(a) FIG	(b) ITEM	SMR	FEDERAL STOCK	PART		DESCRIPTION		11
10.	NO.	CODE	NUMBER	NUMBER	FSCM	USABLE ON CODE	U/M	4 U
						GROUP 0304 AIR CLEANER		
5	1	PAOZZ	2940-30-150-7516	11598930	19207	CAP ASSEMBLY AIR CLEANER	EA	
5	2	XBOZZ	2940-30-578-4253	7044861	19207	CLEANER ASSEMBLY CARBURETOR AIX	EA	
.5	3	PAOZZ	4730-00-263-2752	600%3	79470	TFE & IR CLEANER TO DIL PRESSURE SWITCH AND FUEL TANK VENT LINE	EA	
5	4	PAOZZ	4730-00-288-9390	142431	24017	INVERTED NUT TUBE AIR LLEANER TO DIL PRESSURE SWITCH VENT LINE	EA	
5	5	PAUZZ	4710-00-168-2076	8754589	19207	TUBF CCPPER OIL PRESSURE SWITCH VENT LINE 1.500 IN. LG 178,243,910,911	EA	-
5	6	PAOZZ	4730-00-289-5483	7536186	19207		EA	
5	7	MOOZZ		8754588	19207		EA.	
5	8	PAOZZ	+710-00-405-1942	8754549	19207	TUBE STEEL OIL PRESSURE SWITCH VENT	EA	
5	9	PAOZZ	4720-00-589-5089		19207	HOSE RUBBER OIL PRESSURE SWITCH	EA	
5	10	PAOZZ	4730-00-202-9039	137420	24017	ELBOW OIL PRESSURE SWITCH	EA	-
5	11	PAOZZ	4730-30-263-2733		19207	TEF AIR CLEANER VENT LINE	EA	
5	300	PAOZZ	4730-00-007-4601		19207	ADAPTER AIR CLEANER TO VENT HOSE	EA	
5	13	PAOZZ	4730-00-908-3195	MS35842-10	96906	CLAMP, HOSF AIR CLEANER VENT LINE	EA	
5	14	MOOZZ		11660436	19207	TUBF VENT FUEL PUMP TO AIR CLEANER FABRICATE FROM 36 INCHES OF COPPER TUBE 4710002775526 830,831,832	EA	
5	15	моогг	N.	11660435-2	19207	HOSE FUEL PUMP TO AIR CLEANER, FABRICATE FROM 4.00 INCHE OF HOSE 4720004030875	EA	
5	16	MOOZZ		11660435-5	19237		EA	
5	17	PAOZZ	4730-00-909-8627	MS35842-13	96936	CLAMP, HOSE 1 13/16 MIN-2 3/4 MAX DIA CARBURETOR TO AIR CLEANER HOSE.	EA	
5	18	PAOZZ	4720-03-578-3772	8754604	19207		EA	
5		PADZZ	5306-00-042-4208		21450			
5	-	PAOZZ	4730-00-221-2136		96906	PLUG-PIPE AIR CLEANER	ĒΑ	
		1,4022		7.520715 13	70700	FLOOP ITE MIN CLEANER	ĒΑ	
					1			
	1							
Ì	i en	dia ai						
1					In the sale	out this second cute in west		
ı							l	
		-						
						20		
						31		

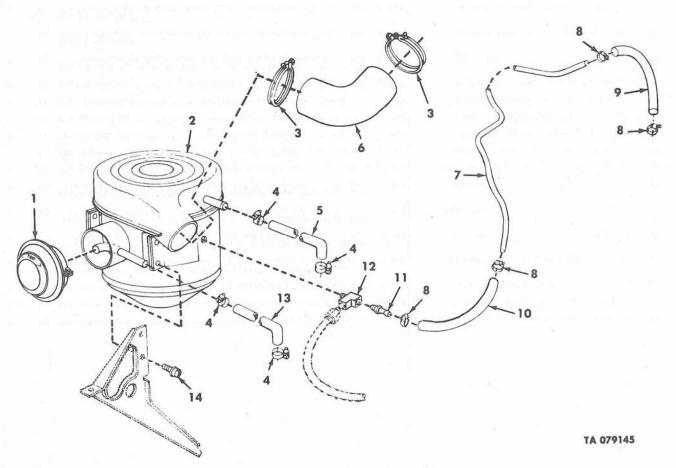


Figure 16. Air Cleaner and Ventilation Lines.

		SECTION				TM9-2320-218-20P		
(1	) RATION	(2)	(3)	(4)	(5)	(6)	(7)	
(a) FIG NO.	(b) ITEM	SMR	FEDERAL STOCK	PART		DESCRIPTION		C II
VO.	NO.	CODE	NUMBER	NUMBER	FSCM	USABLE ON CODE	U/M	1
16	,	PACZZ	2940-J0-150-7518	11500030	10207	GROUP 0304 CONTINUED		
10		PAOZZ	2940-30-150-7518		19207		EA	
16		PAUZZ	4730-00-909-8627	Construction Service	19207	CLEANER ASSEMBLY CARBURETOR AIR	EA	
16		PAUZZ	4730-00-909-8627		96906		EA	
16	5	PACZZ	4720-00-144-5447 4720-00-57d-0772	11681676	96906 19207 19207	CLAMP, HOSE CANISTER TO AIR CLEANER	EA EA	
16	7	MOGZZ		11660436	19207	TUBE, VENT FUEL PUMP TO AIR CLEANER, FABRICATED FROM, COPPER TUBE 36 IN L6 4710002775526	EA	
16	8	PAOZZ	4730-00-908-3195	MS35842-10	96906	CLAMP, HOSE AIR CLEANER VENT LINEB30,B31,B32	EA	
16	9	MDOZZ		11660435-2	19207	HOSS, RUBBER FUEL PUMP TO AIR CLEANER, FABRICATE FROM, HOSS RUBBER 4.00 IN LONG 4720004030875	EΑ	
6	10	NOUZZ		11060435-5	19207	HUSF-RUPBER AIR CLEANER TO FUEL PUMP VENT TUBE 6.50 IN.LG FABRICATE FROM 472000403875	EA	
6	11	PADZZ	4730-33-007-4601	11639769	19207	ADAPTOR, STRAIGHT AIR CLEANER TO VENT HOSE	EA	
6	12	PAOZZ	4730-00-263-2733	444146	24617	TEF, PIPE AIR CLEANER VENT LINE	EA	
.6	13	PAUZZ	4720-00-144-5455	11681686	19237	HOSE PPFFORMED CANISTER TO AIR CLEANER AIR SUPPLY830,831	EΑ	
6	14	PADZZ	5306-00-042-4208	424208	21450	SCFEW AND WASHER AIR CLEANER TO BRACKET ATTACHINGB30,B31	EA	
1								
i								
1								
1	1							
İ								
	1							
1								
			voictor.					
				7000				
				4.4		33		

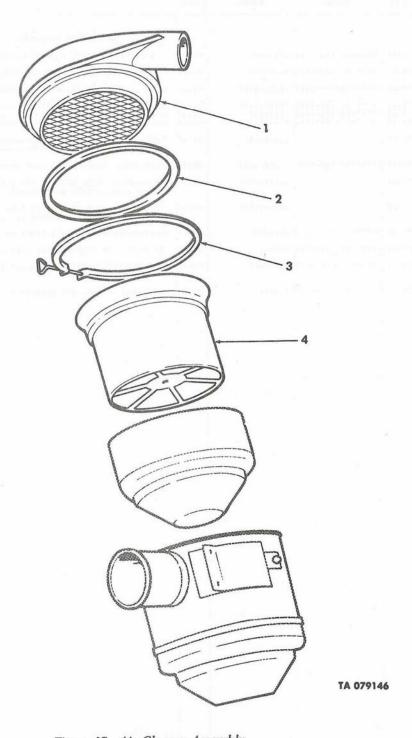


Figure 17. Air Cleaner Assembly.

(1)		(2)	(3)	(4)	(5)	(6)	(7)	(8
	ATION						100	
a)	(b)		FEDERAL			DESCRIPTION		0
G O.	NO.	SMR	STOCK NUMBER	PART	FSCM			1.3
0.	NO.	CODE	NUMBER	NUMBER	FSCM	USABLE ON CODE	U/M	U
						GROUP 0304 CONTINUED		
17	1	PADZZ	2940-00-150-7524	1393C1K07	78940	.AIR CLEANER UPPER HALF ASSEMBLY	EA	
17	2	PAOZZ	5330-00-151-3843	615A32	78940	GASKET AIR CLEANER	EA	
17		PAOZZ	2940-00-150-7541		78940		1	
		I I SHECKEL	CONTROL AND CONTROL OF THE CONTROL OF T		Comment of the commen		EA	
17	4	PAOZZ	2940-30-150-7539	139502	78940	FILTER ASSEMBLY AIR CLEANER	EA	
							1	
- 1								
-								
			1 =					
		1						
	- 8							
	1 3							
					100			
					1			
	1 3		THE STATE OF THE STATE OF					
- 1								
					- 1			
- 8								
			274					
	1							
- 9								
		h. T						
			7.0					
		1, 1	10 m					
					100			
								,
			70,000		A Part of the last			
					100			
		m At						
						and the second transfer and the first transfer.		
			100			performed they are the first for several		
					Million			
				E .	1 9			
			1			35		

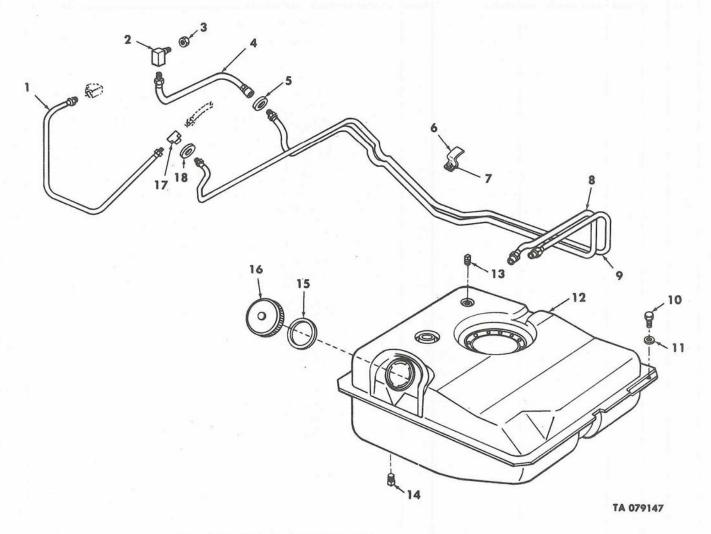


Figure 18. Fuel Tank (All Models) and Fuel Lines and Fittings (M151, M151A1, M151A1C and M718).

(1)		(2)	(3)	(4)	(5)	TM9-2320-218-20P	(7)	(8
(a)	ATION (b)		FEDERAL			DESCRIPTION		QT
IG NO.	NO.	SMR CODE	STOCK NUMBER	PART NUMBER	FSCM	USABLE ON CODE	U/M	1
						GROUP 0306 FUEL TANK, FUEL LINES AND FITTINGS		
						and the same that the same tha		
18	1	MFOZZ		7345065	19207	TUBE ASSEMBLY FRONT FUEL TANK VENT, FABRICATE FROM 34 INCHES TUBE STEEL 4710002898165, TUBE FLEXIBLE NON-METALIC 32 INCHES 5975003021201 AND 2 NUTS 4730002889390178,243,910,911	EA	
81	2	PAOZZ	4730-00-958-6079	10921892	19207	ELBOW CARBURETOR FUEL INLET HOSE178,243,910,911	EA	
18	3	PAOZZ	4730-00-832-5670	8764823	19207	LOCKNUT PIPE FUEL LINE INLET ELB3W	EA	
18	4	PAOZZ	2910-00-770-1643	7062167	19207	HOSE ASSEMBLY CARBURETOR FUEL INLET178,243,910,911	EA	
18	5	PAOZZ	5325-01-038-2318	7703461	19207	GROMMET RUBBER REAR FUEL SUPPLY LINE178,243,910,911	EA	
18	0	PAOZZ	5340-00-578-1403	7345120	19207	CLIP ASSEMBLY REAR FUEL LINE	EA	
18	7	PAOZZ	4320-00-775-1478	424673	21450	SCREW ASSEMBLY	EA	
18	8	MFOZZ		73 4511 6	19207	TUBE ASSEMBLY REAR FUEL SUPPLY, FABRICATE FROM TUBE STEEL 57	EA	
			1 4	1313110	1,201	INCHES 4710006405415, TUJE FLEXIBLE 55 IN 5975001771930, AND 2 NUTS 4730000137398	EA	
18	9	MFOZZ	674	73 4511 5	19207	TUBE ASSEMBLY REAR FUEL TANK VENT, FABRICATE FROM TUBE STEEL 46 IN 4710002898165, TUBE FLEXIBLE 44 IN 5975001771930, AND 2 NUTS 4730002889390	EA	
18	10	PADZZ	5306-30-225-9088	MS90726-33	96906	BOLT, MACHINE 5/16-24UNF-ZA X 7/8 IN-LG FUEL TANK MOUNTING	EA	
18	11	PAOZZ	5310-00-901-0279	MS 4590 4-74	96906	WASHER , LOCK FOR 5/16 SCREW SIZE FUEL TANK MOUNTING	EA	
18	12	PADZZ	2910-00-765-4349	7046622	19207	TANK ASSEMBLY FUEL ENGINE	EA	
18	13	PAOZZ	4730-00-221-2136	MS 2091 3-1 S	96906	PLUG, PIPE SQUARE HEAD 1/8 NPT FUEL TANK	EA	
18	14	PAOZZ	4730-00-044-4577		30379	PLUG PIPE FUEL TANK DRAIN	EA	
18	0000	PAUZZ	5330-00-930-2060		19207			
18		PAOZZ	2910-00-405-0216		19207	GASKET FUEL TANK CAP	EA	
18		PAOZZ	Carles and an action of the control			CAP FUFL TANK FILLER	EA	
			4730-50-542-3205		21450	TEE PIPE TO TUBE FUEL TANK VENT LINE	EA	
18	18	PAOZZ	5325-30-124-1396	7345121	19207	GROMMET RUBBER FUEL TANK VENT LINE	EA	
					1			
			100		184			
						i toran en iver Sanchuk in Liedu		
			100					
			+			37		

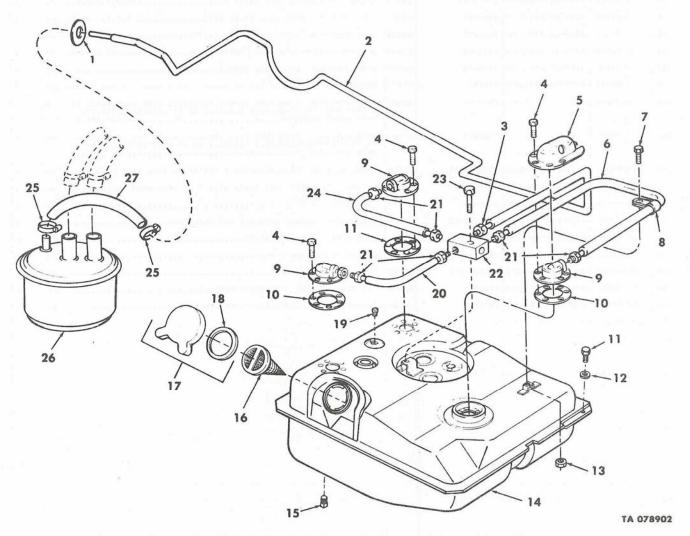


Figure 19. Fuel Tank, Fuel Vapor Canister, and Vapor Vent Lines

(1)		(2)	(3)	(4)	(5)	TM9-2320-218-20P	(7)	
USTR a)	ATION (b)		FEDERAL			DESCRIPTION		
iG O.	ITEM NO.	SMR CODE	STOCK NUMBER	PART NUMBER	FSCM		U/M	
-						USABLE ON CODE	-	H
						GROUP 0306 CONTINUED		
9	1	PAOZZ	5325-00-184-9846	MS35489-10	96906	GROMMET,RUBBER FUEL TANK VAPOR TUBE	ΕA	
9	2	MFOZZ	2	11681690	19207	TUBE ASSEMBLY VAPOR VENT MANIFOLD TO CANISTER FABRICATE FRUM 68 IN STEEL TUBE 4710002775526,55 IN TUBE FLEXIBLE 5975001771930 AND 1 NUT 4730000142427	EA	
9	. 3	PAUZZ	4730-00-014-2427	142427	21450	.NUT INVERTED VAPOR VENT TUBE ASSEMBLY	EA	
9	4	PAOZZ	5306-00-042-5827	425827	24617	SCREW AND WASHER FUEL TANK FLOAT VALVE ATTACHING830,831	EA	
9	5	XB OZ Z		11613719	19207	GUARD FLOAT VALVE FUEL TANK	EA	
9	6	MOOZZ	=	11681696	19207	TUBE ASSEMBLY VAPOR VENT REAR, FABRICATE FROM, TUBING COPPER 30.00 IN.LG 4710002775520, TUBE FLEXIBLE 26.50 IN.LG 5975010108919 AND 2 NUTS4730000142431	EΑ	
9	7	PAOZZ	5305-00-042-0475	420475	21450	SCREW FUEL TANK REAR VAPOR VENT TUBE CLAMP830,831,832	ΕA	ĺ
9	8	PAOZZ	5340-00-057-2891	MS21333-4	96906	CLAMP, LOOP FUEL TANK REAR VAPOR VENT TUBE	EA	
9	9	PAOZZ	4820-33-155-8276	11681698	19207	VALVE ASSEMBLY FUEL TANK FLOAT	EA	
9	10	PAOZZ	5330-00-185-9927	11681705	19207	GASKET FUEL TANK FLOAT VALVE830,831,832	EA	
9	11	PAOZZ	5306-00-225-9088	MS90726-33	96906	BOLT, MACHINE 5/16-24UNF-2A X 7/8 IN-LG FUEL TANK MOUNTING B30,B31,B32	ΕA	
9	12	PAOZZ	5310-00-901-0279	MS45904-74	96906	WASHER, LOCK FOR 5/16 SCREW SIZE FUEL TANK MOUNTING	EA	
9.	13	PAOZZ	5310-00-934-9758	MS 35649-202	96906	NUT, PLAIN HEXAGON NO.10-24, FUEL TANK REAR VAPOR VENT TUBE CLAMP	EΑ	
,	14	PAOZZ	2910-30-174-7676	11681699	19207	TANK ASSEMBLY FUEL	EA	
9	15	PAOZZ	4730-00-044-4577	444577	30379	PLUG PIPE FUEL TANK DRAIN	EA	
9	16	PAOZZ	4730-00-202-6063	8329781	19207	STRAINER ELEMENT FUEL TANK FILLER PIPE	EA	ı
9	17	PAOZZ	2910-20-162-1985	11681707	19207	CAP FUEL TANK WITH GASKET NON VENTED	EA	
,	18	PADZZ	5330-00-930-2060	8712325	19207	GASKET FUEL TANK CAP	EA	
9	.19	PAOZZ	4730-00-221-2136		96906	PLUG,PIPE SQUARE FUEL TANK	ĒA	
9		MOOZZ	- 11 -5	11681694	19207	TUBE ASSEMBLY VAPOR VENT, LEFT FOR WORD, FABRICATE FROM 13.00 IN COPPER TUBE 4710002775524,9.50 IN TUBING FLEX 5975010108919 AND 2 NUTS 4730000142431	EΑ	
9	21	PAOZZ	4730-00-014-2431	5262187	19207	-NUT INVERTED VAPOR VENT TJBE ASSEMBLY	EΑ	
9	22	PAOZZ	4730-00-180-6811	11681691	19207	MANIFOLD FUEL TANK VAPOR LINE	EA	
,	23	PAOZZ	5305-00-202-0772	420484	21450	SCREW AND WASHER MANIFOLD TO BRACKET ATTACHING	EA	ı
9	24	MOOZZ		11681695	19207	TUBE ASSEMBLY VAPOR VENT, RIGHT FORWARD, FABRICATED FROM TUBE COPPER 10.00 IN LG 4710002775524, TUBING FLEXIBLE 9.50 IN LG 5975010108919 AND 2NUTS 4730000142431830, B31, B32	EA	
9	25	PAOZZ	4730-00-908-3195	MS35842-10	96906	CLAMP CANISTER TO FUEL TANK VAPOR TUBE HOSEB30,B31,B32	EA	
9	26	PAOZZ	2910-00-157-0651		19207	CANISTER ASSEMBLY FUEL VAPOR STORAGE	EA	
9		PAOZZ	4720-00-005-5008		19207	HOSE RUBBER TYPE 1 5-16 IN. NOMINAL ID 11.50-11.75 IN. LG	EA	
						CANISTER TO FUEL TANKVAPOR TUBE		
			-		-			
+		- 2	ll liketo		1976			
	100					39		

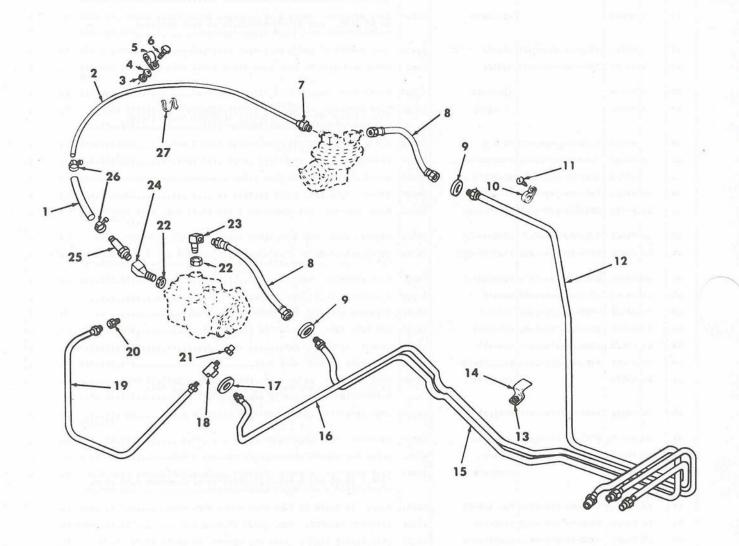


Figure 20. Fuel Lines and Fittings (M151A2, M825 and M718A1).

		SECTION				TM9-2320-218-20P		
(1		(2)	(3)	(4-	(5)	(6)	(7)	(
(a) FIG NO.	(b) ITEM NO.	SMR CODE	FEDERAL STOCK NUMBER	PART NUMBER	FSCM	DESCRIPTION	U/M	0
		0000	110110211			GROUP 0306 CONTINUED		
20	1	MOOZZ		11660435-5	19207	HOSE CARBURETOR FUEL INLET 6.50 IN LONG, FABRICATE FROM 4720004030875B30,B31,B32	EA	
0.0	2	MOOZZ		11660519	19207	TUBE ASSEMBLY FUEL PUMP, FABRICATE FROM 23 INCHES COPPER TUBE 4710002775526 AND 1 INVERTED NUT 4730000137398B30,B31,B32	EA	
20	3	PAOZZ	5310-00-761-6882	MS51967-2	96906	NUT, PLAIN, HEXAGON 1/4-20UNC FUEL PUMP TO CARBURETOR TUBE CLAMPB30,B31,B32	EA	
20	4	PAOZZ	5310-00-582-5965	MS35338-44	96906	WASHER,LOCK 1/4 IN SCREW SIZE FUEL PUMP TO CARBURETOR TUBE CLAMPB30,B31,B32	EA	
20	. 5	PAOZZ	5340-00-993-6207	MS21333-99	96906	CLAMP, LOOP FUEL PUMP TO CARBURETOR TUBEB30,B31,B32	EA	
20	6	PAOZZ	5305-00-068-0500	MS90725-3	96906	SCREW, CAP, HEXAGON HEAD 1/4-20UNC x 1/2 IN LG, FUEL PUMP TO CARBURETOR TUBE CLAMPB30,B31,B32	EA	
20	7	PAOZZ	4730-00-013-7398	137398	21450	INVERTED NUT, TUBE COUPLING, INVERTED FLARE FOR 5/16 OD TUBING	EA	
20	8	PAOZZ	4720-00-181-8111	7062167-1	19207	HOSE ASSEMBLY FUEL RETURN LINE	EA	
20	9	PAOZZ	5325-00-682-1473	7703461	19207	GROMMET, RUBBER REAR FUEL SUPPLY AND RETURN ,INE	EA	
20	10	PAOZZ	5340-00-779-5620	MS21333-6	96906	CLAMP LOOP, REAR FUEL SUPPLY TUBE RETAININGB30,B31,B32	EA	
20	11	PAOZZ	5305-00-017-8466		21450	SCREW,CLAMP RETAINING		
20	12	MFOZZ		11644924	19207	TUBE ASSEMBLY, FUEL INLET, FABRICATE FROM 63 IN TUBE FLEXIBLE 5975-00-177-1930 (2) INVERTED NUTS 4730-00-015-7398 AND 67 IN STEEL TUBE 4710-00-289-8165	EA	
20	13	PAOZZ	5305-00-042-4635	424635	21450	SCREW ASSEMBLY REAR FUEL LINE RETAINING	EA	
20	14	PAOZZ	5340-00-678-1403	7345120	19207	CLIP, SPRING TENSION REAR FUEL LINE	EA	
20	15	MFOZZ		7345116	19207	TUBE ASSEMBLY REAR FUEL RETURN, FABRICATE FROM 60 INCHES STEEL TUBE 4710006405415,55 INCHES TUBE, FLEXIBLE 5975001771930 AND (2) NUTS 4730000137398B30,B31,B32	EA	
20	16	MFOZZ		7345115	19207	TUBE ASSEMBLY REAR FUEL TANK VENT, FABRICATE FROM 46 INCHES STEEL TUBE 4710002898165,40 INCHES FLEXIBLE TUBE 5975001771930 AND (2) NUTS 4730000137398	EA	
20	17	PAOZZ	5325-00-124-1396	7345121	19207	GROMMET RUBBER FUEL TANK VENT LINE	EA	
20	18	PAOZZ	4730-00-542-3205	178681	21450	TEE PIPE TO TUBE FUEL TANK VENT LINE	EA	
20	19	MFOZZ		7345065	19207	TUBE FRONT FUEL TANK VENT FABRICATE FROM 34 INCHES STEEL TUBE 4710-00-289-8165 32 INCHES FLEXIBLE TUBE 5975-01-010-8919 AND (2) NUTS 4730000142431	EA	
20	20	PAOZZ	4730-00-277-8764	137404	21450	CONNECTOR FRONT FUEL TANK VENT TUBE TO AIR CLEANER.B30,B31,B32	EA	
20	21	PAOZZ	4730-00-491-6436	11639773	19207	CAP FUEL TANK VENT LINE TEE	EA	
20	22	PAOZZ	4730-00-832-5670		19207	LOCKNUT PIPE FUEL LINE INLET AND RETURN ELBOWB30,B31,B32	EA	
20	23	PAOZZ	4730-00-958-6079		19207	ELBOW CARBURETOR FUEL RETURN HOSE	EA	
20	24	PAOZZ	4730-00-006-4005		19207	ELBOW, PIPE 30 DEG IN-LINE FILTER TO CARBURETORB30,B31,B32		
20	25	PAOZZ	2910-00-176-8928		19207	FILTER ASSEMBLY, IN-LINE FUEL		
					96906	CLAMP, HOSE, CARBURETOR FUEL INLET	1	
20	26	PAOZZ	4730-00-908-3195 5340-00-333-6078		19207	CLIP, SPRING TENSION VENT TUBE RETAINING		
.0	27	PAOZZ	3340-00-333-6076	8329624	19207	CLIF, SPRING IERSION VENT 1025 ABINING		
					, Land			
						41		

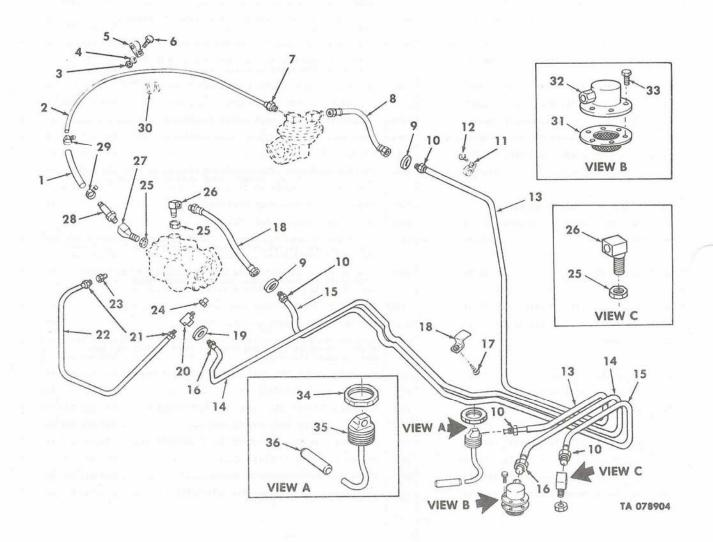


Figure 21. Fuel Lines and Fittings (M151A2, M825, and M718A1 (Emission Control).

(1)	) .	(2)	(3)	(4)	(5)	TM9-2320-218-20P	(7)	(8
(a) FIG	(b) ITEM	SMR	FEDERAL STOCK	PART		DESCRIPTION		Q1 IN
10.	NO.	CODE	NUMBER	NUMBER	FSCM	USABLE ON CODE	U/M	UN
						GROUP 0306 CONTINUED		
21	1	MOOZZ		11660435-5	19207	HOSE, RUBBER CARBURETOR FUEL INLET 6.50 IN LG, FABRICATE FROM 4720000808586	FT	
21	2	MOOZZ		11660519	19207	TUBE ASSEMBLY FUEL PUMP TO CARBURETOR, FABRICATE FROM, TUBING COPPER 28 IN. LG, 4710002775526, AND 1 INVERTED NUT 4730000137398	EA	
21	3	PAOZZ	5310-00-761-6882	MS51967-2	96906	NUT, PLAIN, HEXAGON 1/4-20UNC-2B FUEL PUMP TO CARBURETOR TUBE CLAMP	EA	
21	4	PAOZZ	5310-00-582-5965	MS 35 33 8-25	96906	WASHER, LOCK FOR 1/4 SCREW SIZE FUEL PUMP TO CARBURETOR TUBE CLAMP	EA	
21	5	PAOZZ	5340-33-993-6207	MS21333-99	96906	CLAMP, LOOP 5/16 NOM DIA FUEL PUMP TO CARBURETOR TUBE RETAINING	EA	
21	6	PAOZZ	5303-00-068-0500	MS90725-3	96906	SCREW, CAP, HEXAGON HEAD 1/4-20UNC-2A X 1/2 IN LG TO ATTACH FUEL PUMP TO CARBURETOR TUBE CLAMP		
21	. 7	PAOZZ	4730-00-013-7398	137398	24617	INVERTED NUT 5-16,USED TO FABRICATE TUBE ASSEMBLY,FUEL PUMP TO CARBURETOR, 11660519	ΕA	
21	8	PAOZZ	4720-00-181-8111	7062167-1	19207	HOSE ASSEMBLY FUEL RETURN LINE EVAPORATIVE SYSTEMB30,B31	EA	
21	9	PAOZZ	5325-01-038-2318	7703461	19207	GROMMET RUBBER REAR FUEL RETURN AND SUPPLY LINES830,831	EA	
21	10	PAUZZ	4730-30-014-2427	142427	21450	.NUT INVERTED TUBE COUPLING FUEL INLET	EA	
21	11	PAOZZ	5340-00-779-5620	MS21333-6	96906	CLAMP, LOOP 7/16 NOM DIA REAR FUEL SUPPLY TUBE RETAINING B30,831,832	EΑ	
21	12	PAOZZ	5305-00-022-8358	178466	24617	SCREW, ASSEMBLED REAR FUEL SUPPLY TUBE CLAMP RETAINING830	EA	
21	13	MOGZZ	i	11613717	19207	TUBE ASSEMBLY FUEL INLET FABRICATE FROM 63 INCHES TUBE COPPER 4710002775526,60 INCHES TUBE FLEXIBLE 5975001771930 AND 2 NUTS 4730000142427	EA	
21	14	MOOZZ		11613716	19207	TUBE ASSEMBLY FUEL VENT REAR, FABRICATE FROM, TUBING COPPER 58.00 IN LG 4710002775524, TUBING FLEXIBLE 55.00 IN LG 5975010108919 AND 2 NUTS 4730000142431	EA	
21	15	MOGZZ		11613715	19207	TUBE ASSEMBLY FUEL RETURN REAR FABRICATE FROM 55 INCHES COPPER TUBE 4710002775526,52 INCHES TUBE FLEXIBLE 5975001771930 AND 2 NUTS 4730000142427	EA	
21	16	PAOZZ	4730-30-314-2431	5262187	19207	.NUT INVERTED TUBE COUPLING FUEL VENT REAR	EΑ	
21	17	PAOZZ	5305-00-042-3437	423437	21450	SCREW FUEL TANK TUBE CLIPS830,831,832	EΑ	
21	18	PAOZZ	5340-00-204-9916	11681689	19207	CLIP ASSEMBLY FUEL TANK TUBES	EA	
21	19	PADZZ	5325-00-124-1396	7345121	19207	GROMMET, RUBBER FUEL TANK VENT LINE	EA	
21	20	PAOZZ	4730-00-542-3205	178681	21450	TEE PIPE TO TUBE, FUEL TANK VEND	ĒΑ	
21	21	PAOZZ	4730-00-288-9390	137396	24617		EA	
21	22	MFOZZ	+24	7345065	19207	TUBE ASSEMBLY FRONT FUEL VENT, FABRICATE FROM, TUBING STEEL 47,10002898,65 34.00 IN LG, TUBING FLEXIBLE 32.00 IN LG 5975010108919 2 NUTS 4730002889390	EA	
21	23	PAOZZ	4730-00-277-8764	137404	2140	ADAPTER, FRONT FUEL TANK VENT TUBE TO AIR CLENERB30,B31,B32	EA	
21	24	PAOZZ	4730-00-491-6436	11639773	19207	CAP, PIPE FUEL TANK VENT LINE TEEB30,831,832	EA	
21	25	PAOZ Z	4730-00-632-5670	8764823	19207	LOCKNUT, PIPE CARBUETOR FUEL INLET ELBOW 1, CARBURETOR FUEL RETURN ELBOW 1, FUEL TANK RETURN ELBOW 1	EΑ	
21	26	PAOZZ	4730-00-958-6079	10921892	19207	ELBOW CARBURETOR FUEL RETURN HISE 1, FUEL TANK RETURN TUBE 1. 830,831,832	EA	
21	27	PAOZZ	4730-00-006-4005	11641104	19207	ELBOW, PIPE 30DEG IN LINE FUEL FILTER TO CARBURETORB30,B31	EA	
21	2 8	PAOZZ	2910-33-176-8928	11640944	19207	FILTER ASSEMBLY CARBURETOR FUEL	EΑ	
						43		

(1)		(2)	(3)	(4)	(5)	TM9-2320-218-20P	(7)	(8)
LUSTR/	-		- CONTRACTOR			DESCRIPTION		QTY
(a) FIG NO.	(b) ITEM NO.	SMR CODE	FEDERAL STOCK NUMBER	PART NUMBER	FSCM	USABLE ON CODE	и/м	INC
21	29	PAOZZ	4730-00-908-3195	MS35842-10	96906	CLAMP, HOSE 7/16 MIN-25/32 MAX DIA CARBURETOR FUEL INLET 830,831,832	ΕA	
21	30	PAOZZ	5340-00-333-6078	8329624	19207	CLIP+SPRING TENSION FUEL AND VENT TUBE RETAINING830+831	EA	
21	31	PAOZZ	2910-30-295-9993	11639594	19207	SCREEN AND GASKET FUEL TANK VENT	EA	
21	32	PAOZZ	2910-01-034-5106	7045099	19207	BREATHER FUEL TANK	EA	
21	33	PAOZZ	5305-00-042-0463	420463	24617	SCREW, ASSEMBLED FUEL TANK BREATHER	EA	
21	34	PAOZZ	4730-00-832-5670	8764823	19207	LOCKNUT SEAL INLET TUBE FITTING FUEL TANK	EA	
21.	35	XBOZZ		11681688	19207	FITTING ASSEMBLY INLET FUEL TANK	EA	
					1			
					3 20			
			3. 5 . 75 2 1					
				2				
				37 1 1 1 1 1	P. 12-18			
				-1	GALL-			
				O				
				No. 100 pt				
					-			
				M. S				
			1					
		1.0	4			and the second second		
		1	5.4 X 404 4 4.4	1	1			
						5 ess.		
						44		

(3

THIS PAGE INTENTIONALLY LEFT BLANK

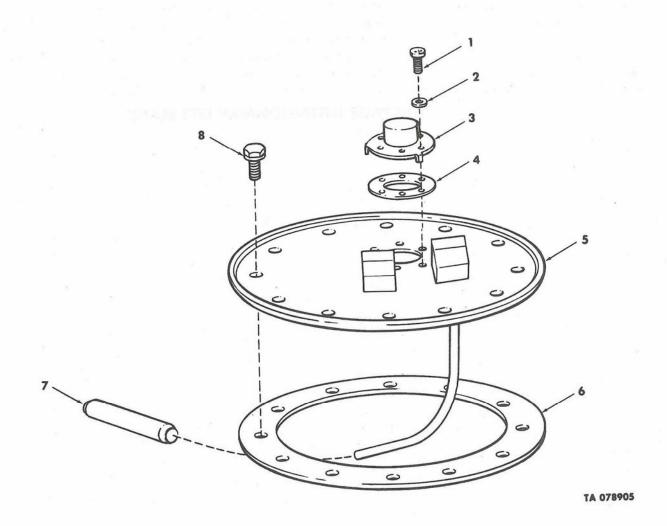


Figure 22. Fuel In-Tank Filter and Related Parts (M151A2, M825 and M718A1).

(1		SECTION (2)	(3)	(4)	(5)	TM9-2320-218-20P	(7)	(8
a) IG IO.	(b) ITEM NO.	SMR CODE	FEDERAL STOCK NUMBER	PART NUMBER	FSCM	DESCRIPTION  USABLE ON CODE	U/M	QT IN III
				2300				
22	1	PAOZZ	5305-20-984-6191	MS35206-243	96906	GROUP 0306 CONTINUED  SCREW, MACHINE NO.6-32UNC-2A X 3/8 IN.LG FUEL TANK AIR VENT.	EA	
22		PAOZZ	5310-00-735-1043		19207	WASHER, FLAT FUEL TANK AIR VENT	EA	
22	3	PAOZZ	2910-01-034-5106	7045099	19207	VENT ASSEMBLY FUEL TANK COVER	EA	
22	4	PAOZZ	5330-00-005-6073	7045097	19207	GASKET,AIR VENT FUEL TANK	EA	
22		XBOZZ		11644907	19207	COVER ASSEMBLY FUEL TANK	EA	
22	7	PAOZZ	5330-30-578-1855 6230-00-165-4017		19207	GASKET FUEL TANK COVER	EA	
22		PAOZZ	5306-00-042-5848		19207	FILTER, FUEL INLET IN-TANK	EA	
		, ,,,,,,,,,,,,,,,,,,,,,,,,,,,,,,,,,,,,,	7	125010	24011	DOLL ASSEMBLED LACE   MAN PRACTICE ALL MONTH ASSESSMENT BOOK	EA	
			136 116					
			7.6					
			375 e i					
			72 3					
					177			
							1	
			5 to 11 to					
		7.0						
-	1							
						A Property of the Colon of the		
			11 7 10 10			47		

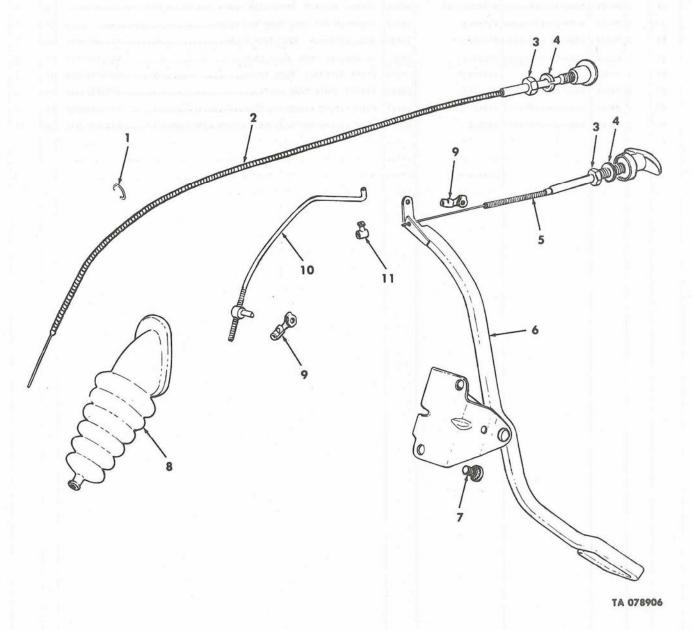


Figure 23. Accelerator, Throttle and Choke Controls.

(1) USTR		SECTION (2)	(3)	(4)	(5)	(6) TM9-2320-218-20P	(7)	(8
a) IG IO.	(b) ITEM NO.	SMR CODE	FEDERAL STOCK NUMBER	PART NUMBER	FSCM	DESCRIPTION  USABLE ON CODE	и/м	QT IN IN UN
23	1	PAOZZ	5975-00-984-5582	MS 3367-1-0	96906	GROUP 0312 ACCELERATOR, THROTTLE AND CHOKE STRAP, TIEDOWN CHOKE CONTROL	E A	
23	2	Total Control	2590-00-930-4360		19207	CHOKE ASSEMBLY CARBURETOR	EA	
23	3		5310-00-975-2075		96906	NUT, PLAIN, HEXAGON 3-8 24UNF-28 CHOKE CONTROL MOUNTING 1 THROTTLE CONTROL MOUNTING 1	EA	
23	4	PAOZZ	5310-00-637-9541	MS 35338-46	96906	WASHER, LOCK FOR 3-8 SCREW SIZE CHJKE CONTROL MOUNTING 1 THROTTLE MOUNTING 1	EA	
23	5	PAOZZ	2590-00-578-3089	8754130	19207	THROTTLE ASSEMBLY CARBJRETOR	EA	
23	6	XBOZZ		11644850	19207	PEDAL AND BRACKET ACCELERATOR	EA	
23	7	XO OZ Z		42 5639	24617	SCREW AND WASHER ACCELERATOR BRACKET MOUNTING	EA	
23	8	PAOZZ	2540-00-578-1353	8754175	19207	BELLOWS, RUBBER ACCELERATOR PEDAL RJD	EA	
3	9	PAUZZ	2910-33-214-2707	8359992	19207	CLIP THROTTLE CONTROL ROD	EA	
23	10	XB OZ Z		11613665	19207	ROD ASSEMBLY ACCELERATOR	EA	
23	11	PAOZZ	2540-30-737-1194	7371194	19207	STOP ASSEMBLY THROTTLE	EΑ	
Ì								
					5			
			100					
							l i	
		w 3						
					10:19			
			-					
	- 1					49		
	- 1					17		

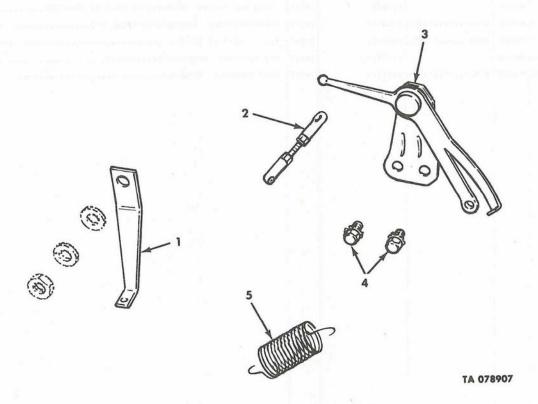


Figure 24. Bellcrank Assembly and Related Parts.

(1)	)	(2)	(3)	(4)	(5)	(6) TM9-2320-218-20P	(7)	(
(a)	(b)	SMR	FEDERAL STOCK	PART		DESCRIPTION		Q II
10.	NO.	CODE	NUMBER	NUMBER	FSCM	USABLE ON CODE	U/M	
						GROUP 0312 CONTINUED		
24	1	PAOZZ	2540-33-455-5830	8754177	19207	BRACKET ACCELERATOR SPRING RETAINING	EA	
24	2	PAOZZ	2590-00-578-0769	8754707	19207	ROD ASSEMBLY ACCELERATOR BELLCRANK	EA	
24	2	XDOZZ		11 63 95 83	19207	ROD ASSEMBLY ACCELERATOR BELLCRANK OPTIONAL WITH 8754707 830,831,832	EA	
24	3	PAOZZ	2590-00-408-4674	8754153	19207	BELLCRANK ASSEMBLY ACCELERATOR	EA	
24		PAOZZ	5306-00-017-8785		21450	SCREW AND WASHER BELLCRANK ATTACHING	EA	
24	5	PACZZ	5360-00-578-3106	8754176	19207	SPRING HELICAL ACCELERATOR PEDAL EXTRACTING	EA	
			a final real male of					
			4 ( 81					
			a transfer the service of					
			171 (1)					
			. P 8.					
			1111					
	à.				1 3-			
		1						
	-		100					
					10			
		100						
			100					
1			of talks.					
1	N. ST							
-								
			- 25-					
						51		

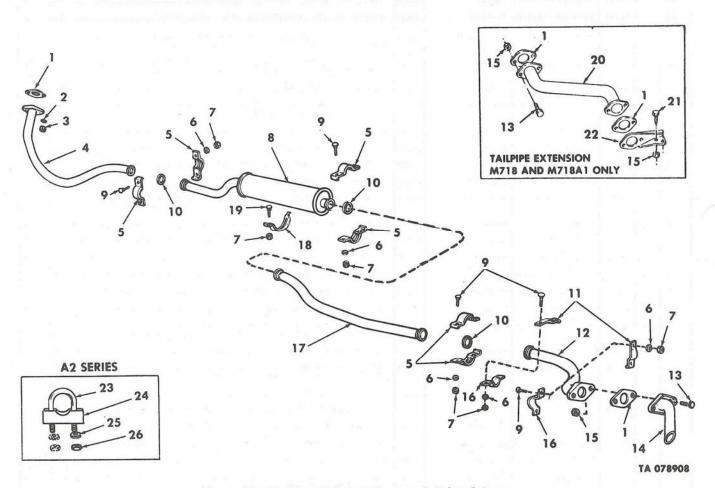


Figure 25. Muffler, Exhaust Pipes and Related Parts.

STRATION   SIMP   STOCK   PART   PROBAL   PART   PROM   PROBE   PROBAL   PROBABILITY	(1)		SECTION (2)	(3)	(4)	(5)	TM9-2320-218-20P	(7)	(1
1   PADEZ   2990-00-678-3239   7331368   13207   GASKET, MANIFOLD OUTLETPIPE (1) PADEZ   2990-00-678-3239   7331368   13207   GASKET, MANIFOLD OUTLETPIPE (1) PADEZ   7310-00-637-954   MS 35338-46   9000   MASHER, LOCK FOR 3-8 SCREW SIZE MANIFOLD OUTLET PIPE   EA   FADEZ   2990-00-78-3240   7331266   13207   PIPE ASSEMBLY MANIFOLD OUTLETPIPE (1) PRESENDED   PIPE   EA   FADEZ   2990-00-78-3240   7331266   13207   PIPE ASSEMBLY MANIFOLD DUTLET TO MUTFLER PIPE COUPLING AND   EA   CLAPP ATTACHNING   STACK SIZE MUTFLER PIPE COUPLING AND   STACK SIZE MUTFLER PIPE ATTACHNING   STACK SIZE MUTFLER PIPE ATTACHNING   STACK SIZE MUTFLER PIPE ATTACHNING   STACK SIZE MUTFLER PIPE			(2)	(0)	(4)	(6)		(1)	
GROUP 0401 MUFFLER AND PIPES  A PACEZ 3310-30-637-9941 MS38338-46  9690 MASHER, LOCK FOR 3-8 SCEEK SIZE WAIFFDL OUTLET PIPE  EA ATTACHING.  PACEZ 3310-00-903-3992 MS51970-3  9690 MUFFLER INLET FIPE.  EA ATTACHING.  PACEZ 3310-00-903-8992 MS51970-3  9690 MUFFLER INLET FIPE.  EA ATTACHING.  EA ALSAGER, FLAT FOR 5-16 SCENE SIZE WAIFFDL OUTLET FIPE  EA ATTACHING.  EA ALSAGER, FLAT FOR 5-16 SCENE SIZE WAIFFLER PIPE COUPLING AND CLAMP ATTACHING.  EA PACEZ 3310-30-948-3800 MS51922-9  9690 MUFFLER INLET FIPE.  EA ATTACHING.  EA ALSAGER, FLAT FOR 5-16 SCENE SIZE WIFFLER PIPE COUPLING AND CLAMP ATTACHING.  EA PACEZ 330-30-378-3223 T331366  19207 MUFFLER INLET FIPE.  EA ALSAGER, FLAT FOR 5-16 SCENE SIZE WIFFLER PIPE COUPLING AND CLAMP ATTACHING.  EA PACEZ 330-30-378-3223 T331366  19207 MUFFLER INLET FIPE.  EA ALSAGER.  EA ALS	(a)			FEDERAL			DESCRIPTION		O.
GROUP 0401 MUFFLER AND PIPES    PAGEZ   2990-00-678-3239   7331368   19207   GASKET, MANIFOLD CUTLETPIPE (1) TAILPIPE EXTENSION PIPE (1) EA ATTACHING.   ATTACHING   ATTACHING	FIG NO.					FSCM	USUBLE ON CODE	U/M	U
15 1 PAOEZ 2990-00-678-3239 7331368 19207 GASKET, MANIFOLD OUTLETPIPE (1) TAILPIPE EXTENSION PIPE (1) EA ATTACHING. 15 2 PAOEZ 2900-00-578-3240 7331256 19207 GASKET, LOCK FOR 3-8 SCREW SIZE MANIFOLD OUTLET PIPE EA ATTACHING. 15 4 PAOEZ 2900-00-578-3240 7331256 19207 PIPE ASSEMBLY MANIFOLD JUTLET TO MAPFLER INLET							USABLE ON CODE	+	-
25 2 PAOZZ 5310-D0-637-9541 NS35338-46 96906 MASHER, LOCK FOR 3-8 SCREW SIZE MANIFOLD OUTLET PIPE EA ATTACHING. 25 3 PAOZZ 2990-D0-78-3240 7331256 19207 PIPE ASSEMBLY MANIFOLD JUTLET TO MUFFLER INLET							GROUP 0401 MUFFLER AND PIPES		
ATTACHING.  ANJ. PLIJI MEXAGON 3-0 24JNF-28 MANIFOLD DUTLET PIPE  EA  ATTACHING.  ATTACHING.  ANJ. PLIJI MEXAGON 3-0 24JNF-28 MANIFOLD DUTLET PIPE  EA  ATTACHING.  ANJ. PLIJI MEXAGON 3-0 24JNF-28 MANIFOLD DUTLET PIPE  EA  ATTACHING.  ANJ. PLIJI MEXAGON 3-0 24JNF-28 MANIFOLD DUTLET PIPE  EA  ATTACHING.  ANJ. PLIJI MEXAGON 3-0 24JNF-28 MANIFOLD DUTLET PIPE  EA  ATTACHING.  ANJ. PLIJI MEXAGON 3-0 24JNF-28 MANIFOLD DUTLET PIPE  EA  EA  ATTACHING.  ANJ. PLIJI MEXAGON 3-0 24JNF-28 MANIFOLD DUTLET PIPE  EA  EA  ATTACHING.  ANJ. PLIJI MEXAGON 3-0 24JNF-28 MANIFOLD DUTLET PIPE  EA  EA  ATTACHING.  ANJ. PLIJI MEXAGON 3-0 24JNF-28 MANIFOLD DUTLET PIPE  EA  EA  EA  EA  EA  ATTACHING.  ANJ. PLIJI MEXAGON 3-0 24JNF-28 MANIFOLD DUTLET PIPE  EA  CLAMP ATTACHING.  EA  CLAMP ATTACHING.  EA  CLAMP ATTACHING.  EA  BOLT. CARRIAGE SQUARE NECK 9-10 10 10 NG-22 X 1 IN LG MUFFLER  EA  EA  EA  EA  EA  EA  EA  EA  EA	25	1	PAOZZ	2990-00-678-3239	7331368	19207	GASKET, MANIFOLD OUTLETPIPE (1) TAILPIPE EXTENSION PIPE (1)	EA	
ATTACHING.  A PAOCZ 2990-00-578-3240 7331256 19207 PIPE ASSEMBLY MANIFOLD JUTLET TO MUFFLER INLET	25	2	PAOZZ	5310-00-637-9541	MS 35338-46	96906		EA	
19207   Sado-Jo-18-3305   Sado-Jo-18-3305   Sado-Jo-18-3305   Sado-Jo-18-3305   Sado-Jo-19-3241   Sado-Jo-18-3241   Sa	25	3	PAOZZ	5310-00-903-3992	MS51970-3	96906		EA	
	25	4	PAOZZ	2990-00-578-3240	7331256	19207	PIPE ASSEMBLY MANIFOLD DUTLET TO MUFFLER INLET	EA	
CLAMP ATTACHING.  DAUZ 2990-00-378-3291 7331260 19207 MUFFLER FIGINE EXHBUST.  DAUZ 2990-00-378-3291 7331260 19207 MUFFLER FIGINE EXHBUST.  DAUZ 3306-00-721-3944 MS35751-41 9690 PIPE COUPLING AND CLAMP ATTACHING.  DAUZ 3300-00-78-3237 7331366 19207 GASKET MUFFLER EXHAUST PIPE.  DAUZ 2530-00-578-3237 7331366 19207 GASKET MUFFLER EXHAUST PIPE.  EA PAOZZ 2990-00-78-3242 7331267 19207 CLAMP MUFFLER EXHBUST PIPE.  DAUZ 2990-00-169-2892 11639660 19207 PIPE ASSEMBLY MUFFLER OUTLET, REAR	25	5	PAOZZ	5340-00-578-3305	8754572	19207	CLAMP GROOVED MUFFLER INLET PIPE	EA	
CLAMP ATTACHING.    PAOZZ   2990-00-578-3241   7331260   19207   MUFFLER EXHAUST.   EA	25	6	PAOZZ	5310-00-081-4219	MS27183-12	96906	WASHER, FLAT FOR 5-16 SCREW SIZE MUFFLER PIPE COUPLING AND CLAMP ATTACHING.	EA	
15 8 PAOZZ 2990-00-578-3241 7331260 19207 MUFFLER FNGINE EXHAUST	25	7	PAOZZ	5310-30-984-3806	MS51922-9	96906		EA	
PIPE COUPLING AND CLAMP ATTACHING.  1920 1 PAOZZ 5330-30-578-3237 7331366 19207 GASKET MUFFLER EXHAUST PIPE.  25 12 PAOZZ 2990-0-578-3242 7331267 19207 PIPE ASSEMBLY MUFFLER OUTLET, REAR	25	8	PAOZZ	2990-00-578-3241	7331260	19207		EA	
19	25	9	PAOZZ	5306-00-721-5944	M\$35751-41	96906	BOLT, CARRIAGE SQUARE NECK 5-16 18UNC-2A X 1 IN LG MUFFLER PIPE COUPLING AND CLAMP ATTACHING	EA	
12 PAOZZ 2990-00-578-3242 7331267 19207 PIPE ASSEMBLY MUFFLER OUTLET, REAR	25	10	PAOZZ	5330-00-578-3237	7331366	19207	GASKET MUFFLER EXHAUST PIPE	EA	
19207 PIPE ASSEMBLY MUFFLER OUTLET REAR	25	11	PAOZZ	5340-00-178-1379	10884989	19207	CLAMP MUFFLER TAILPIPE	EA	
25 13 PAOZZ 2990-00-064-6312 7046649 19207 PIPE ASSEMBLY TAILPIPE EXTENSION ATTACHING EA 25 16 PAOZZ 5310-00-959-1688 MS5192Z-21 96906 NUT, SELF-LOCKING, 3-8 24UNF-28 TAILPIPE EXTENSION ATTACHING EA 25 16 PAOZZ 5340-00-178-1378 10884990 19207 CLAMP MUFFLER TAILPIPE	25	12	PAOZZ	2990-00-578-3242	7331267	19207	PIPE ASSEMBLY MUFFLER OUTLET, REAR178,243,910,911	EA	
25 13 PAOZZ 2990-00-064-6312 7046649 19207 PIPE ASSEMBLY TAILPIPE EXTENSION ATTACHING EA 25 16 PAOZZ 5310-00-959-1688 MS5192Z-21 96906 NUT, SELF-LOCKING, 3-8 24UNF-28 TAILPIPE EXTENSION ATTACHING EA 25 16 PAOZZ 5340-00-178-1378 10884990 19207 CLAMP MUFFLER TAILPIPE	25	12	PAOZZ	2990-30-159-2892	11639660	19207	PIPE ASSEMBLY MUFFLER OUTLET REAR	EA	
19207 PIPE ASSEMBLY TAILPIPE EXTENSION		100					SCREW, CAP, HEXAGON 3-8 24UNF-2A X 7-8 IN LG TAILPIPE		
16 PAOZZ 5340-00-178-1378 10884990 19207 CLAMP MUFFLER TAILPIPE	25	14	PAOZZ	2990-00-064-6312	7046649	19207		EA	
25 17 PAOZZ 2990-00-578-3243 7331265 19207 PIPE ASSEMBLY MUFFLER DUTLET	25	15	PAOZZ	5310-00-959-1488	MS51922-21	96906	NUT, SELF-LOCKING, 3-8 24UNF-28 TAILPIPE EXTENSION ATTACHING	EA	
17 PADZZ 2990-00-169-2893 11639645 19207 PIPE ASSEMBLY MUFFLER DUTLET	25	16	PAOZZ	5340-00-178-1378	10884990	19207	CLAMP MUFFLER TAILPIPE	EA	
17 PADZZ 2990-00-169-2893 11639645 19207 PIPE ASSEMBLY MUFFLER DUTLET	25	17	PAOZZ	2990-00-578-3243	7331265	19207	PIPE ASSEMBLY MUFFLER DUTLET	EA	
18 PAOZZ 5340-00-678-1396 7331269 19207 CLAMP MUFFLER MOUNTING	25	17	PAOZZ			19207	PIPE ASSEMBLY MUFFLER DUTLET	EA	
19 PAOZZ 5306-00-911-5005 MS35751-42 96906 BOLT, CARRIAGE SQUARE NECK 5-16 18UNC-2A X 1 1-4 IN LG MUFFLER MOUNTING CLAMP ATTACHINS		0.00						200	
25 20 PAOZZ 2990-00-945-9155 11598880 19207 PIPE ASSEMBLY EXHAUST EXTENSION	25	-11					BOLT, CARRIAGE SQUARE NECK 5-16 18UNC-2A X 1 1-4 IN LG		
25 21 PAOZZ 5305-00-269-2805 MS90726-62 96906 SCREW, CAP, HEXAGON 3-8 24UNF-2A X 1 1-4 IN LG EXTENSION EA SUPPORT	25	20	04077	2990-00-945-9155	11598880	19207		FA	
11639705 19207 SUPPORT TAILPIPE EXTENSION	25	10000					SCREW, CAP, HEXAGON 3-8 24UNF-2A X 1 1-4 IN LG EXTENSION	1000	
25 23 KFOZZ 7536099-1 19207 U-BOLT,FXHAUST PIPE PART OF KIT P/N 5704853B30,B31,B32 EA 25 26 PAOZZ 5310-30-582-5965 MS35338-44 96906 MSHER,LOCK PART OF KIT P/N 5704853B30,B31,B32 EA 25 26 PAOZZ 5310-30-761-6882 MS51967-2 96906 NUT,PLAIN,HEXAGON PART OF KIT P/N 5704853B30,B31,B32 EA 26 PAOZZ 2990-J1-047-2487 5704853 PAOZZ 2990-J1-047-2487 FO4853 PAOZZ	96	22	VB 07 7		11430705	19207		EA	
11630420 19207 CLAMP, EXHAUST PIPE PART OF KIT P/N 5704853B30,B31,B32 EA 25 PAOZZ 5310-30-582-5965 MS35338-44 96906 WASHER, LOCK PART OF KIT P/N 5704853B30,B31,B32 EA 26 PAOZZ 5310-30-761-6882 MS51967-2 96906 NUT, PLAIN, HEXAGON PART OF KIT P/N 5704853B30,B31,B32 EA 27 PAOZZ 2990-J1-047-2487 5704853 19207 PARTS KIT, CLAMPB30,B31,B32 EA 28 CLAMP, EXHAUST PIPE CLAMP, EXHAUST PIPE CLAMP, EXHAUST PIPE EA E									
25									
25 26 PAOZZ 5310-00-761-6882 MS51967-2 96906 NUT, PLAIN, HEXAGON PART OF KIT P/N 5704853830,831,832 EA 25 23 25 25 PAOZZ 2990-J1-047-2487 5704853 19207 PAPTS KIT, CLAMP									
PAGZZ 2990-J1-047-2487 5704853 19207 PARTS KIT, CLAMP	1142							200	
25 23 U-BOLT, EXHAUST PIPE EA 25 24 CLAMP, EXHAUST PIPE EA 25 25 WASHER, LOCK EA		26	PAOZZ	5310-30-761-6882	MS51967-2				
	25	24	r! -	2990-J1-047-2487	5704853	19207	U-BOLT, EXHAUST PIPE CLAMP, EXHAUST PIPE	EA	
			, VIII						
			1134	11.	1.				
		1	¥ 1	The state of the	A Therese		53		

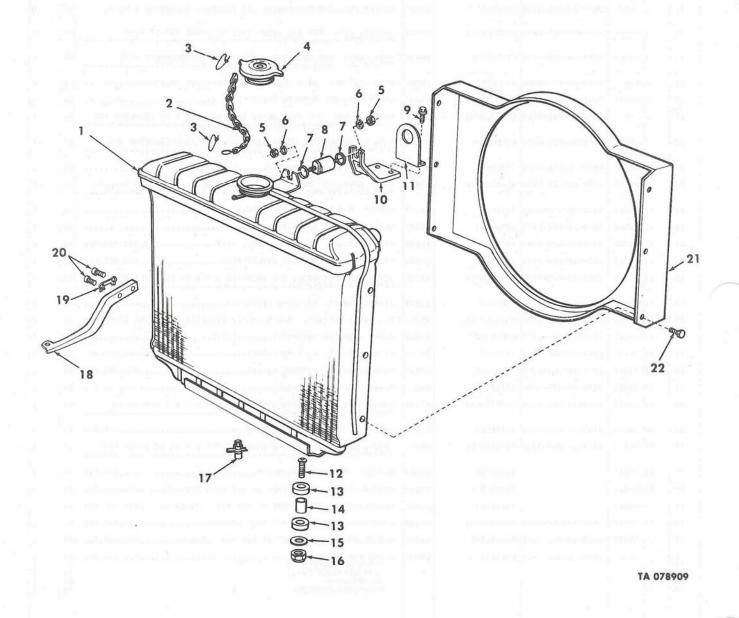


Figure 26. Radiator Shroud and Related Parts.

	(b) ITEM NO.	SMR CODE PAOFH PAOZZ PAOZZ	FEDERAL STOCK NUMBER 2930-30-064-5979	PART NUMBER	FSCM	DESCRIPTION	U/M	QT IN
26	1 2 3 4	PAOFH PAOZZ	STOCK NUMBER		FSCM		LIM	
26	1 2 3 4 5	PAOFH PAOZZ		NUMBER	FSCM		111/84	
26	2 3 4 5	PAOZZ	2930-30-064-5979	ω		USABLE ON CODE	O/W	U
6 6 6 6	2 3 4 5	PAOZZ	2930-30-064-5979			GROUP 0501 RADIATOR AND RELATED PARTS		
6 6 6 6	2 3 4 5	PAOZZ	C.20 00 001 2111	10921887	19207	RADIATOR ENGINE COOLANT	EA	
6 6 6	3. 4. 5	Mary Carlos (S)	4010-30-262-1551		80244	CHAIN PADIATOR FILLER CAP 6 IN. LG	FT	
6	5		5315-00-514-2660	Company of the Compan	96906	PIN, RETAINING RADIATOR FILLER CAP	EA	
6	5	PAOZZ	2930-00-720-2677		00447	CAP, RADIATOR PRESSURE TYPE 7PSI WITH CHAIN AND CLIPS	EA	
6		PAOZZ	5310-30-880-7746		96906	NUT, PLAIN, HEXAGON 5-16 24UNF-2B UPPER RADIATOR MOUNTING	EA	
6		PAOZZ	5310-00-407-9566		19207	WASHER, LOCK FOR 5-16 SCREW SIZE UPPER RADIATOR MOUNTING	EA	
		PAOZZ	5310-30-087-7493		96906	WASHER, FLAT FOR 5-16 SCREW SIZE UPPER RADIATOR MOUNTING	EA	
.0		PAOZZ	2510-00-832-5655	. 37	19207	INSULATOR ASSEMBLY RADIATOR UPPER MOUNT	EA	
6		PAUZZ	5305-00-019-1677	- Maria Carana	21450	SCREW AND WASHER RADIATOR SUPPORT AND LIFTING BRACKETS	EA	
		Market State	3303-00-019-1077	11660495	19207	BRACKET RADIATOR SUPPORT	EA	
6		XBOZZ	10.		19207	BRACKET ENGINE LIFTING EYE FRONT	EA	
26		XBOZZ	5204 00 013 0231	11 6604 98	90906	BOLT, SQUARE NECK 5-16 18UNC-2A X 1 3-4 IN LG LOWER RADIATOR	EA	
26	12	PAOZZ	5306-00-012-0231	MS 35 75 1-44	90900	MOUNT I NG		
26	13	PAOZZ	5365-00-312-2035	7331408	19207	INSULATOR RADIATOR LOWER MOUNT	EA	
6	14	PAOZZ	2930-30-578-1397	8754579	19207	SPACER RADIATOR LOWER MOUNT	EA	
6	15	PADZZ	5310-00-582-5514	7331409	19207	WASHER FLAT 1-4 SCREW SIZE LOWER RADIATOR MOUNT	EA	
6	16	PAOZZ	5310-30-984-3806	MS51922-9	96906	NUT, SELF-LOCKING 5-16 18 38, LOWER RADIATOR MOUNT	EA	
6	17	PAOZZ	4820-00-174-0340	9427524	24617	COCK DRAIN RADIATOR	EA	
26	18	PAOZZ	2930-30-678-3234	8754955	19207	SUPPORT, RADIATOR MOUNTING RH	EA	
26	19	PAOZZ	5340-00-319-7036	10885522	18876	WASHER LOCK-TAB RADIATOR SUPPORT TO ENGINE MOUNTING	EA	
26	20	PAOZZ	5305-00-071-1766	MS 9072 5-1 08	96906	SCREH, CAP, HEXAGON 1-2 13UNC-2A X 7-8 IN LG RADIATOR SUPPORT MOUNTING	EA	
						GROUP 0502 SHROUD		
26	21	PAOZZ	2930-J0-150-7508	7345187	19207	SHROUD REDIATOR	EA	
26	22	PAOZZ	5306-00-042-5623	425623	21450	BOLT, ASSEMBLED FAN SHRJUD MOUNTING	EA	
	34.50			Control of the Contro				
					1			ľ
				SALES TO THE		District Hermiteent, Many Sunge S		
						e la		
			8			- 4		
-				la de				
	-					The colored by the second of t		
						N N		
						55		

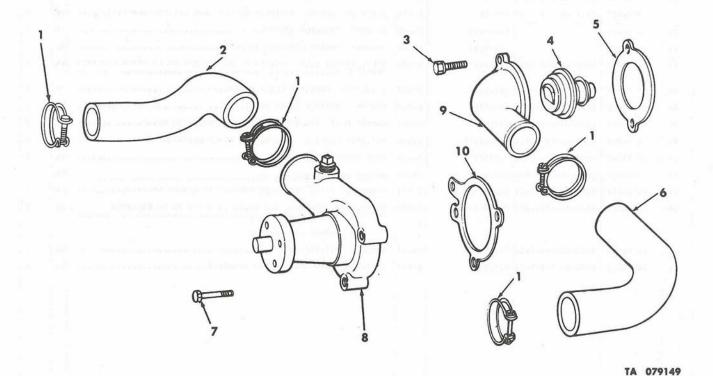


Figure 27. Thermostat, Water Pump, Hoses, Fan and Related Parts.

(1)	- 1	(2)			(5)	(6)	(7)	(4
TRAT	ION		(3)	(4)	"	PERMITAN		
-	(b)	1	FEDERAL		1 1	DESCRIPTION		IV G
	TEM NO.	SMR	STOCK NUMBER	PART NUMBER	FSCM		U/M	U
+		CODE	NOMBER	Nomber		USABLE ON CODE	-	
						GROUP 0503 THERMOSTAT AND WATER MANIFOLD,		
						WATER PUMP AND HOSES		
		PAOZZ	4730-00-908-3193	MC25042_12	96906	.CLAMP. HOSE 1 13-16 MIN-2 3-4 MAX DIA RADIATOR	EA	
					19207	-HOSE- PREFORMED RADIATOR.LDWER	EA	
		PAOZZ	4720-00-578-4645	2000		SCREW AND WASHER THERMOSTAT HOUSING ATTACHING	EA	
7		PAOZZ	5305-00-042-4209	2 200 6 200 P.	24617			
7		PAOZZ	6620-00-551-9523	CANADA CAMPANACA	19207	THERMOSTAT FLOW CONTROL 180 DEG	EA	
7	5	PAOZZ	5330-00-578-3238	8754621	19207	GASKET THERMOSTAT HOUSING	EA	
7	6	PAOZZ	4720-00-905-4454	8754815	19207	.HOSE PREFORMED. RADIATOR	EA	
7	7	PAOZZ	5306-00-225-8503	MS90725-39	96906	BOLT, MACHINE 5-16 18UNC-2A X 1 3-4 IN LG WATER PUMP	EA	
7	8	PAOFF	2930-00-678-1849	8754598	19207	PUMP ASSEMBLY WATER	EA	
7	9	PAOZZ	2930-00-678-3235	8754620	19207	HOUSING THERMOSTAT	EA	
7	10	PAOZZ	5330-00-678-1846	8754618	19207	GASKET WATER PUMP MOUNTING	EA	
	-							
			1 1 1 1 1 1 1					
			, 01077	5 33				
			1274000					
			40.00	1 1900 1				
			1.4 2 14		4/13/		1	
				100				
				100				
				1.0				
				10 × 141				
-					1 7			
	*							
						85		
	70							
						Start time with the sought		
						2.1		
						4		
			1					

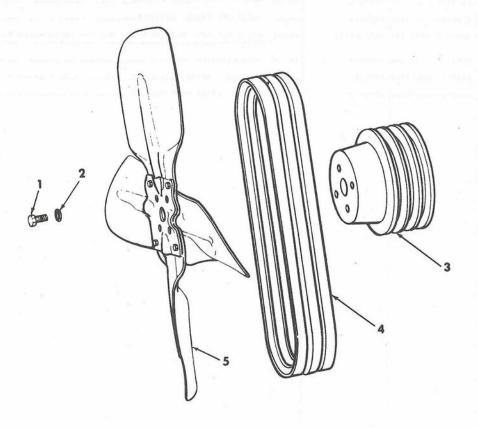


Figure 28. Fan and Related Parts.

(1)		(2)	(3)	(4)	(5)	TM9-2320-218-20P	(7)	(8)
_	ATION					DESCRIPTION		QT'
a) IG O.	(b) ITEM NO.	SMR CODE	STOCK NUMBER	PART NUMBER	FSCM	USABLE ON CODE	U/M	11
						COUNTY OF THE AND ANIANTS DARKS	П	
					04.004	GRUUP 0505 FAN AND RELATED PARTS  BOLT, MACHINE 5-16 24UNF-2A X 1 IN LG FAN BLADE ATTACHING	EA	
8		PAOZZ	5306-00-225-9089		96906	WASHER, LOCK FOR 5-16 SCREW SIZE FAN BLADE ATTACHING	EA	
8		PAOZZ	5310-00-407-9566		19207	PULLEY WATER PUMP 60 AMP ALTERNATOR-GENERATOR	EA	
8		PAOZZ	3020-00-832-5660		19207	PULLEY WATER PUMP 25 AMP GENERATOR178,243,910,911	EA	
8	1.00	PAOZZ	3030-30-832-5671		19207	BELT V MATCHED SET GENERATOR DRIVE 60 AMP	SE	
8					96906	BELTS, V, MATCHED GENERATOR DRIVE 25 AMPERE	SE	
8	4	PAGZZ	3030-00-833-1297	W2 21002-33-5	70700	911		
8	5	PAOZZ	2930-00-578-0770	8342323	19207	FAN BLADE ASSEMBLY POWER PLANT	EA	
			75414					
			Marin 1		7			
				37				
				Physical Company				
			100		100			
			Name of the Oak					
					- 4			
				1,77			1	
						- A 1 1 1 1 1 1 1 1 1 1 1 1 1 1 1 1 1 1		
					1.75			
	1		1 11		1 1 1			
			1 m		1			
			- 1 T ( ex.		11.3			
	1			52				
			2 Particular	ef belowed				
			An Birth					
			19.50	Page 1				
				1.00				
		1	MERS SHIP SE					1
			× ×					
	100.00				1 1		1	
						Name and Additional Control of the C		
				Part Rate	1	Marie Street of the second		
		1						
				1.5		59		

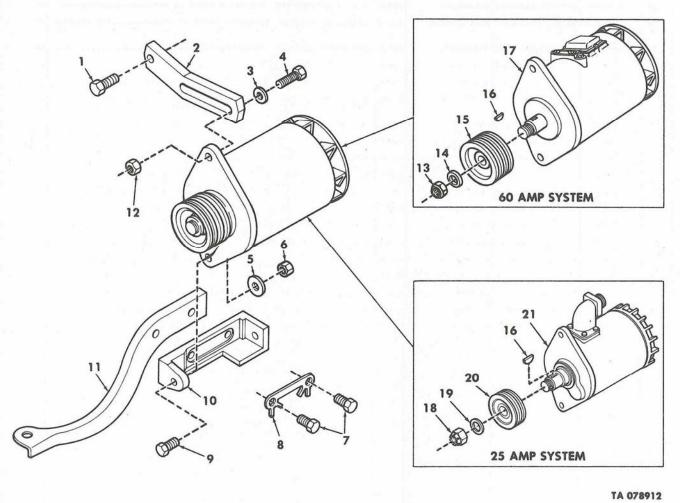


Figure 29. Generator Assemblies and Related Parts.

PACE	(7	(7)
GROUP 0601 GENERATOR, ALTERNATOR ASSEMBLY  29 1 PAOZZ 5306-JO-988-2560 10921893 19207 BOLT ADJUSTING ARM TO CYLINDER BLOCK		1
1 PAOZZ 5306-00-988-2560 10921893 19207 BOLT ACJUSTING ARM TO CYLINDER BLOCK	CODE	/M L
29 2 PAOZZ 5340-JU-984-1224 10950831 19207 ARM 60 AMP GENERATUR ADJUSTING		
2 PAOZZ 2920-JJ-130-8898 10885102 19207 ARM 25 AMP GENERATOR ADJUSTING	10,911 EA	A
190 3 PAOZZ 5310-J0-913-3365 10884982 19207 WASHER FLAT GENERATOR ADJUSTING ARM	EA	A
PAOZZ 5305-JJ-725-2317 M590728-64 96906 SCREW, CAP, HEXAGON 3-6 16UNC-2A X 1 1-2 IN LG GENER ADJUST ING ARM.  PAOZZ 5310-JJ-086-0552 M521044N7 96906 NUT, SELF-LOCKING, 7-16 20UNF-3B GENERATOR MOUNTING.  PAOZZ 5305-JJ-816-8915 10885524 19207 SCREW CAP HEXAGON GENERATOR MOUNTING BRACKET.  PAOZZ 5305-JJ-816-8915 10885524 19207 SCREW CAP HEXAGON GENERATOR MOUNTING BRACKET.  PAOZZ 5305-JJ-709-8540 M590727-90 96906 SCREW, CAP, HEXAGON 7-16 20UNF-2A X 1 3-4 IN LG GENERATOR MOUNTING BRACKET.  PAOZZ 2920-JJ-177-7804 10885111 19207 BRACKET, GFNERATOR.  PAOZZ 2930-JJ-678-3234 8754955 19207 SUPPORT FNGINE RADIATOR MOUNTING LEFT.  PAOZZ 5310-JJ-558 M551967-8 96906 NUT, PLGIN, HEXAGON 3-8 16JNC-2B GENERATOR ADJUSTING NUT, PLGIN, HEXAGON 3-8 16JNC-2B GENERATOR ADJUSTING NUT, PLGIN, HEXAGON 3-8 16JNC-2B GENERATOR ADJUSTING NUT, PLGIN, HEXAGON 3-8 16JNC-2B GENERATOR PULLEY RETAINING 60 AMP.  PAOZZ 3020-JJ-835-850 M515795-820 96906 WASHER, FLAT FOR 5-8 SCREW SIZE GEVERATOR PULLEY 60 PULLEY GROOVE 60 AMP GENERATOR PULLEY RETAINING 60 AMP.  PAOZZ 3310-JJ-835-8516 M535756-8 96906 KEY, WOODRUFF GENERATOR PULLEY.  PAOZZ 3310-JJ-84396 M527183-18 96906 WASHER, FLAT GENERATOR PULLEY RETAINING (25 AMP).  PAOZZ 3302-JJ-858-4396 M527183-18 96906 WASHER, FLAT GENERATOR PULLEY RETAINING (25 AMP).  PAOZZ 3020-JJ-835-4396 M527183-18 96906 WASHER, FLAT GENERATOR PULLEY RETAINING (25 AMP).  PAOZZ 3020-JJ-8360 7045799 PULLEY GROOVE 25 AMP GENERATOR.  PAOZZ 2	10,911 EA	A
ADJUSTING ARM.  ADJUSTING ARMACTOR  ADJUSTING ACACHT.  ADJUSTING ARMACTOR  ADJUSTING  ADJUSTING ARMACTOR  ADJUSTING  ADJUSTING  ADJUSTING  ADJ	EA	A
PADZZ 5310-JJ-088-0552 MS21044N7 96906 NUT, SELF-LOCKING, 7-16 ZOUNF-3B GENERATOR MOUNTING. PADZZ 5305-JJ-816-8915 10885524 19207 SCREW CAP HEXAGON GENERATOR MOUNTING BRACKET	OR EA	A
7 PAOZZ 5305-JJ-816-8915 10885524 19207 SCREW CAP HEXAGON GENERATOR MOUNTING BRACKET	EA	A
8 PAGZZ 5340-JU-319-7036 10885522 18876 LOCKING PLATE. NUT GENERATOR MOUNTING BRACKET	EA	A
9 PADZZ 5305-JO-709-8540 MS90727-90 96906 SCREW, CAP, HEXAGON 7-16 ZOUNF-ZA X 1 3-4 IN LG GENE MOUNTING.  10 PADZZ 2920-JO-177-/804 10885111 19207 BRACKET, GENERATOR.  11 PADZZ 2930-JO-678-3234 8754955 19207 SUPPORT ENGINE RADIATOR MOUNTING LEFT.  12 PADZZ 5310-UU-732-JS58 MS51967-8 96906 NUT, PLAIN, HEXAGON 3-8 16UNC-Z8 GENERATOR ADJUSTING NUT, PLAIN, HEXAGON 3-8 16UNC-Z8 GENERATOR PULLEY RETAINING 60 AMP.  14 PADZZ 5310-UU-14-3505 MS15795-820 96906 WASHER, FLAT FOR 5-8 SCREW SIZE GENERATOR PULLEY 60  15 PADZZ 5315-00-614-3506 MS35756-8 96906 KEY, WOODRUFF GENERATOR PULLEY.  16 PADZZ 5315-00-616-5526 MS35756-8 96906 KEY, WOODRUFF GENERATOR PULLEY.  17 PADFH 2920-UU-9U9-2483 10929868 19207 GENERATOR ENGINE 60 AMP FOR BREAKDOWN SEE TM 9-2920-  18 PADZZ 5310-JU-8U9-5998 MS27183-18 96906 WASHER, FLAT GENERATOR PULLEY RETAINING (25 AMP)	E/	A
MOUNTING	EA	A
11 PAOZZ 2930-30-678-3234 8754955 19207 SUPPORT FNGINE RADIATOR MOUNTING LEFT	10,911	
12 PAOZZ 5310-00-732-J558 MS51967-8 96906 NUT, PLAIM, HEXAGON 3-8 16UNC-28 GENERATOR ADJUSTING 13 PAOZZ 5310-00-253-1205 11613407-2 19207 NUT SELF LOCKING GENERATOR PULLEY RETAINING 60 AMP 96906 WASHER, FLAT FOR 5-8 SCREW SIZE GENERATOR PULLEY 60 15 PAOZZ 5310-00-616-5526 MS35756-8 96906 KEY, WOODRUFF GENERATOR PULLEY		
13 PAOZZ 5310-00-253-1205 11613407-2 19207 NUT SELF LOCKING GENERATOR PULLEY RETAINING 60 AMP 14 PAOZZ 5310-00-614-3505 MS15795-820 96906 WASHER, FLAT FOR 5-8 SCREW SIZE GENERATOR PULLEY 60 15 PAOZZ 3020-00-832-5661 11630402 19207 PULLEY GROOVE 60 AMP GENERATOR ALTERNATOR	50.54C+G50.56	
14 PADZZ 5310-00-614-3505 MS15795-820 96906 WASHER, FLAT FOR 5-8 SCREW SIZE GENERATOR PULLEY 60 15 PADZZ 3020-00-832-5661 11630402 19207 PULLEY GROOVE 60 AMP GENERATOR ALTERNATOR	RM E	A
19 15 PAOZZ 3020-U0-832-5661 11630402 19207 PULLEY GROOVE 60 AMP GENERATOR ALTERNATOR	• • • • • E	A
16 PADZZ 5315-00-616-5526 MS 35756-8 96906 KEY, WOODRUFF GENERATOR PULLEY	P E4	A
19 17 PAOFH 2920-UU-9U9-2483 10929868 19207 GENERATOR ENGINE 60 AMP FOR BREAKDOWN SEE TM 9-2920- 18 PAOZZ 5310-UU-8U9-5998 MS27183-18 96906 WASHER, FLAT GENERATOR PULLEY RETAINING (25 AMP)178,243 19 20 PAOZZ 3020-U0-578-1847 7045799 19207 PULLEY GROOVE 25 AMP GENERATOR178,243 19 21 PAOFF 2920-UU-293-4380 7355736 19207 GENERATOR DELCO REMY DC 24 VOLT 25 AMP	E	A
19 PADZZ 5310-JU-255-4396 11613407-1 19207 NUT GENERATOR PULLEY RETAINING (25 AMP)178,243 19 PADZZ 5310-JU-809-5998 MS27183-18 96906 WASHER,FLAT GENERATOR PULLEY,25 AMP178,243 29 20 PADZZ 3020-JU-578-1847 7045799 19207 PULLEY GROOVE 25 AMP GENERATOR	E	A
19 PADZZ 5310-UU-809-5998 MS27183-18 96906 WASHER, FLAT GENERATOR PULLEY, 25 AMP	5-34P. E	A
29 20 PADZZ 3020-00-578-1847 7045799 19207 PULLEY GRODVE 25 AMP GENEARATOR	10,911 E	A
29 21 PADFF 2920-00-293-4380 7355736 19207 GENERATOR DELCO REMY DC 24 VDLT 25 AMP178,243	10,911 H	ID
	10,911 E	A
29 21 PAOFF 2920-00-903-9534 10950808 19207 GENERATOR ENGINE 25 AMP DC OPTIONAL	10,911 E	A
	10,911 E	A
61	ž	

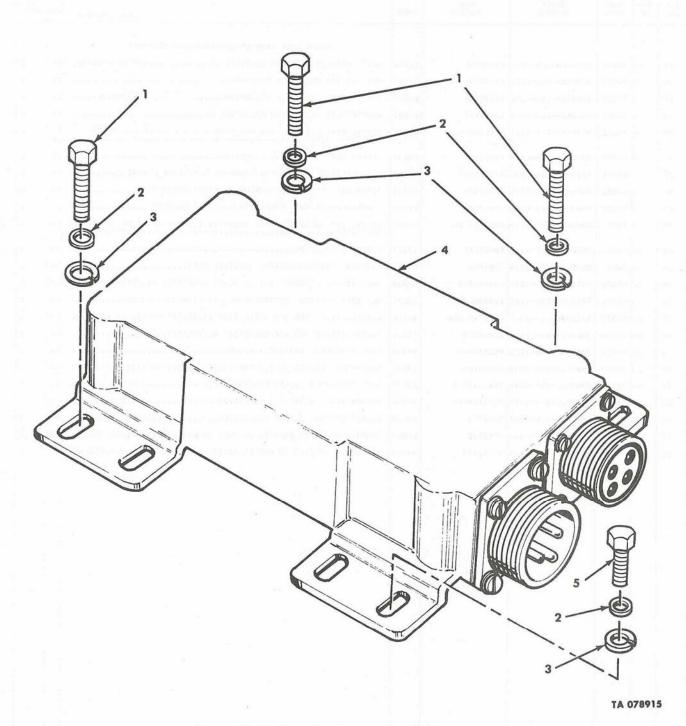


Figure 30. Voltage Regulator and Related Parts (M151, M151A1, M151A1C, and M718).

/13		(2)	(3)	(4)	(5)	TM9-2320-218-20P	(7)	(8)
(1) USTR	ATION	(2)	(3)	(4)	(5)	DESCRIPTION	"	QT
a)	(b)	0140	FEDERAL	PART		DECOMPTON		IN
O.	NO.	SMR	STOCK NUMBER	NUMBER	FSCM	USABLE ON CODE	U/M	
7								
						GROUP 0601 CONTINUED		
30	1	PAUZZ	5306-30-225-8502	77 4437 6	19207	BOLT, MACHINE 5-16 18UNC-2A X 1 1-2 IN LG TO ATTACH VOLTAGE REGULATOP	EA	
30	2	PACZZ	5310-30-407-9566	7410218	19207	WASHER. LOCK FOR 5-16 SCREW SIZE TO ATTACH VOLTAGE REGULATOR	EA	
30		PAULL	3310-30-407-3300	1410210	1,20,	178,245,910,911		
30	3	PAOZZ	5310-00-081-4219	84001-1	29201	WASHER, FLAT FOR 5-16 SCREW SIZE TO ATTACH VOLTAGE REGULATOR 178,243,910,911	EA	
30	4	PAOZZ	2920-00-800-7218	11631857	19207	REGULATOR GENERATOR 28 VOLT DC 25 AMP SOLID STATE178,243	EA	
						910,911		
30	5	PAOZZ	5306-JU-225-8496	MS90725-31	90906	BOLT MACHINE 5-16 18UNC2AX5-8IN TO ATTACH VOLTAGE REGULATOR. 178,243,910,911	EA	
			-					
			Property of the					
				7.00				
							1	
				1				
			rusto -	1000		- Augustian Company		
		6						
			1.0					
		11/2		1				
			-	. A				
				No. 10V				
				That - 10				
		e make						
								1
						,		
				media legge	apply to	acidium hydraeth attacid		
				-				
				1 7		= W		
				- 12-15		63		
		1		1000		and the state of t		

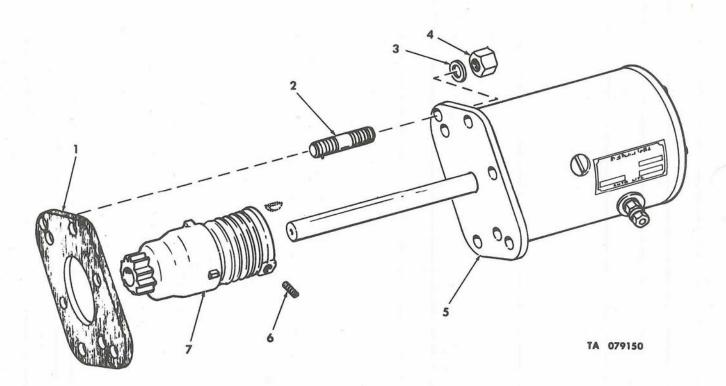


Figure 31. Starter Assembly and Related Parts.

(1)		(2)	(3)	(4)	(5)	(6) TM9=2320=218=20P	(7)	(8)
a) IG O.	(b) ITEM NO.	SMR CODE	FEDERAL STOCK NUMBER	PART NUMBER	FSCM	DESCRIPTION	U/M	QT IN IN UN
0.	NO.	CODE	NOMBER	Nomber	100	USABLE ON CODE		
						GROUP 0603 STARTING MOTOR		
31	1	PAOZZ	5330-30-578-1854	7331328	19207	GASKET STARTER MOUNTING	EA	
31	2	PAOZZ	5307-00-017-8453	178453	12204	STUD PLAIN STARTER MOUNTING	ĒΑ	
31	3	PAOZZ	5310-00-637-9541	MS 35338-46	96906	WASHER LOCK FOR 3-8 SCREW SIZE STARTER MOUNTING	EA	
31	4	PAOZZ	5310-00-732-0559	MS51968-8	96906	NUT PLAIN HEXAGON 3-8 24UNF2B STARTER MOUNTING	EA	
31		PAOFF	2920-30-578-1850		19207		EA	
31		PAOZZ	5305-00-703-8037		19207		EA	
31	7	PAOZZ	2920-30-451-3903	11640859	19207	DRIVE ASSEMBLY .ENGINE ELECTRICAL STARTER	EA	
						A.U		
				1, 134				
				100				
			200					
		10 /						
			0.0					
1			-7	1 3		A Thirty State of the same of		
		1						
			2					
							1	
		- 7						
			Fig. 1					
		peril.						
				graf Tollar				
				1000-0121	C 1			
						- 19 /A		
						1 / 10/10		
						65		

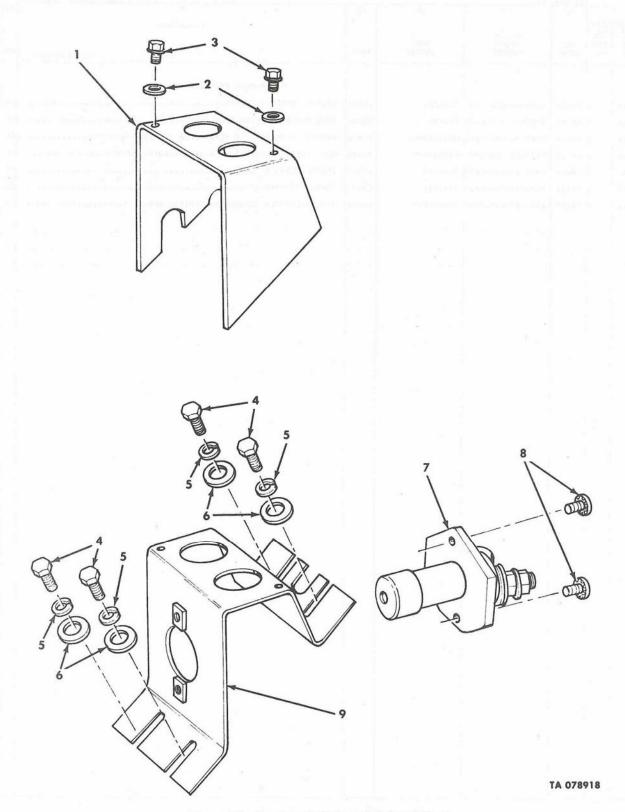


Figure 32. Starting Switch and Related Parts.

(1)		ECTION (2)	(3)	(4)	(5)	(6) TM9-2320-218-20P	(7)	(8)
	ATION	4-7	,,,			DESCRIPTION		QTY
(a) IG IO.	(b) ITEM NO.	SMR CODE	FEDERAL STOCK NUMBER	PART NUMBER	FSCM	USABLE ON CODE	<b>U/M</b>	INC
						GROUP 0603 CONTINUED		
32	1	XBOZZ		8754126	19207	COVER STARTING SWITCH	EA	
32		PAOZZ	5310-00-809-8546	MS 27183-8	96906	WASHER FLAT-FOR 10 SCREW SIZE-STARTING SWITCH COVER MOUNTING	EA.	
32	3	PAOZZ	5306-00-042-5826	425826	21450	SCREW AND WASHER STARTING SWITCH COVER MOUNTING	EA	
32	4	PAGZZ	5305-00-068-0505	MS 90726-5	96906	SCREW CAP HEXAGON HEAD 1-4 28UYF2AX5-8IN-STARTING SWITCH BRACKET ATTACHING	EA	
32	5	PAGZZ	5310-00-582-5965	11657469-3	19207	WASHER LOCK-FOR 1-4 SCREW SIZE-STARTING SWITCH BRACKET ATTACHING	EA	
32	6	PAOZZ	5310-00-809-4058	MS 27183-10	96906	WASHER FLAT-FOR 1-4 SCREW SIZE-STARTING SWITCH BRACKET ATTACHING	EA	
32	7	PAOZZ	5930-00-350-3871	6200102	19207	SWITCH PUSH-STARTING MOTOR	EA	
32	8	PAOZZ	5305-00-042-3477	423477	21450	SCREW ASSEMBLED STARTING SWITCH MOUNTING	EA	
32	9	XBOZZ		8754127	19207	BRACKET STARTING SWITCH	EA	
						and the second of the second o		
		d in		100	-			
			1 100					
		11,5						
	1		- 17	(32-	Jan J			
		- B						
				100				
		0 1	3					
			1.0	44				
							1	
	1			4 140				
				N6				
				100			1.	
				- 772				
				. y B				
	1							
		No.	100	4.5				1
		14						
24		-						
	1011	101						
				Line es a		by a made survey switch the same of survey of		
						A safe shallown or said.		
						A Hy To Diff a		
				-				
	×	100				67		

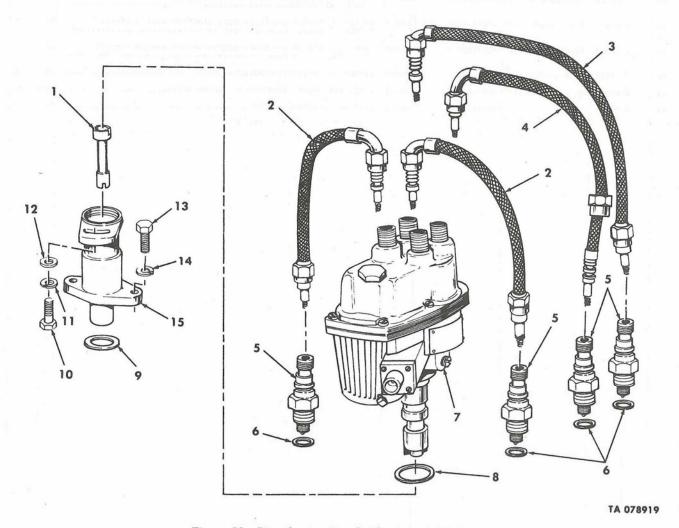


Figure 33. Distributor, Spark Plugs, and Cables.

(1)		ECTION (2)	(3)	(4)	(5)	(6)	(7)	(8)
USTR	-55	(4)	(0)	179	107			QTY
(a)	(b) ITEM	SMR	FEDERAL STOCK	PART		DESCRIPTION		INC
10.	NO.	CODE	NUMBER	NUMBER	FSCM	USABLE ON CODE	U/M	UNI
			2020 33 404 2004	0764220	19207	GROUP 0605 IGNITION COMPONENTS  SHAFT INTERMEDIATE DISTRIBUTOR DRIVE	EA	
33		PAOZZ	2920-33-409-3994			LEAD AND CONDUIT ELECTRICAL SPARK PLUG 3 AND 4	EA	
33		KFOZZ		11660569-1	19207		EA	
33		KFOZZ		11660569-3	19207	LEAD AND CONDUIT ELECTRICAL SPARK PLUG NUMBER 1	EA	
33	- 1	KFOZZ		11660569-2	19207	LEAD AND CONDUIT ELECTRICAL SPARK PLUG NUMBER 2	EA	
33	5	PAOZZ	2920-30-287-9135		96906	SPAPK PLUG ENGINE		
33	6	PAOZZ	5330-00-721-5895	MS 35910-2	96900	GASKET SPARK PLUG	EA	
33	7	PAOFF	2920-31-353-5127	12259526	19207	ELECTRONIC IGNITOR	EA	
33	8	PAOZZ	5330-30-579-7914	MS28775-217	96906	PACKING PREFORMED-DISTRIBUTOR TO ADAPTER	EA	
33	9	PAOZZ	5330-00-579-7911	MS 2877 5-215	96906	PACKING PREFORMED-DISTRIBUTOR ADAPTER TO CYLINDER BLOCK	ĒΑ	
33	10	PAOZZ	5305-00-225-3839	MS90725-8	96906	SCREW CAP HEXAGON HEAD 1-4 20UNCZAXIIN-DISTRIBUTOR MOUNTING.	EA	
33	11	PAOZZ	5310-00-582-5965	11657469-3	19207	WASHER LOCK-FOR 1-4 SCREW SIZE-DISTRIBUTOR MOUNTING	ÉA	
33	12	PAOZZ	5310-00-809-4058	MS27183-10	96906	WASHER FLAT-FOR 1-4 SCREW SIZE-DISTRIBUTOR MOUNTING	EA	
33	13	PAOZZ	5305-00-269-3212	MS 90725-61	96906	SCREW CAP HEXAGON HEAD 3-8 16UNC2AX1 1-8IN-DISTRIBUTOR ADAPTER MOUNTING	ÉA	
33	14	PAOZZ	5310-30-637-9541	MS 35338-46	96906	WASHER LOCK-FOR 3-8 SCREW SIZE-DISTRIBUTOR ADAPTER MOUNTING.	EA	
33	15	PAOZZ	2920-00-150-7320	8754337	19207	ADAPTER DISTRIBUTOR MOUNTING	EA	
				4.1		1000 -3000		
						NYM Mar - Y		-
					I WAR			
				3440				
				70.00				
				10.85				
	141	100 3						
						11.		
				100		remotivable til mangle		
	1							1

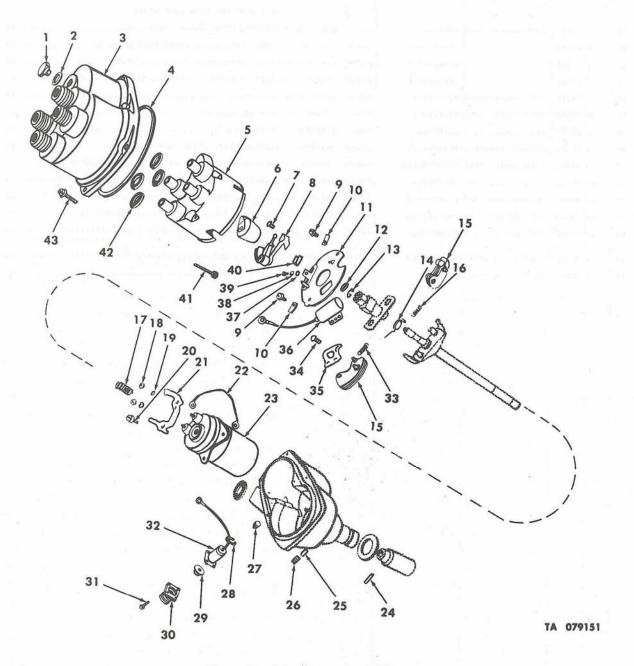
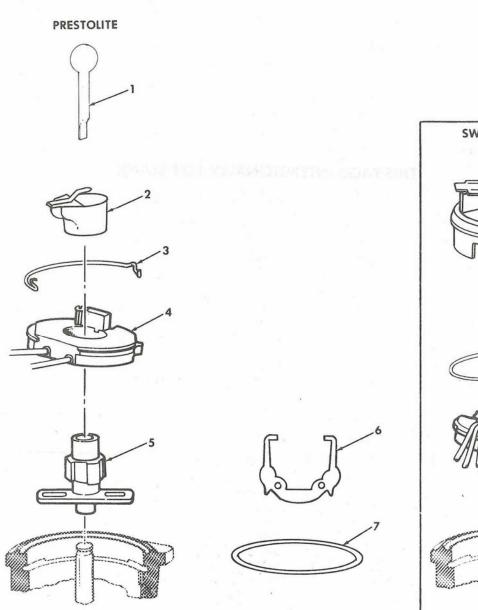


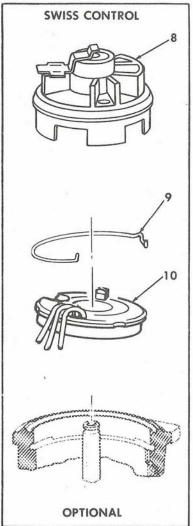
Figure 34. Distributor Assembly.

(1)		(2)	(3)	(4)	(5)	TM9-2320-218-20P	(7)	(8)
USTR	ATION (b)		FEDERAL			DESCRIPTION		QT
iG iO,	ITEM NO.	SMR CODE	STOCK NUMBER	PART NUMBER	FSCM	USABLE ON CODE	U/M	UNI
						GROUP 0605 CONTINUED		
34	1	PADZZ	5365-00-202-7638	7374808	19207	PLUG DISTRIBUTOR COVER	EA	
34	2	PACZZ	5330-00-248-3844	MS 29513-113	96906	PACKING PREFORMED-DISTRIBUTOR COVER PLUG	EA	
34	3	PAUZZ	2920-00-353-7216	7375373	19207	COVER ASSEMBLY DISTRIBUTOR	EA	
4	4	PAGZZ	5330-00-054-6880	546380	21450	PACKING PREFORMED DISTRIBUTOR COVER	EA	
4	5	PAOZZ	2920-30-353-7206	7375377	19207	CAP ASSEMBLY DISTRIBUTOR	EA	
4	6	PAOZZ	2920-00-640-7230	7348578	19207	ROTOR DISTRIBUTOR	ÉΑ	
4	7	KFOZZ		594221	24617	SCREW, MACHINE WITH LOCKWASHER	EA.	
34	8	KFOZZ		11640924	19207	POINT SET DISTRIBUTOR	EΑ	
4	9	PAUZZ	5305-00-353-7510	8UU0534A	04741	SCREW DISTRIBUTOR BASE PLATE ATTACHING	EA	
4	10	KFOZZ		7374885	19207	HOLDER DISTRIBUTOR BASEPLATE	EA	
4	11	PAOZZ	2920-30-353-7204	7374887	19207	PLATE IGNITION DISTRIBUTOR	EA	
4	12	XBOZZ		5346784	19207	.WICK FELT DISTRIBUTOR	EA	
14	13	PAUZZ	5365-00-200-7415	643893	12204	RING SNAP DISTRIBUTOR	ΕA	
34	14	PAOZZ	5360-00-664-4499	16170	19728	SPPING WEIGHT STOP	ĒΑ	
14	15	PAOZZ	2920-00-324-3686	5346782	19207	.WFIGHT DISTRIBUTOR	EA	
4	16	PAUZZ	5360-00-168-7163	7059536	19207	SPRING WFIGHT DISTRIBUTOR	EA	
4	17	PAOZZ	5360-00-358-7826	7374893	19207	.SPRING, HFLICAL DISTRIBUTOR CAP CONTACT	EA	
4	18	PAOZZ	5310-00-934-9751	MS 35650-302	96906	NUT PLAIN HEXAGON-10 32UNF28-CJIL TERMINAL	EA	
34	19	PAOZZ	5310-00-045-3296	MS 35 338-43	96496	WASHER LOCK-FOR 10 SCREW SIZE-COIL TERMINAL	EA	
34	20	KFOZZ		11663065	19207	SCREW LEAD CLAMP IGNITION COIL	EA	
34	21	KFOZZ		11660531	19207	CLAMP DISTRIBUTOR LEAD	EA	
34	22	KFOZZ		11660543	19207	LEAD ASSEMBLY DISTRIBUTOR	EA	
34	23	KFOZZ		11663066	19207	COIL ASSEMBLY IGNITION	EA	
34	24	PAGZZ	5315-30-177-7565	X3859	19728	PIN COUPLING TO SHAFT, DISTRIBUTOR	EA	
34	25	PAGZZ	2920-00-150-7480	8329787	19207	WICK FFLT DISTRIBUTOR	EA	
34	26	PAUZZ	4730-00-011-6831	118831	21450	PLUG PIPE FELT WICK	EA	
34	27	XOUZZ		7347547	19207	.PLUG DISTRIBUTOR DRAIN	ĒΑ	
34	28	PAOZZ	5330-00-248-3846	MS29513-114	96906	PACKING PREFORMED-DISTRIBUTUR RECEPTACLE MOUNTING	EA	
34	29	PACZZ	5325-30-358-7900	1394961	12204	GROMMET RECEPTACLE	EA	
34	30	PAOZZ	5935-00-206-2072	8329786	19207	RECEPT ACLE DISTRIBUTOR	EΑ	
34	31	PAUZZ	5305-00-596-5305	455215	21450	SCRFW AND WASHER DISTRIBUTOR RECEPTACLE MOUNTING	£Α	
34	32	PAOZZ	5910-00-358-6918	1394963	12204	CAPACITOR ASSEMBLY IGNITION COIL	EA	
34	3 3	PAOZZ	5360-00-168-7164	7059537	19207	SPRING WEIGHT DISTRIBUTUR	EA	
34	34	XBOZZ		45 52 09	21450	SCREW AND WASHER CONDENSOR MOUNTING	EA	
34	35	PAOZZ	5340-00-617-7108	11668570	19207	BRACKET, CONDENSER PART OF KIT 5704603	EA	
34	36	PAOZZ	5910-30-614-9135	11668569	19207	CONDENSER ASSEMBLY	EA	
34	37	PAOZZ	5310-00-983-8483	MS 27 18 3-5	96906	WASHER FLAT-FOR & SCREW SIZE-SPRING CLIP	EA	
34	38	PAUZZ	5310-00-045-4007	MS 35338-41	96906	WASHER LOCK-FOR 6 SCREW SIZE-SPRING CLIP	EA	
34	39	KFOZZ		MS51849-32	96906	SCREW, MACHINE SPRING BRACKET	EA	
						71		

(1)		SECTION (2)	(3)	(4)	(5)			(6)	TM9-2320-218-20P	1795	1
	ATION		1		1			DESCRIPTION		(7)	(8)
(a) IG	(b) ITEM	SMR	FEDERAL STOCK	0.40*				DESCRIPTION			INC
10.	NO.	CODE	NUMBER	PART NUMBER	FSCM					U/M	UNI
				-922			_		USABLE ON CODE	0710	UIN
34	40	KFOZZ		52//775			1200				
				5346775	19207	CLIP BREAKER	ARM	SPRING DISTRIBUTOR	••••••	EA	
34		PAOZZ	5305-30-297-3278	455219	21450	SCREW AND WASH	HER	DISTRIBUTOR CAP MOUNT	I NG	EA	
34	42	PAOZZ	5310-00-282-8866	IAU52	19728	WASHER FLAT	DISTR	IBUT OR TERMINAL SEAL.		EA	
34	43	PAOZZ	5305-00-297-3273	594224	21450	SCREW AND WAS	HER	DISTRIBUTOR COVER MO	UNTING	EA	
			STREET, STREET, STREET,		To the						
			7-61-01-01-01-01-01-01-01-01-01-01-01-01-01		100						
	-									1 1	
			and the same of the		No.						
					Language I		23				
		-			Puller						
1					HOLE						
					-						
			7-1-1-1-1		1-						
		- 4	SOURCE OF THE PARTY.		-						
1										11	
		*111	f=14117T111345		100						
	- 1										
	- 1										
1		-								11	
	1				ALC: N						
		- 1			100						
				WHAT ALCOHOL:						1 1	
		4									
	-1			realist have the first	s san						
	12		1930100	-PASSAT (Passar)	La F.197						
			1	ATT REAL PROPERTY NAMED							
		- 1									
				Mydra-Bran end							
			and the same of the same of	PARTY TO THE PARTY	PER THE						
					-	72					

THIS PAGE INTENTIONALLY LEFT BLANK





TA 078920

Figure 35. Electronic Ignition.

		SECTIO			(4)	TM9-2320-218-20P	(7)	(
(1) USTR	ATION	(2)	(3)	(4)	(5)	DESCRIPTION	(1)	0
(a) FIG NO.	(b) ITEM NO.	SMR CODE	FEDERAL STOCK NUMBER	PART NUMBER	FSCM	USABLE ON CODE.	U/M	1
						GROUP 0605 CONTINUED		
35	1	KFOZZ		11669390	19207	GUAGE PART OF KIT 5704857	EA	
35	2	KFOZZ		T348578	19207	ROTOR PRESTOLITE PART OF KIT 5704857	EA	
15	3	KFOZZ		11669388	19207	CLIP, RETAINING PRESTOLITE PART OF KIT 5704857	EA	
35	4	KFOZZ		11669387	19207	MODULE, CONTROL PRESTOLITE PART OF KIT 5704857	EA	
35	.5	KFOZZ		11669386	19207	TRIGGER WHEEL PRESTOLITE PART OF KIT 5704857	EA	
35	6	KFOZZ		11660531	19207	CLAMP SOLID STATE IGNITION SYSTEM PART OF KIT P/N 5704857.	EA	
35	7	PAOZZ	5330-00-729-6632	MS28775-244	96906	PACKING (O RING) PART OF KIT, SOLID STATE IGNITION SYSTEM PART OF KIT P/N 5704857	EA	
35	8	KFOZZ		11669298	19207	ROTOR PART KIT P/N 5704857	EA	
35	9	KFOZZ		11669299	19207	SPRING CLIP PART OF KIT, SOLID STATE IGNITION SYSTEM	EA	
35	10	PFOZZ	='	11669297	19207	CONTROL MODULE PART OF KIT, SOLID STATE IGNITION SYSTEM PART OF KIT P/N 5704857	EA	
35		KFOZZ		12259579	19207	INSTRUCTION SHEET PART OF KIT, SOLID STATE IGNITION SYSTEM	EA	ı
33		PAOZZ	2920-00-886-8081	5702245	19207	REPAIR KIT SPARK PLUG CABLESET	EA	
33 33	2 3 4					LEAD ASSY LEAD ASSY LEAD ASSY	EA EA	-
34 34 34 34 34 34 34 34 34 34 34	7 8 10 17 20 21 22 35 36 37 38 39 40	PAOZZ	2920-00-152-2265	5704603	19207	PARTS KIT ENGINE. SCREW ASSY POINTS SET HOLDER SPRING SCREW CLAMP LEAD BRACKET CAPACITOR WASHER LOCKWASHER SCREW CLIP	EA EA EA EA EA EA EA EA EA	
35 35 35 35 35 35 35 35 35 35 35 35	1 2 3 4 5 6 7 8 9	PAOZZ	2920-01-060-0956	5704857	19207	KIT, SOLID STATE.  CUAGE ROTOR CLIP MODULE FRIGGER WHEEL CLAMP PACKING (O RING) ROTOR SPRING CLIP CONTROL MODULE	EA EA EA EA EA EA EA	
34 34 34 34 34 34 34	20 21 22 23 32	PAOZZ	2920-00-152-2264	5704602	19207	REPLACEMENT KIT, COIL, IGNITION SCREW CLAMP LEAD COIL CAPACITOR WIRING INSTRUCTIONS	EA EA EA EA	
					· /			
						75		

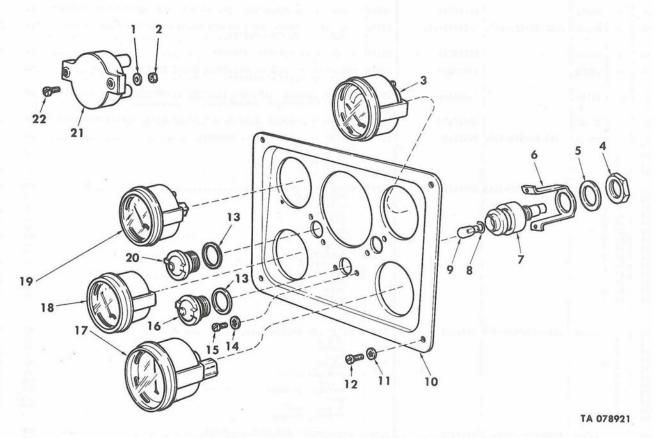


Figure 36. Instrument Panel and Related Parts.

(1)		(2)	(3)	(4)	(5)	TM9-2320-218-20P	(7)	(
ustr a) iG	(b) ITEM	0140	FEDERAL	PART		DESCRIPTION		0
).	NO.	CODE	STOCK NUMBER	NUMBER	FSCM	USABLE ON CODE	U/M	
						GROUP 0607 INSTRUMENT PANEL		
6	1	PAOZZ	5310-00-045-3299	7347734	19207	WASHER LOCK-FOR 8 SCREW SIZE-CIRCUIT BREAKER ATTACHING	EA	
6	2	PAOZZ	5310-00-934-9757	MS35649-282	96906	NUT PLAIN HEXAGON-8 32UNC28-CIRCUIT BREAKER ATTACHING	EA	
6	3	PAOZZ	6625-00-321-6365	MS 24532-2	81349	METER ARBITRARY SCALE-GENERATOR BATTERY INDICATING	EA	
6	4	PAOZZ	5975-30-588-0387	7358e24	19207	NUT INDICATOR LIGHT	EA	
6	5	PAOZZ	5310-00-197-4508	7358625	19207	WASHER INDICATOR LIGHT	ΕA	
6	6	PAGZZ	5340-00-119-3900	7358623	19207	BRACKET INDICATORLIGHTMOUNTING	EA	
6	7	XBOZZ		7358620	19207	BODY INDICATOR LIGHT	EA	
6	8	PAOZZ	5330-00-143-7002	11605388	19207	GASKET RUBBER INDICATOR LIGHT	EA	
6	9	PAUZZ	6240-33-266-9940	8743027	19207	LAMP INCANDESCENT-HEADLIGHT HIGH BEAM INDICATOR	EA	
6	10	PAOZZ	2540-00-150-7503	8754669-1	19207	PLATE INSTRUMENT PANEL	EA	
5	11	PAOZZ	5310-00-550-1130	MS35333-40	96906	WASHER LOCK-FOR 1-4 SCREW SIZE-INSTRUMENT PANEL MOUNTING	EA	
6	12	PAOZZ	5305-00-988-1723	MS 35206-279	96906	SCREW MACHINE 1-4 24UNCZAX1-ZIN-INSTRUMENT PANEL MOUNTING	EA	
6	13	PAOZZ	5330-30-297-6329	7358626	19207	PACKING PREFURMED INSTRUMENT PANEL LENS	EA	
6	14	PAOZZ	5310-00-559-0070	MS 35333-38	96906	WASHEP, LOCK TO ATTACH WARNING LIGHT SOCKET, DUAL BRAKE	EA	
6	15	PAUZZ	5305-00-984-6189	MS 35206-241	96906	SCREW MACHINE-8 32UNC2AX1-4IN-HIGH BEAM INDICATOR LIGHT 2- INSTRUM™NT PANEL LIGHTS 4	EΑ	
5	16	PAOZZ	6210-00-299-5564	7358622	19207	LENS INDICATOR LIGHT	EA	
6	17	PAOZZ	6685-00-936-2139	7954511	19207	INDICATOR TEMPERATURE-ELECTRICAL RESISTANCE	EA	
6	18	PAUZZ	6620-00-938-8212	MS 24541-2	96906	INDICATOR PRESSURE-OIL	EA	
6	19	PAOZZ	6680-00-933-3600	7728852	19207	INDICATOR LIQUID QUANTITY-FUEL	EA	
6	20	PAOZZ	6210-30-337-7345	7358621	19207	LENS INSTRUMENT PANEL LIGHT	EA	
6	21	PAOZZ	5925-20-026-4767	M13516-1-1	81349	CIPCUIT BREAKER 28 VOLT DC, TYPE 1, GRADE A, CLASS 1, 15 AMP, INSTRUMENT PANEL	EA	
6	22	PAOZZ	5305-00-984-6195	MS35206-247	96906	SCREW MACHINE-8 32UNC2AX3-4IN-CIRCUIT BREAKER ATTACHING	EA	
							-	
				2.00	<i>.</i>		F	
	VII pa							
						Angliada angliada (m. 1901)		
1						380		
						77		

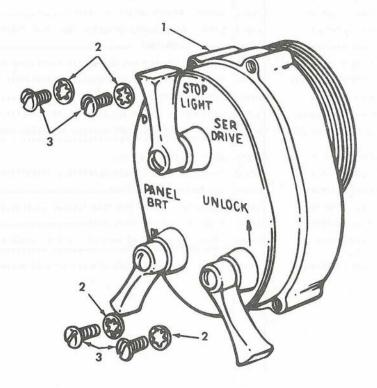


Figure 37. Light Switch Assembly.

TA 078922

(1)	ATION	(2)	(3)	(4)	(5)	TM9-2320-218-20P	(7)	(
G G	(b) ITEM NO.	SMR CODE	FEDERAL STOCK NUMBER	PART NUMBER	FSCM	DESCRIPTION	U/M	O II
				,	,	USABLE ON CODE		
37	,	04077	2500 00 207 005/			GROUP 0607 CONTINUED		
37	. 1	PAOZZ	2590-00-307-8856 5310-00-576-5752		19207 96906		EA	
	-	PAULZ			96906	WASHER LOCK-FOR 10 SCREW SIZE-TO ATTACH LIGHT SWITCH	EA	
37	3	PAOZZ	5305-00-989-7435	7521550	19207	SCREM MACHINE-10 32UNF2AX5-8IN-TO ATTACH LIGHT SWITCH ASSEMBLY	EA	
			2			<i>y</i>		
		-				, /		٠
	7				-			
			-					
		/						
			116		1.			
			10 11					
	L.,					16. 31 - 1000		
Ì			A Complete					
				a a titl	· ·			
					a property			
					231			
					1		-	
				1 / 19				
				4	1.3	1 Page		
				10.00	4.00			
				. 1				
					ME AND THE		-	
						land land	1	
		71616	8(1)					
					-			
			-		3-17	Alexandred Reposition		
						4		
						*, *		
	1		9.			, - , - , - , - , - , - , - , - , - , -	-	
						79		

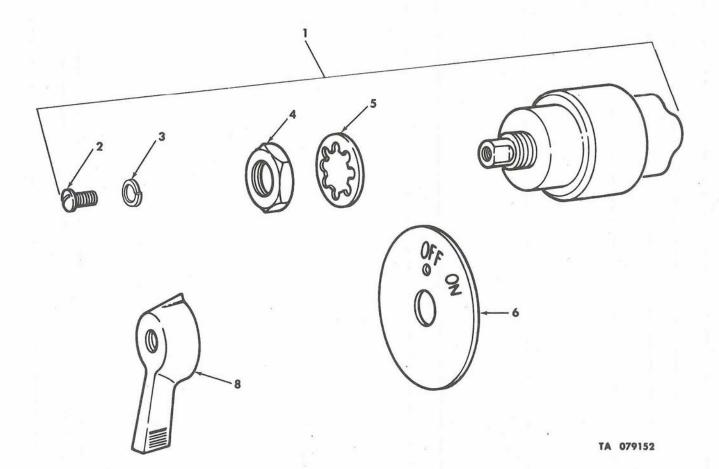


Figure 38. Ignition Switch.

(1)		(2)	(3)	(4)	(5)	(6) IM9-2320-218-20P	(7)	(8
a) IG	(b) ITEM	SMR	FEDERAL STOCK	PART		DESCRIPTION		QT IN II
0.	NO.	CODE	NUMBER	NUMBER	FSCM	USABLE ON CODE	U/M	UN
8	1	PAOZZ	5930-00-699-9438	8380699	19207	SWITCH ROTARY-28 VOLT DC-WATERPROOF-2 POSITION-10 AMP-	EA	
8	2	PAOZZ	5305-00-614-3423	MS 3526 5-43	96906	SCREW MACHINE IGNITION SWITCH LEVER	EA	
8	1 4	PAOZZ	5310-30-345-3299		96906	,	EA	
8	5		5310-00-832-6852 5310-00-194-1483		19207 96906		EA	
8	6	PAOZZ	2920-00-179-4524	8754667	19207	PLATE IGNITION SWITCH	EA	
8	7	PAOZZ	5930-00-130-5349	53 81 08 8	19207	LEVER IGNITION SMITCH	EA	
						,		
						3		
						/ - 1		
				100				
			-70			The second secon		
			1					
				1/2/				
				11.		6.7%		
						0 3-2		
			150					
						0.77		
					1			
					13	(2) days - 7"		
	100 1							
				animar i ta	3000	arted to Wards or weight		
						7		
						81		

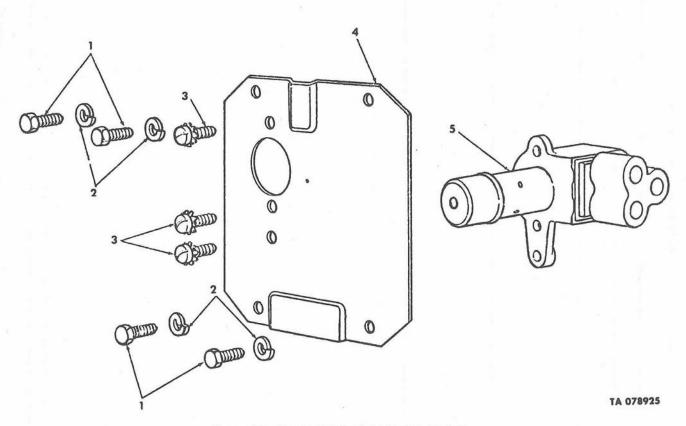


Figure 39. Headlight Beam Selecting Switch.

TM9-2320-218-20P SECTION II (1) (3) (5) (6) (7) (8) ILLUSTRATION DESCRIPTION QTY FEDERAL (a) FIG NO. ITEM NO. SMR STOCK NUMBER PART NUMBER IN UNIT FSCM U/M USABLE ON CODE GROUP 0607 CONTINUED 1 PAOZZ 5305-00-068-0505 MS90726-5 SCREW CAP HEXAGON HEAD 1-4 28UNF2AX5-8IN-TO ATTACH DIMMER SWITCH COVER 96906 39 5310-00-582-5965 11657469-3 WASHER LOCK-FOR 1-4 SCREW SIZE-TO ATTACH DIMMER SWITCH COVER 2 PAOZZ 19207 5305-00-285-5275 453019 SCREW AND WASHER HEADLIGHT DIMMER SWITCH ATTACHING..... 3 PAUZZ 21450 XBOZZ 2510-00-229-5730 7345210 COVER HEADLIGHT DIMMER SWITCH..... 1 39 19207 2590-00-801-2355 8396186 SWITCH PUSH FOOT-HEADLIGHT BEAM SELECTING .... 178,243,910,911 1 39 PAOZZ 19207 83

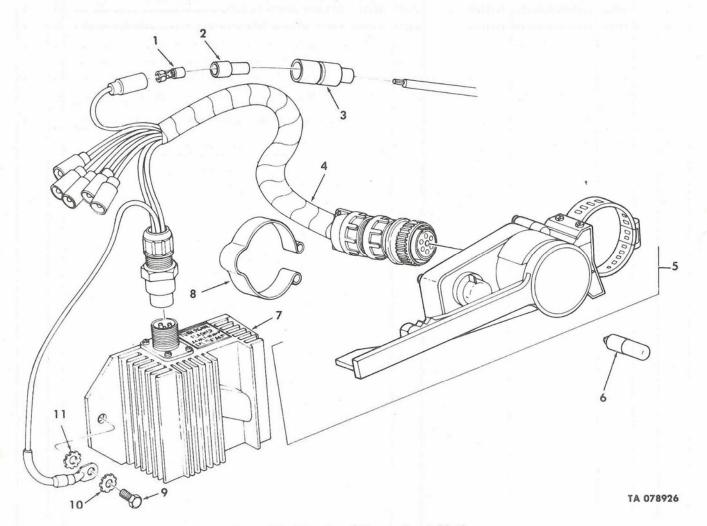


Figure 40. Directional Control and Flasher.

(1)		SECTION (2)	(3)	(4)	(5)	(6) TM9-2320-218-20P	(7)	(8)
	ATION	1-7	1-7	1.7	(0)		100	
a) IG O.	(b) ITEM NO.	SMR CODE	FEDERAL STOCK NUMBER	PART NUMBER	FSCM	DESCRIPTION		QT INC
-	NO.	0000	NOMBER	NOMBER	FSCM	USABLE ON CODE	U/M	UN
40	1	PAOZZ	5940-30-399-6676	8338544	19207	GROUP 0608 MISCELLANEOUS ITEMS, ELECTRICAL TERMINAL P/O KIT SOLID STATE TURN SIGNAL WITH HAZARD WARNING	_	
40		PAOZZ	5970-00-833-8562		19207	TERMINAL P/O KIT SOLID STATE TURN SIGNAL WITH HAZARD WARNING  - SLFEV F TURN SIGNAL	EA	
40		PAOZZ	5935-00-833-8561	8338561	19207	SHELL TURN SIGNAL	EA	
40	4	PAOZZ	2590-00-308-2781	11630528	19207	CABLE ASSEMBLY P/O KIT, SOLID STATE TURN SIGNAL WITH HAZARD WARNING.	EA	
40	5	PAOZZ	6220-00-808-6072	11613632-1	19207	.CONTROL ASSEMBLY DIRECTIONAL SIGNAL WITH HAZARD WARNING	EA	
40	6	PAOZZ	6240-00-419-3185	MS 25 23 1-1873	96906	LAMP INCANDESCENT-DIRECTIONAL CONTROL HANDLE	EA	
40	7	PAOZZ	5945-00-789-3706	11 61 36 31	19207	.FLASHER SOLID STATE DIRECTIONAL CONTROL SIGNAL	EA	
40		PAOZZ	5340-00-168-7179		19207	CLIP TURN SIGNAL CABLE RETAINING	EA	
40	9	PAOZZ	5305-00-225-3838	MS 90725-4	96906	SCREW CAP HEXAGON HEAD 1-4 20UNC2AX9-16IN-TO ATTACH FLASHER. B30,831,832	EA	
40	10	PAUZZ	5310-00-209-0786	MS35335-33	96906	WASHER LOCK-FOR 1-4 SCREW SIZE-TD ATTACH FLASHERB30,B31 B32	EA	
40	11	PAOZZ	5310-00-080-9786	MS45904-60	96906	.WASHER LCCK-FOR 10 SCREW SIZE-FLASHER AND CABLE GROUND ATTACHING	EA	
			11 47					
1	- 1							
			27.44					
		- 11						
					17 1			
	200							
			gir'		198			
		-						
					-			
	- 1							
			-					À
						name to the super		
			-					
			-					
						85		

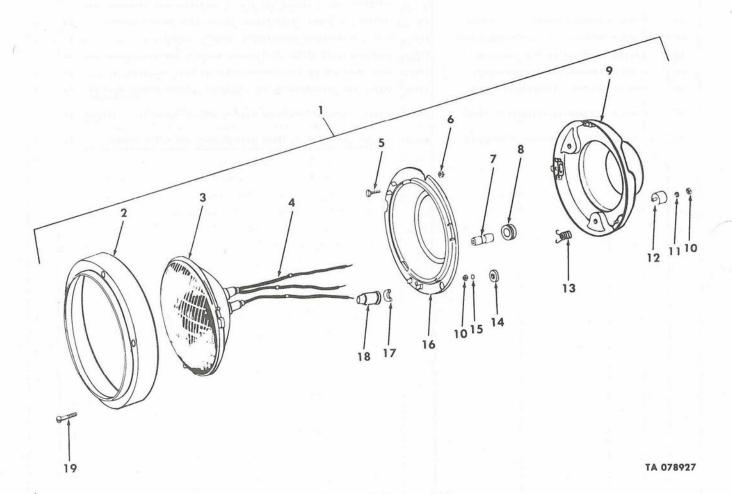


Figure 41. Headlight Assembly.

(1)		(2)	(3)	(4)	(5)	(6) TM9-2320-218-20P	(7)	
USTR a)	(b)		FEDERAL	. 7		DESCRIPTION		1
IG O.	ITEM NO.	SMR	STOCK NUMBER	PART	FROM			
0.	NO.	CODE	NUMBER	NUMBER	FSCM	USABLE ON CODE	U/M	-
						GROUP 0609 LIGHTS		
41	1	PAOZZ	6220-33-578-9045	8741462	19207	HEADLIGHT ASSEMBLY BODY	EA	
41	2	PAOZZ	5365-00-832-5650	8741446	19207	.RING RETAINING HEADLIGHTLAMP	EA	
41	3	PAOZZ	6240-00-686-4168	8741491	19207	.LAMP INCANDESCENT HEADLIGHT SEALED BEAM	EA	l
41	4	PAOZZ	9905-00-752-4649	MS 39020-1	96906	.BAND MARKER-HEADLIGHT CABLES	EA	
41	5	PAOZZ	5305-00-353-0969	7538146	19207	SCREW HEADLAMP ASSEMBLY	EA	
61	6	PAOZZ	5310-00-241-6921	8741435	19207	.NUT HEADLAMP ASSEMBLY	EA	
41	7	PAOZZ	5935-00-807-4109	8741492	19207	.CONNECTOR HEADLAMP ASSEMBLY	EA	
1	8	PAOZZ	5325-00-088-6147	8741442	19207	GROMMET HEADLIGHT ASSEMBLY BLACKOUT	EA	
+1	9	PAOZZ	6220-00-443-0589	8741461	19207	.HOUSING HEADLIGHT ASSEMBLY	EA	
41	10	PACZZ	5310-00-768-0319	MS51968-2	96906	.NUT PLAIN HEXAGON 1-4 28UNF28-HEADLIGHT ASSEMBLY ATTACHING.	EA	
1	11	PAOZZ	5310-00-821-6269	MS35334-19	96906	.WASHER LOCK-FOR 1-4 SCREW SIZE-HEADLIGHT ASSEMBLY ATTACHING	EA	
1	12	PAOZZ	5340-00-182-3726	8741441	19207	.MOUNT HEADLAMP ASSEMBLY	EA	
1	13	PAOZZ	5360-00-526-5530	8741443	19207	SPRING LAMP ADJUSTING	EA	
1	14	PAOZZ	5310-00-463-0268	5310615	19207	.WASHER HEADLAMP ASSEMBLY	EA	
-1		PAOZZ	5310-00-582-5965		19207	.WASHER LOCK-FOR 1-4 SCREW SIZE-HEADLIGHT MOUNT ATTACHING	EA	
		PAOZZ	6220-00-998-6142		19207	RING ASSEMBLY HEADLAMP ASSEMBLY		
1		PAOZZ	5310-00-833-8567		19207		EA	
1		PAOZZ				.WASHER SLOTTED TERMINAL RETAINING	EA	
			5935-30-572-9180		19207	SHELL SHIELD REAR COMPOSITE LIGHT	EA	
1	19	PAOZZ	5305-00-832-5743	8741437	19207	SCREW, EXTERNALLY HEADLIGHTRING RETAINING	EA	
		4.	Y 6				13	
			1 37					
			1.0					
					21			
	1		1 1 20		No.			
	-							
	- 19							
	-							
						87		

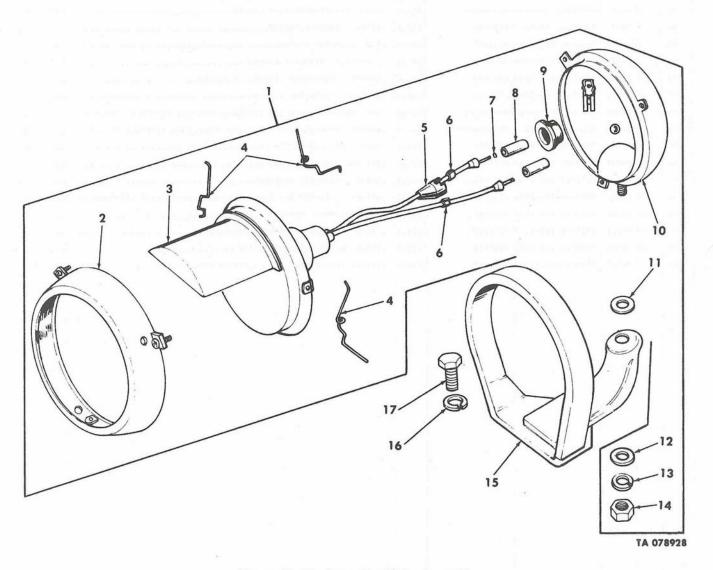


Figure 42. Blackout Headlight Assembly.

(1)	Section 1	(2)	(3)	(4)	(5)	(6)	(7)	(8
USTR/	(b)		FEDERAL			DESCRIPTION		Q
IG 10.	NO.	SMR	STOCK NUMBER	PART NUMBER	FSCM	USABLE ON CODE	U/M	U
42	1	PAODZ	6220-30-578-9046	9747999	19207	GROUP 0609 CONTINUED  HEADLIGHT ASSEMBLY BLACKDUT-24 VOLT-WATER PRODF	EA	
42		PAOZZ	6220-00-595-1107		19207	.DOOR ASSEMBLY BLACKOUT HEADLIGHT	EA	
42		PAGZZ	6220-00-819-7028		19207	.LAMP UNIT BLACKOUT HEADLIGHT, SEALED, SHIELDED	EA	
42	4	PAOZZ	6620-00-693-4175	7320711	19207	SPRING: LAMP UNIT RETAINING	EA	
42	5	PAOZZ	5935-30-572-9180	8338566	19207	.SHELL SHIELD BLACKOUT HEADLIGHT	EA	
42	6	PAOZZ	9905-00-752-4649	MS 39020-1	96906	.BAND MARKER-BLACKOUT HEADLIGHT CABLE	EA	
42	7	PAOZZ	5310-00-833-8567	8338567	19207	.WASHER SLOTTED TERMINAL RETAINING BLACKOUT HEADLIGHT	EA	
42		PAOZZ	5935-00-807-4109		19207	.CONNECTOR HEADLIGHT ASSEMBLY BLACKOUT	EA	
42		PAOZZ	5325-30-088-6147		19207	GROMMET HEADLAMP ASSEMBLY	EA	
42		PAOZZ	5310-33-361-1258		19207	BODY ASSEMBLY HEADLIGHT BLACKOUT	EA	
42		PAUZZ	5310-00-350-2655		19207	-WASHER LOCK-FOR 3-8 SCREW SIZE-BLACKOUT HEADLIGHT ATTACHING -WASHER BLACKOUT HEADLIGHT ATTACHING	EA	
42	90000	PAOZZ	5310-00-637-9541		96906	.WASHER LOCK-FOR 3-8 SCREW SIZE-BLACKOUT HEADLIGHT ATTACHING	EA	
42	14	PAGZZ	5310-00-732-0558	MS51967-8	96906	NUT, PLAIN, HEXAGON BLACKOUT HEADLIGHT ATTACHING	EA	
42	15	PAOZZ	2510-00-177-9177	8754200	19207	SUPPORT ASSEMBLY BLACKOUT HEADLIGHT	EA	
42	16	PAOZZ	5310-00-514-6674	AN9368516	88044	WASHER LOCK-FOR 5-16 SCREW SIZE-BLACKOUT HEADLIGHT SUPPORT	EA	
42	17	PAOZZ	5306-00-225-9084	MS 90726-29	96906	BOLT MACHINE 5-16 24UNF2AX1-2IN-BLACKOUT HEADLIGHT SUPPORT	EA	
					2	ATTACHING		
					5.			
			SECTION S					
			Section 1		200			
		1.7						
	8.7						1	
			1 1 1 1 1 1 1					
					100			
		J IQ.SU						

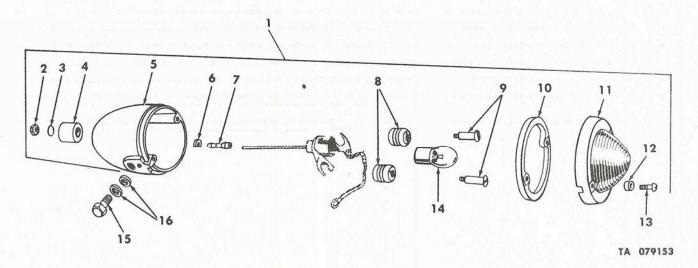


Figure 43. Turn Signal Light Assembly (M151, M151A1, M151A1C, and M718).

(1)		(2)	(3)	(4)	(5)	(6)	(7)	(8
JSTRA	ATION					DESCRIPTION		Q
G O.	(b) ITEM NO.	SMR CODE	FEDERAL STOCK NUMBER	PART NUMBER	FSCM	USABLE ON CODE	U/M	II IN
-						USABLE ON CODE		
		- 13				GROUP 0609 CONTINUED		
3	1	PAOZZ	6220-00-788-5887	8712357	19207	LIGHT ASSEMBLY FRONT TURN SIGNAL AMBER178,243,910,911	ΕA	
3	2	PAOZZ	5310-00-720-8208	86 87 08 4	19207	.NUT TURN SIGNAL LIGHT ASSEMBLY178,243,910,911	EA	
3	3	PAOZZ	5970-00-781-9861	8386475	19207	.WASHER TURN SIGNAL LIGHT ASSEMBLY178,243,910,911	EA	
3	4	PAOZZ	6220-00-906-0159	7982399	19207	.SHELL FEMALE TURN SIGNAL LIGHT ASSEMBLY178,243,910,911	EA	
3	5	PAOZZ	6220-00-433-5966	8741650	19207	.BODY TURN SIGNAL LIGHT ASSEMBLY178,243,910,911	EΑ	
3	6	PAOZZ	5310-00-781-9862	8386476	19207	.WASHER TURN SIGNAL LIGHT ASSEMBLY178,243,910,911	EA	
3	7	PAOZZ	5940-00-867-5245	83 86477	19207	.TERMINAL TURN SIGNAL LIGHT ASSEMBLY178,243,910,911	EA	
3	8	PAUZZ	5325-00-623-0928	7064900	19207	•INSULATOR TURN SIGNAL LIGHT ASSEMBLY ••••••178,243,910,911	EΑ	
3	9	PAOZZ	5305-00-633-0785	8335233	19207	SCREW TURN SIGNAL LIGHT ASSEMBLY178,243,910,911	EA	
3	10	KFOZZ		11598926	19207	-GASKET LENS TURN SIGNAL PART OF KIT P/N 5703310178 243,910,911	EA	
3	11	KFOZZ		11598925	1 92 07	*LENS TURN SIGNAL PART OF KIT P/N 5703310*****178,243,910	EΑ	
3	12	KFOZZ		11598927	19207	-WASHER TURN SIGNAL PART OF KIT P/N 5703310178,243 910,911	EA	
3	13	KFOZZ		8712360	19207	•SCREW TURN SIGNAL PART OF KIT P/N 5703310178,243,910 911	EΑ	
3	14	PAOZZ	6240-00-044-6914	446914	19207	LAMP INCANDESCENT-TURN SIGNAL LIGHT	EA	
3	15	PAOZZ	5305-30-225-9082	MS90726-27	96906	BOLT MACHINE 5-16 24UNF2AX3-8IN-TURN SIGNAL LIGHT MOUNTING 178,243,910,911	EΑ	
3	16	PAOZZ	5310-00-514-6674	AN9368516	88044	WASHER LOCK-FOR 5-16 SCREW SIZE-TURN SIGNAL LIGHT MOUNTING 178,243,910,911	ΕA	
			T. D. J. PAG.					
			L 10.00					
	- 1							
					96 2			
			S 0.17 0					
								-
					1 50			
			PER STATE OF					
							1	

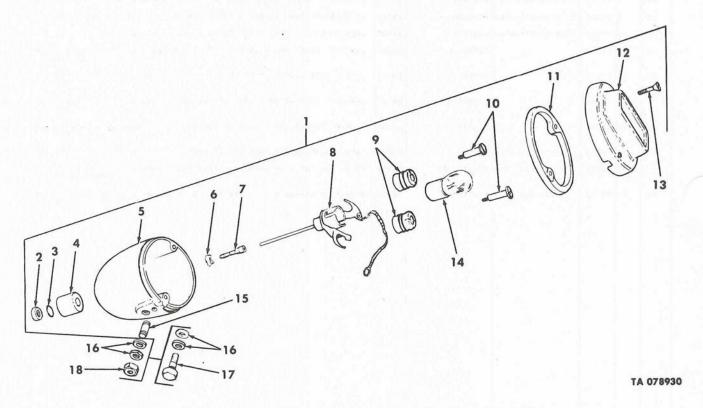


Figure 44. Blackout Marker Light and Rear Stoplight Assemblies. (M151, M151A1, M151A1C, and M718).

(1		SECTION (2)	(3)	(4)	(5)	(6) TM9-2320-218-20P	(7)	Т
(a) IG	(b) ITEM	SMR	FEDERAL STOCK	PART		DESCRIPTION		
0.	NO.	CODE	NUMBER	NUMBER	FSCM	USABLE ON CODE	U/M	
			5 3 4 8			GROUP 0609 CONTINUED		
44	1	PAOZZ	6220-30-670-7692	8741644	19207	LIGHT MARKER-CLEARANCE-BLACKOUT-FRONT	EA	
44	1	ZCOA9	6220-30-846-9745	8741645	19207	LIGHT BLACKOUT-STOP	EA	
44	2	PAOZZ	5310-00-720-8208	8687084	19207	.NUT LAMP ASSEMBLY BLACKOUT	EA	
44	3	PAOZZ	5970-00-781-9861	8386475	19207	-WASHER LAMP ASSEMBLY BLACKOUT	EA	
44	4	PAOZZ	6220-00-906-0159	7982399	19207	.SHELL LAMP ASSEMBLY BLACKOUT	EA	
44		PAOZZ	6220-00-433-5966	8741650	19207	.BODY LAMP ASSEMBLY BLACKOUT	EA	
44		PAGZZ	5310-00-781-9862	8386476	19207	.WASHER LAMP ASSEMBLY BLACKOUT	EA	
44		PAUZZ	5940-00-667-5245		19207	.TERMINAL LAMP ASSEMBLY BLACKOUT	EA	
44	8		6250-00-741-5451		19207	SOCKET AND LAMP ASSEMBLY BLACKOUT178,243,910,911	EA	
44		PAOZZ	5325-00-623-0928		19207	INSULATOR LAMP ASSEMBLY BLACKOUT178,243,910,911	EA	
44	2772	PAOZZ	5305-00-633-0785		19207	SCREW LAMP ASSEMBLY BLACKOUT178,243,910,911	EA	
44	5.55	PAOZZ	5330-00-578-9047		19207	GASKET FRONT MARKER LIGHT BLACKOUT STOP178,243,910,911	EA	١
44		PAOZZ	6220-00-792-8288		19207	DOOR ASSEMBLY FRONT MARKER LIGHT178,243,910,911	EA	
44		PAOZZ	6220-30-775-2384		19207	DOOR ASSEMBLY BLACKOUT STOPLIGHT178,243,910,911	EA	
**	13	PAULZ	5305-30-764-0070	M331939-46	96906	SCREM MACHINE FRONT MARKER LIGHT AND BLACKOUT STOPLIGHT DOORS	EA	
44		PADZZ	6240-30-019-0877		19207	LAMP INCANDESCENT-FRONT MARKER LIGHT	EA	
44	15	PAOZZ	5307-00-206-2604	7528480	19207	.STUD FRONT MARKER LIGHT	EA	
44	16	PAOZZ	5310-00-514-6674	AN936B516	88044	-WASHER LOCK-FOR 5-16 SCREW SIZE-FRONT MARKER LIGHT178 243.910.911	EA	
44	17	PAOZZ	5306-00-225-9084	MS90726-29	96906	BOLT MACHINE 5-16 24UNF2AX1-2IN-BLACKOUT STOPLIGHT MOUNTING 178,243,910,911	EA	
44	18	PAOZZ	5310-00-880-7746	MS 51968-5	96906	NUT PLAIN HEXAGON 5-16 24UNF28-FRONT MARKER LIGHT MOUNTING. 178,243,910,911	EA	
			The Alberta					
			4 9 6 7					
		- 1	275-0					
			3 6		9/			
			US WILLIAM					
		7	193 Ve 1					
			778.7					
		111						
	-							
			- 157 1					
			Y 10 100 110					
						93		
- 1							1	

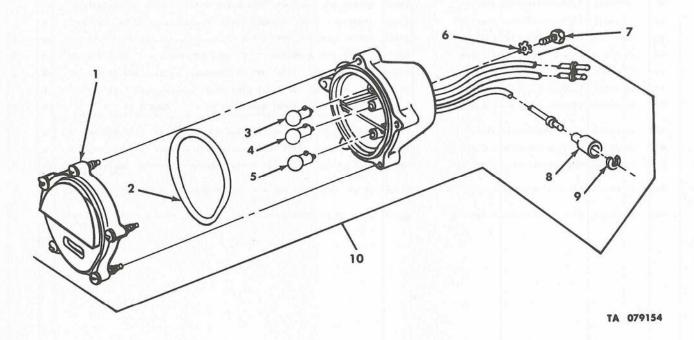
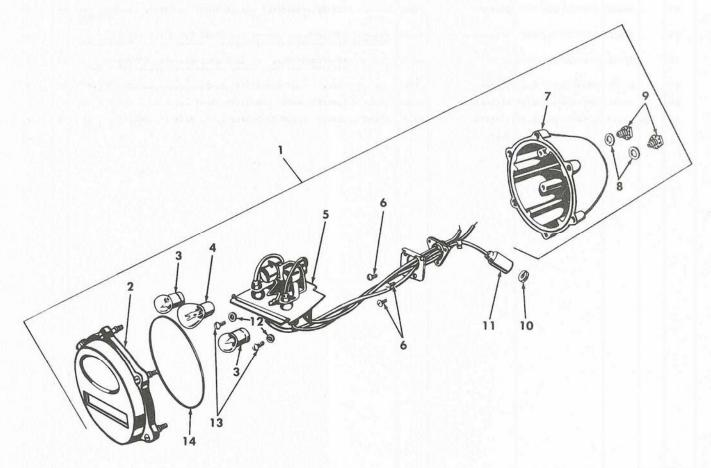


Figure 45. Front Composite Light — Turn, Park and Marker (M151A2, M825, and M718A1).

(1)		(2)	(3)	(4)	(5)	TM9-2320-218-20P	(7)	(8
(a) FIG	(b) ITEM	SMR	FEDERAL STOCK	PART		DESCRIPTION		O'
NO.	NO.	CODE	NUMBER	NUMBER	FSCM	USABLE ON CODE	U/M	U
						GROUP 0609 CONTINUED		
45	1	PAOZZ	6220-00-179-4325	11639546	19207	.DOOR AND LENS COMPOSITE LIGHT FRONT	EA	
45	2	PAOZZ	5330-00-463-0200	11639519-1	19207	-SEAL PREFORMED DOOR AND LENS	EA	
45	3	PAOZZ	6240-00-019-3093	193093	19207	-LAMP INCANDESCENT-FRONT PARK-FRONT COMPOSITE LIGHT830 831,832	EA	
•5	4	PAOZZ	6240-00-044-6914	446914	19207	.LAMP INCANDESCENT-FRONT TURN-FRONT COMPOSITE LIGHT830 831,832	EA	
5	5	PAOZZ	6240-30-019-0877	190877	19207	*LAMP INCANDESCENT-FRONT MARKER-FRONT COMPOSITE LIGHT***830	EA	
-5	6	PAOZZ	5310-00-061-1258	MS 45904-76	96906	WASHER LOCK-FOR 3-8 SCREW SIZE-FRONT COMPOSITE LIGHT ATTACHING	EA	
5	7	PAOZZ	5305-00-269-3208	MS 90725-57	96906	SCREW CAP HEXAGON HEAD 3-8 16UNC2AX5-8IN-REAR COMPOSITE LIGHT ATTACHING	EA	
5	8	PAOZZ	5935-00-572-9180	8338566	19207	.SHELL SHIELD FRONT COMPOSITE LIGHT830,831,832	EA	
5	9	PAOZZ	5310-00-833-8567	8338567	19207	.WASHER SLOTTED FRONT COMPOSITE LIGHT	EA	
.5	10	PAOZZ	6220-00-880-1624	11614156	19207	LIGHT ASSEMBLY FRONT COMPOSITE TURN PARK AND MARKER830	EA	
						95		



TA 078932

Figure 46. Stoplight-Taillight Assembly (M151, M151A1, M151A1C, and M718).

(1		SECTION (2)	(3)	(4)	(5)	TM9-2320-218-20P	(7)	(8
a) IG	(b)	SMR	FEDERAL STOCK	PART		DESCRIPTION		0 11
0.	NO.	CODE	NUMBER	NUMBER	FSCM	USABLE ON CODE	U/M	
						GROUP 0609 CONTINUED		
6	1	PAOZZ	6220-00-569-5623	83 78 78 5	19207	STOPLIGHT-TAILLIGHT VEHICULAR-24 VOLT178,243,910,911	EA	
+6	2	PAOZZ	6220-00-752-6020	7526020	19207	.DOOR ASSEMBLY STOPLIGHT TAILLIGHT178,243,910,911	EΑ	
46	3	PAOZZ	6240-00-019-0877	190877	19207	.LAMP INCANDESCENT-SERVICE TAIL178,243,910,911	EA	
+6	4	PAOZZ	6240-00-044-6914	446914	19207	.LAMP INCANDESCENT-SERVICE STOPLIGHT178,243,910,911	EA	
6	5	PAOZZ	2590-00-593-3452	8378661	19207	-SOCKET AND WIRING TAILLIGHT	EA	
6	6	PAOZZ	5305-00-984-6191	MS35206-243	96906	SCREW MACHINE-8 32UNC2AX3-8IN-STOPLIGHT TAILLIGHT SOCKET AND WIRING ASSEMBLY ATTACHING	EA	
6	7	PAOZZ	6220-00-368-4945	7525997	19207	BODY, HEADLIGHT STOPLIGH, TAIL LIGHT178,243,910,911	EA	
6	8	PAOZZ	5310-00-627-6128	7357953	19207	WASHER LOCK-FOR 3-8 SCREW SIZE-TO ATTACH STOPLIGHT- TAILLIGHT ASSEMBLY	EA	
6	9	PAOZZ	5305-00-269-3208	MS90725-57	96906	SCOREW CAP HEXAGON HEAD 3-8 16UNC2AX5-8IN-TO ATTACH STOPLIGHT-TAILLIGHT ASSEMBLY178,243,910,911	EA	
6	10	PAOZZ	5310-00-833-8567	8338567	19207	-WASHER SLOTTED REAR COMPOSITE LIGHT178,243,910,911	EA	
6	11	PAOZZ	5935-00-572-9180	8338566	19207	•SHELL SHIELD HEADLIGHT178,243,910,911	EA	
6	12	PAOZZ	5310-00-045-3299	7347734	19207	-WASHER LOCK-FOR 8 SCREW SIZE-STOPLIGHT TAILLIGHT SOCKET AND WIRING ASSEMBLY ATTACHING	EA	
6	13	PAOZZ	5305-00-889-3002	MS 35206-242	96906	SCREW MACHINE-8 32UNC2AX5-16IN-STOPLIGHT TAILLIGHT SOCKET AND WIRING ASSEMBLY ATTACHING	EA	
6	14	PAOZZ	5330-00-297-7106	7320658	19207	.PACKING PREFORMED STOPLIGHT TAILLIGHT178,243,910,911	EA	
			X				1	
			194		78 78%			
								-
					nd s			
					7			1
			11.7	1.000				
					315			
					100			
							1	
					1 18			
			* yr			97		

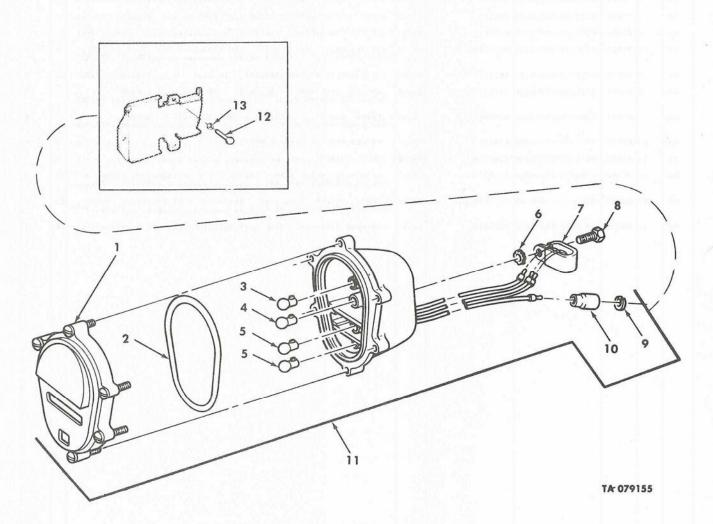


Figure 47. Rear Composite Light — Tail, Stop, Turn, and Marker (M151A2, M825, and M718A1).

(1)		(2)	(3)	(4)	(5)	TM9-2320-218-20P	(7)	/01
	number of the	(2)	(3)	(4)	(5)	(6)	(1)	(8)
a) IG	(b) ITEM	SMR	FEDERAL STOCK	PART		DESCRIPTION		QT IN
0.	NO.	CODE	NUMBER	NUMBER	FSCM	USABLE ON CODE	U/M	UN
						GROUP 0609 CONTINUED		
47	1	PAOZZ	6220-00-179-4324		19207	.DOOR AND LENS COMPOSITE LIGHT REAR	EA	
7		PAOZZ	5330-00-462-0907 6240-00-019-3093		19207	-SEAL PREFORMED DOOR AND LENS	EA	
	- 57					B32		
7		PAOZZ	6240-00-044-6914 6240-00-019-0877		19207	-LAMP INCANDESCENT-TURN-REAR COMPOSITE LIGHTB30,B31,B32  -LAMP INCANDESCENT-STOP AND MARKER-REAR COMPOSITE LIGHT	EA	
7		PAOZZ	5310-00-061-1258		96906	B30,B31,B32  *WASHER LOCK-FOR 3-8 SCREW SIZE-REAR COMPOSITE LIGHT	EA	
						ATTACH ING		
7	1	PAOZZ	5340-00-833-8476	W251333-155	96906	.CLAMP LOOP-REAR COMPOSITE LIGHT WIRE RETAININGB30,831 B32	EA	
7	В	PAOZZ	5305-00-269-3208	MS90725-57	96906	SCREW CAP HEXAGON HEAD 3-8 16UNC2AX5-8IN-FRONT COMPOSITE	EA	
7		PAUZZ	5310-00-833-8567		19207	-WASHER SLOTTED STOPLIGHT TAILLIGHT178,243,910,911	EA	
7	10	PAOZZ	5935-00-572-9180	83 3856 6	19207	-SHELL SHIELD STOPLIGHT TAILLIGHT	EA	
7	11	PAOZZ	6220-00-880-1625	11614157	19207	LIGHT ASSEMBLY REAR COMPOSITE TAIL STOP TURN AND MARKER 830,831,832	EA	
7	12	PAOZZ	5305-00-068-0502	MS90725	96906	SCREW, CAP, HEXAGON HEAD 1/4-200UNC-2A X 3/4 IN LG TO ATTACH REAR COMPOSITE LIGHT CABLE GUARD	EA	
7	13	PAOZZ	5310-00-582-5965	11657489-3	19207	WASHER,LOCK FOR 1/4 IN SCREW SIZE TO ATTACH REAR COMPOSITE LIGHT CABLE GUARD	EA	
3 3 3 3 3	10 11 12 13	PAOZZ	2540-00-930-2044	5703310	19207	PARTS KIT TURN SIGNAL LENS	EA EA EA	
	64							
			47.0					
					P			
	10				74			
			10 14					
			17 14,50					
14								
					e kiptor			
			7 1 - 7 1					
- 1						99		

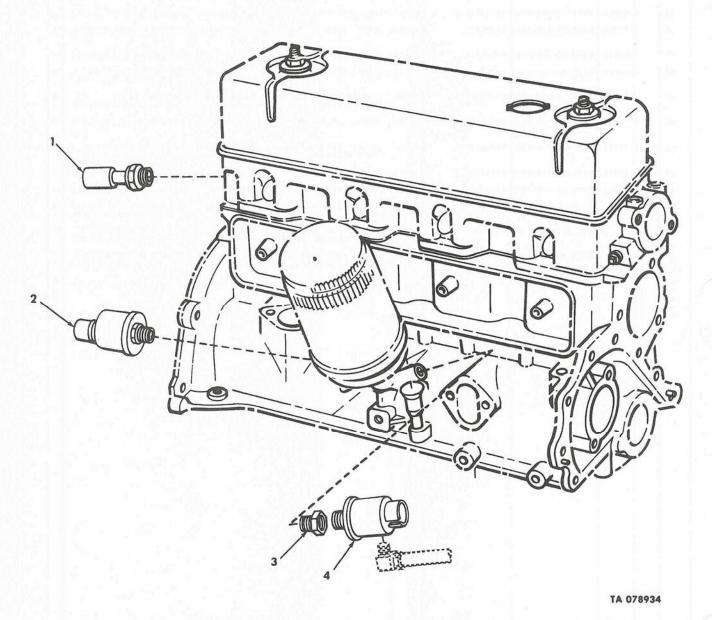


Figure 48. Oil Pressure Switch and Temperature Transmitter.

TM9-2320-218-20P (3) (4) (5) (6) (8) ILLUSTRATION DESCRIPTION QTY (a) FIG FEDERAL INC IN UNIT (b) ITEM SMR STOCK PART NUMBER FSCM NO. NO. U/M USABLE ON CODE GROUP 0610 SENDING UNITS AND WARNING SWITC HES 48 PAOZZ 6685-30-314-5271 7389566 19207 TRANSMITTER TEMPERATURE-ELECTRICAL RESISTANCE..... PADZZ 6620-00-814-4770 8376490 48 19207 TRANSMITTER PRESSURE-OIL..... 48 PAOZZ 4730-00-529-1487 441MAM1 05415 48 PAOZZ 5930-00-771-8119 10874979 19207 101

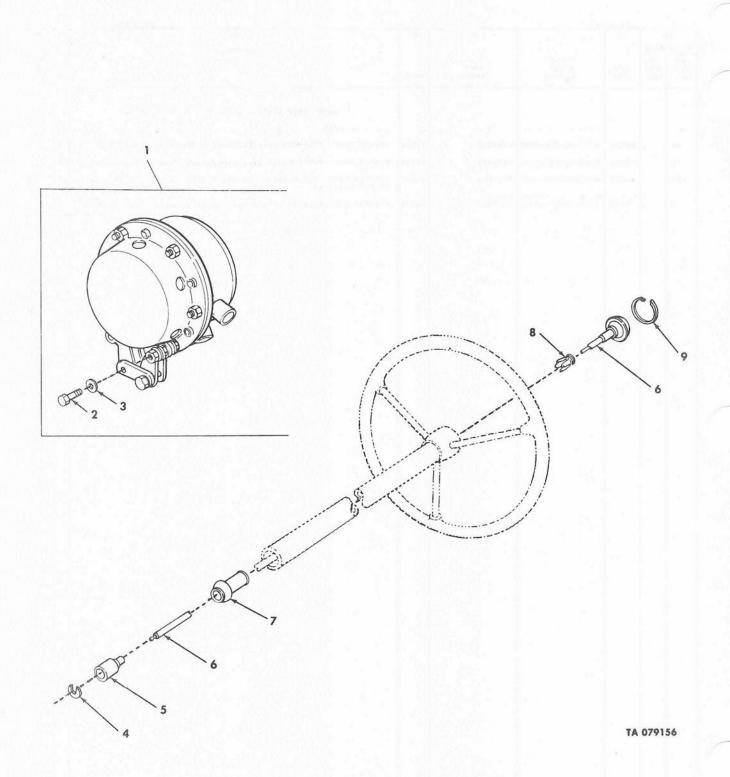


Figure 49. Horn, Switch and Related Parts.

(a) (b) SMR STOCK SMR NO. CODE STOCK NUMBER STOCK NUMBER FSCM STOCK NUMBER STOCK NU		1	(1)		(2)	(3)	(4)	(5)	TM9-2320-218-20P	(7)	(8)
49 1 PAOZZ 2590-00-678-6140 MS51074-1 96906 HORN ASSEMBLY ELECTRICAL	1 PADZZ 2590-30-678-6140 MS51074-1 96906 MS90726-6 95906 SCREW,CAP HEXAGON HEAD 1/4-28UNF-2A X 3/4 IN LO HORN' MOUNTING EA	99 1 PACIZ 2590-30-678-6140 MS51074-1 96906 MORN ASSEMBLY ELECTRICAL	(a) FIG	(b) ITEM		STOCK		FSCM		U/M	Q IN I
49 8 BUSHING RING EA			49 49 49 49 49 49 49 49 49 49	2 3 4 5 6 7 8	PAOZZ PAOZZ PAOZZ KFOZZ KFOZZ KFOZZ KFOZZ KFOZZ KFOZZ	5305-00-068-0506 5310-00-550-1130 5310-00-595-7044 5935-00-695-9077	MS90726-6 MS35333-40 8338573 8338572 10921898 10885154 8754125	96906 96906 19207 19207 19207 19207 19207	GROUP 0611 HORN  HORN ASSEMBLY ELECTRICAL  SCREW, CAP HEXAGON HEAD 1/4-28UNF-2A X 3/4 IN LG HORN MOUNTING  WASHER LOCK-FOR 1-4 SCREW SIZE-HORN MOUNTING  WASHER HORN SWITCH  SHELL HORN SWITCH  GROMMET HORN SWITCH  BUSHING HORN SWITCH  PARTS KIT HORN ELECTRICAL  PARTS KIT HORN ELECTRICAL  WASHER SHELL  SWITCH  GROMMET  BUSHING  BUSHING	EA EA EA EA EAA EAA EAA EAA	

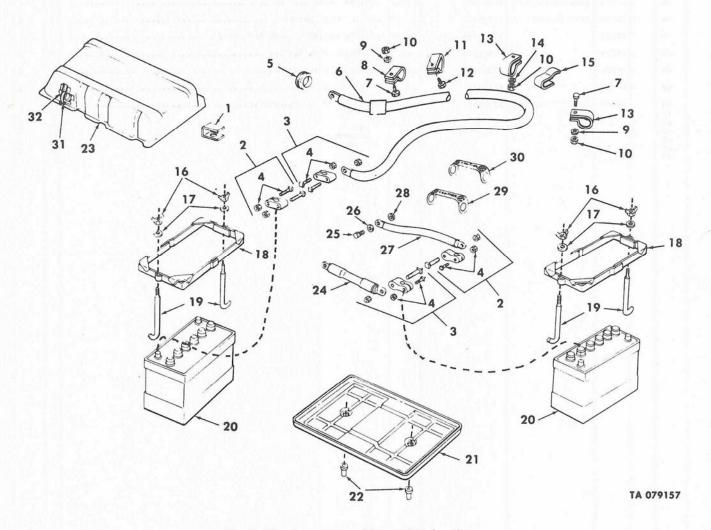


Figure 50. Batteries, Cables and Related Parts.

(1)		ECTION (2)	(3)	(4)	(5)	TM9-2320-218-20P	(7)	(8)
(1) USTR		(2)	. (0)	(4)	(0)			QT
a) IG	(b) ITEM	SMR	FEDERAL STOCK	PART	5004	DESCRIPTION	U/M	INC
0.	NO.	CODE	NUMBER	NUMBER	FSCM	USABLE ON CODE	0,,	
						GROUP 0612 BATTERIES	_	
50	1	PAOZZ	2920-00-738-6272	10942521	19207	COVER BATTERY TERMINAL	EA	
50	2	PAOZZ	5940-00-549-6583	7320533	19207	TERMINAL LUG-CLAMP TYPE-NEG-WITH BOLT AND NUT-FOR LUG TYPE CABLE TERMINAL	EA	
50	3	PAOZZ	5940-00-549-6581	MS75004-1	96906	TERMINAL LUG-CLAMP TYPE-PCS-HITH BOLT AND NUT-FOR LUG TYPE CABLE TERMINAL	EA	
50	4	PAOZZ	5306-00-058-3708	583708	21450	.BOLT MACHINE WITH NUT BATTERY TERMINAL LUG	EA	
50	5	PADZZ	5325-00-276-6091	MS35489-19	96906	GROMMET BATTERY TO STARTER SWITCH CABLE	EA	
50	6	MFOZZ		11644871-4	19207	CABLE ASSEMBLY BAT.TO STARTER SWITCH, FAB. FROM (3) BANDS 9905008414445, (2) SLEEVE(119) IN.LG 5970008996664, (2) LUGS 5940005202447, (119) IN. CABLE 6145005388219	EA	
50	7	PAOZZ	5305-00-988-1723	MS 35206-279	96906	SCREW MACHINE 1-4 20UNC2AX1-2IN-BATTERY TO STARTER SWITCH CABLE CLAMP ATTACHING	EA	
50	8	PAOZZ	5340-00-880-7497	7721422	19207	CLAMP DOUBLE CABLE BATTERY TO STARTER SWITCH TO STARTER CABLES	EA	
50	9	PAOZZ	5310-00-550-1130	MS 35333-40	96906	WASHER LOCK-FOR 1-4 SCREW SIZE-BATTERY TO STARTER SWITCH CABLE CLAMP ATTACHING	EA	
50	10	PAOZZ	5310-00-761-6882	MS51967-2	96906	NUT PLAIN HEXAGON 1-4 20UNC2B-BATTERY TO STARTER SWITCH CABLE CLAMP ATTACHING	EA	
50	11	PAOZZ	5340-00-926-5449	MS21334-28	96906	CLAMP LOOP-DOUBLE CABLE-BATTERY TO STARTER SWITCH CABLE	EA	
50	12	PAOZZ	5305-00-042-3545		24617	SCREW AND WASHER BATTERY TO STARTER SWITCH CABLE CLAMP	EA	
50	13	PAOZZ	5340-00-984-8540	MS21333-102	96906	CLAMP LOOP-BATTERY TO STARTER SWITCH CABLE	EA	
50		PAOZZ	5310-00-582-5965		96906	WASHER LOCK-FOR 1-4 SCREW SIZE-BATTERY TO STARTER SWITCH CABLE CLAMP ATTACHING	EA	
50	15	PAOZZ	5340-00-168-7178	7331197	19207	CLIP BATTERY TO STARTER SWITCH CABLE	EA	
50		PAOZZ	5310-00-842-1218		96906	NUT PLAIN HEXAGON BATTERY HOLDDOWN FRAME	EA	
50	17		5310-00-809-4058	Control of the Contro	96906	WASHER FLAT-FOR 1-4 SCREW SIZE-BATTERY HOLDDOWN FRAME	EA	
		Number	2590-00-104-4573		19207	FRAME BATTERY HOLDDOWN	EA	
50	1,000	PACZZ		1 - 1 - 1 - 1 - 1 - 1 - 1 - 1 - 1 - 1 -	19207	BOLT BATTERY HOLDDOWN	EA	
50		PAOZZ	5306-00-578-1408	100000000000000000000000000000000000000	19207		EA	
50	20	PAOFA	6140-30-037-2333	1119119	17201	BATTERY STORAGE-LEAD ACID-CHARGED-DRY-2HN-AUTOMATIC SERVICE- 12 VOLT-6 CELL-45 AMP HR RATING-10 3-16X5 1-4X8 15-16		
. 50	21	PAGZZ	6140-30-150-7507	8754760	19207	TRAY BATTERY BOX	EA	
50	22	PACZZ	2540-00-832-5654	8754761	19207	TUBING RUBBER BATTERY TRAY DRAIN	EA	
50	23	XBOZZ		8754753	19207	COVER ASSEMBLY BATTERY BOX	EA	
50	24	MFOZZ		11644871-1	19207	CABLE ASSEMBLY BATTERY TO BATTERY MFD, (3) MARKERS 9905008414445,6 IN SLEEVE 5970008996664,(2) LUGS 5940005202447, 6 IN. CABLE 6145005388219	EA	
50	25	PAOZZ	5306-00-225-9084	MS 90726-29	96906	BOLT MACHINE 5-16 24UNF2AX1-2IN-TO ATTACH BATTERY TO GROUND CABLE	EA	
50	26	PAOZZ	5310-00-514-6674	MS35335-34	96906	WASHER LOCK-FOR 5-16 SCREW SIZE-TO ATTACH BATTERY TO GROUND CABLE	EA	
50	27	MFOZZ		11644871-2	19207	CABLE ASSEMBLY BATTERY TO GROUND MFD,(3) MARKERS 9905008414445,(2) SLEEVES 17 INCHS LG 5970008996664, (2) LUG 5940005202447, 17 IN. CABLE 6145005388219	EA	
50	2.8	PAUZZ	5310-00-889-2527	MS45904-72	96906	WASHER LOCK-FOR 5-16 SCREW SIZE-TO ATTACH BATTERY TO GROUND CABLE	EA	
50	20	PADZZ	9905-00-477-3715	11630582-2	19207	PLATE INSTRUCTION BATTERY CABLE LEAD NEGATIVE	EA	
50		PAOZZ			19207	LABEL BATTERY CABLE LEAD POSITIVE	EA	
						105		

(1)		(2)	(3)	(4)	(5)	TM9-2320-218-20P	(7)	(8)
(a) FIG NO.	(b) ITEM NO.	SMR CODE	FEDERAL STOCK NUMBER	PART NUMBER	FSCM	DESCRIPTION  USABLE ON CODE	<b>U/M</b>	OTY INC IN UNIT
50 50 50 50		KFOZZ KFOZZ PAOZZ	2590-01-064-2788	8754758 10950833-2 5704174	19207 19207 19207	RIVET, TUBULAR OVAL PART OF KIT 5704174	EA EA	1
50	32					SPRING	EA EA	1 1 1
		,				106		

THIS PAGE INTENTIONALLY LEFT BLANK

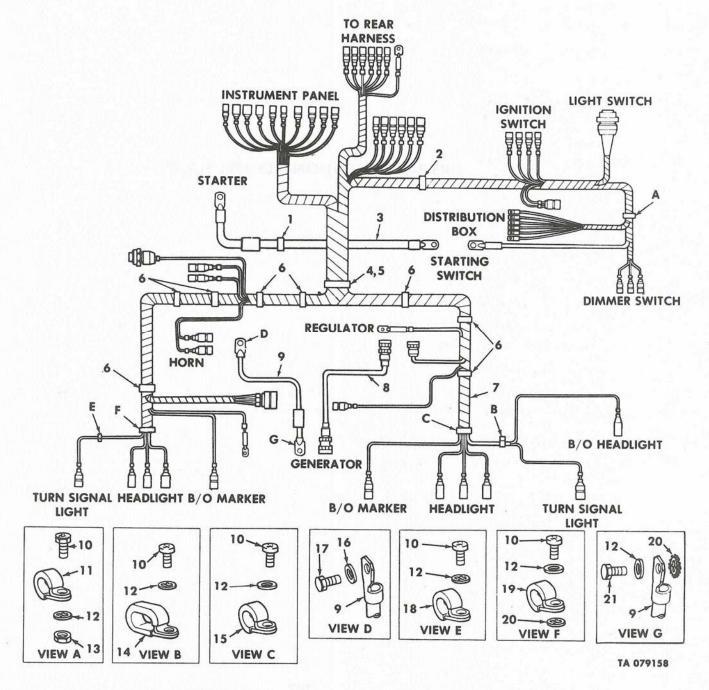


Figure 51. Front Vehicle Wiring — 25 Amp System (M151, M151A1, M151A1C, and M718).

10	(7)	(7)	(7)
1 PAOZZ 5325-JU-276-0099 MS39469-16 96900 GROMMET RUBBER-SPLIT-GENERAL PURPOSE-STARTER SWITCH TO STARTER CABLE-25 AMP SYSTEM	υ/м	U/N	U/M
1 PAOZZ 5325-JO-Z76-0099 MS35489-16 96906 GROMMET RUBBER-SPLIT-GENERAL PURPOSE-STARTER SWITCH TO STARTER CABLE-25 AMP SYSTEM		1	
STATER CABLE-25 AMP SYSTEM			
11644871-3  19207  11644871-3  1178-243,910,91  1178-243,910,9	1 EA	ΕA	EΑ
9908811443, 139.5 INICABLE C14793888119. 1770, 243, 1910, 91 51	1 EA	EA	EA
51 5 PAOZZ 2590-00-150-7684 7703467 19207 RETAINER ASSEMBLY FRONT LIGHTING 25 OR 60 AMP178,243,910,91 51 6 PAOZZ 2590-00-150-7621 10950980 19207 CABLE ASSEMBLY MAIN LIGHTING FRONT 25 AMP178,243,910,91 51 8 PAOZZ 2920-00-809-9114 7536151 19207 CABLE ASSEMBLY MAIN LIGHTING FRONT 25 AMP178,243,910,91 51 9 MFOZZ 10950992 19207 CABLE ASSEMBLY GENERATOR TO REQULATOR178,243,910,91 51 10 PAOZZ 5305-U0-988-1723 MS35206-279 96906 CABLE ASSEMBLY POWER PLANT GROUND, FABRILATE FROM 2 BANDS 990516144455 2 SLEEVS 59707096035 1 LUG 99407056713.1 LUG 99407096714 AND 11 IN CABLE CLAMP ATTACHING-25 AMP AND 60 AMP SYSTEMS	0	EA	EA
51 5 PAOZZ 2590-00-150-7684 7703467 19207 RETAINER ASSEMBLY FRONT LIGHTING 25 OR 60 AMP178,243,910,91 51 6 PAOZZ 2590-J0-150-7621 10950980 19207 CABLE ASSEMBLY MAIN LIGHTING FRONT 25 AMP178,243,910,91 51 8 PAOZZ 2920-00-809-9114 7536151 19207 CABLE ASSEMBLY MAIN LIGHTING FRONT 25 AMP178,243,910,91 51 9 MFOZZ 10950992 19207 CABLE ASSEMBLY GENERATOR TO REQULATOR178,243,910,91 51 10 PAOZZ 5305-U0-988-1723 M535206-279 96906 SCREW, CAPLE ASSEMBLY POWER PLANT GROUND, FABRILATE FROM 2 BANDS 99056144445 2 SLEEVS 59707050635 1 LUG 59407050713.1 LUG 59407056713.1	1 EA	EA	EA
51 6 PAOZZ 5340-00-682-1518 432655 21450 CLIP SPPING TENSION ELECTRICAL CABLE		EA	EA
19207 CABLE ASSEMBLY MAIN LIGHTING FRONT 25 AMP			
## PAOZZ   2920-00-809-9114   7536151   19207   CABLE ASSEMBLY GENERATUR TO REGULATOR	1 EA	EA	EA
19207 CABLE ASSEMBLY POWER PLANT GROUND, FABRILATE FROM 2 BANDS 9905841445 2 SIEEEY 59707050635 1 LUG 59407056713.1 LUG 5907056713.1 LUG 590707056713.1 LUG 5907056713.1 LUG 590707056713.1 LUG 590707056713.1 LUG 590707056713.1 LUG 590707056713.1 LUG 590707056713.1 LUG 590707056713.1 LUG 59070705713.1 LUG 590707070713.1 LUG 5907070707070707070707070707070707070707	1 EA	EA	EA
99058 14445 2 SLEEVS 59707056635 1 LUG 59407056713, IT LOG 5940705	1 EA	EA	EA
ATTACHING-25 AMP AND 60 AMP SYSTEMS	EA		EA
178,243,910,9  12 PAOZZ 5310-00-550-1130 MS35333-40  96906 MASHER LOCK-FOR 1-4 SCREW SIZE-FRONT LIGHTING CABLE CLAMP ATTACHING-25 AMP AND 60 AMP SYSTEMS	EA		EA
ATTACHING-25 AMP AND 60 AMP SYSTEMS	i EA	EA	EA
ATTACHING-25 AMP AND60 AMP SYSTEMS	10000		
15 PADZZ 5340-00-809-1492 CMDX2-3PT573036 81348 CLAMP LOOP-FRONT LIGHTING CABLE-25 AMP AND 60 AMP SYSTEMS.  16 PADZZ 5310-00-869-2527 MS45904-72 96906 WASHER LOCK-FOR 5-16 SCREW SIZE-POWER PLANT GROUND-25 AMP AND 60 AMP SYSTEMS.  17 PADZZ 5306-00-042-4208 424208 21450 SCREW AND WASHER POWER PLANT GROUND CABLE178,243,910,9  18 PADZZ 5340-00-088-1255 MS21333-96 96906 CLAMP LOOP-FRONT LIGHTING CABLE-25 AMP AND 60 AMP SYSTEMS.  17 PADZZ 5340-00-993-6207 MS21333-99 96906 CLAMP LOOP-FRONT LIGHTING CABLE-25 AMP AND 60 AMP SYSTEMS.  17 PADZZ 5310-00-889-2528 MS45904-68 96906 WASHEP LOCK-FOR 1-4 SCREW SIZE-GROUND CABLES-25 AMP AND 60 AMP SYSTEMS.  17 PADZZ 5305-00-068-052 MS90725-6 96906 SCREW, CAP HEXAGON HEAD 1/4-20UNC-2A X 3/4 IN LG POWER PLANT	s 255		
176,243,910,9  16 PAOZZ 5310-JU-869-2527 MS45904-72 96906 WASHER LOCK-FOR 5-16 SCREW SIZE-POWER PLANT GROUND-25 AMP AND 60 AMP SYSTEMS			
AND 60 AMP SYSTEMS	i EA	.   -	EA
18 PADZZ 5340-00-088-1255 MS21333-96 90906 CLAMP LOOP-FRONT LIGHTING CABLE-25 AMP AND 60 AMP SYSTEMS.  178,243,910,9  19 PADZZ 5340-00-993-6207 MS21333-99 96906 CLAMP LOOP-REAR CABLE ASSEMBLY-25 AMP AND 60 AMP SYSTEMS.  178,243,910,9  178,243,910,9  178,243,910,9  178,243,910,9  178,243,910,9  178,243,910,9  178,243,910,9  178,243,910,9  178,243,910,9  178,243,910,9	1 EA		EA
176,243,910,9  19 PAOZZ 5340-00-993-6207 MS21333-99  96900 CLAMP LOOP-REAR CABLE ASSEMBLY-25 AMP AND 60 AMP SYSTEMS 178,243,910,9  51 20 PAOZZ 5310-00-889-2528 MS45904-68  96906 WASHEP LOCK-FOR 1-4 SCREW SIZE-GROUND CABLES-25 AMP AND 60 AMP SYSTEMS	I EA	L E	EA
178,243,910,9  20 PAOZZ 5310-00-889-2528 MS45904-68 96906 WASHEP LOCK-FOR 1-4 SCREW SIZE-GROUND CABLES-25 AMP AND 60 AMP SYSTEMS	*		
AMP SYSTEMS	i EA		EA
51 21 PAOZZ 5305-00-068-052 MS90725-6 96906 SCREW, CAP HEXAGON HEAD 1/4-20UNC-2A X 3/4 IN LG POWER PLANT GROUND CABLE ATTACHING.	1 EA		EΑ
	EA	E	EA
109			

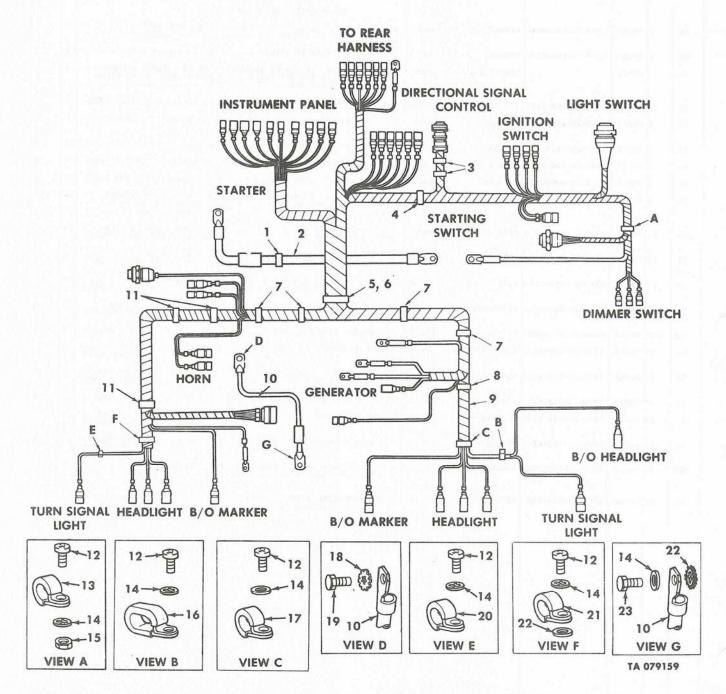


Figure 52. Front Vehicle Wiring - 60 Amp System (M151, M151A1, M151A1C, and M718).

(1)		ECTION (2)	(3)	(4)	(5)	TM9-2320-218-20P	(7)	(8
USTRA	TION	(4)	(0)	(4)	(0)	DESCRIPTION		QT
a) IG	(b) ITEM	SMR	FEDERAL STOCK	PART	FSCM		U/M	IN
0.	NO.	CODE	NUMBER	NUMBER	PSCM	USABLE ON CODE	-	
						GROUP 0613 CONTINUED	EA	
12	1	PAOZZ	5325-00-174-9038	MS35489-20	96906	GROMMET, RUBBER STARTER SWITCH TO STARTER CABLE178,243 910,911		
52	2	MFOZZ		11644871-3	19207	CABLE ASSEMBLY STARTER SWITCH TO STARTER 60 AMP, MFD, (3) MARKERS 99058414445, (2) SLEEVES 59708996664 (1) LUG 59405202447, (1) LUG 59405036184 (38.5 IN) CABLE 61455388219	EA	
2	3	PAOZZ	5340-00-168-7179	10882088	19207	CLIP SPRING TENSION FRONT LIGHTING CABLE 178,243,910,911	EΑ	
52	4	PAOZZ	5340-00-168-7178	7331197	19207	CLIP, FRONT LIGHTING CABLE	EA	
2	5	PAOZZ	5365-00-168-7176	7331198	19207	BUSHING RUBBER FRONT LIGHTING CABLE	EΑ	
2	6		2590-00-150-7684		19207	RETAINER ASSEMBLY FRONT LIGHTING	EA	
52	7		5340-00-256-3460		95906	CLIP CABLE ASSEMBLY, 60 AMP	EA	
52		PAOZZ	5340-00-236-3408		96906	CLIP SPRING TENSION FRONT LIGHTING CABLE	EA	
52	9		2590-00-150-7506		19207	CABLE ASSEMBLY MAIN LIGHTING FRONT 60 AMP178,243,910,911	EA	
52		MFOZZ	2370-00-130-1300	10950992	19237	CABLE ASSEMBLY POWER PLANT TO GROUND, FABRICATE FROM 2 BANDS 99058414445,2 SLEEVES 59707056635,1 TERMINAL 59407056713,1 TERMINAL 59407056714,11 IN CABLE 61457056683	EA	
52	11	PAUZZ	5340-00-434-8898	MS51928-10	96906	CLIP SPRING TENSION FRONT LIGHTING CABLE 178,243,910,911	EA	
52		PAOZZ	5305-00-988-1723		96906	SCREW MACHINE 1-4 20UNG2AX1-2IN-FRONT LIGHTING CABLE CLAMP	EA	
52	13	PAUZZ	5340-00-088-1254	MS21333-104	96906	CLAMP, LOOP FRONT LIGHTING CABLE	EA	
52	14	PAOZZ	5310-00-550-1130	MS 35333-40	90906	WASHER LOCK-FOR 1-4 SCREW SIZE-REAR CABLE CLAMP ATTACHING-25 AMP AND 60 AMP SYSTEMS	ΕA	
52	15	PAOZZ	5310-00-761-6882	MS51967-2	96906	NUT PLAIN HEXAGON 1-4 20UNC2B-REAR CABLE CLAMP ATTACHING-25 AMP AND 60 AMP SYSTEMS	EA	
52	16	PAUZZ	5340-30-777-0037	77 70037	19207	CLAMP, LOOP FRONT LIGHTING CABLE178,243,910,911	EA	
52	17	PAOZZ	5340-00-809-1492	MS21333-100	96906	CLAMP, LODP FRONT LIGHTING CABLE178,243,910,911	EA	
52	18	PAOZZ	5310-00-889-2527	MS45904-72	96906	WASHER LOCK-FOR 5-16 SCREW SIZE-POWER PLANT GROUND	EA	
52	19	PAGZZ	5306-00-042-420	424208	21450	SCREW AND WASHER POWER PLANT GROUND	EA	
52	20	PAOZZ	5340-00-088-1255	MS 21333-96	96906	CLAMP LOOP-FRONT LIGHTING CABLE	EA	
52	21	PAOZZ	5340-00-993-6207	MS 21333-99	96906	CLAMP LOOP-FRONT LIGHTING CABLE-25 AMP AND 60 AMP SYSTEMS 178,243,910,911	EA	
52	22	PAGZZ	5310-30-889-2528	MS 45904-68	96906	WASHER LUCK-FOR 1-4 SCREW SIZE-GROUND CABLES.178,243,910,911	EA	
52	23	PAOZZ	5305-00-068-0502	MS90725-6	96906	SCREW CAP HEXAGON HEAD 1/4-20UNC2A X 3/4 IN LONG POWER PLANT TO GROUND CABLE ATTACHING	EA	
			THUS I	THE PLANT OF		Supposite the supposite the supposite to		
		3 - 3						
			1000				-	
				1000				
						The state of the s		1
	A =					111		1

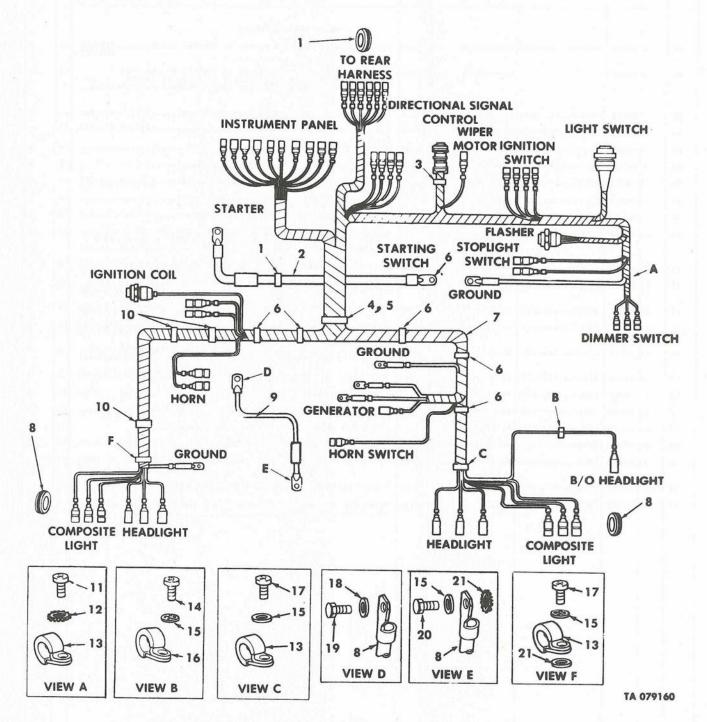


Figure 53. Front Vehicle Wiring — 60 Amp System (M151A2, M718A1, and M825).

(1)		ECTION (2)	(3)	(4)	(5)	TM9-2320-218-20P	(7)	(8)
	ATION	1007				DESCRIPTION		QT
a) IG	(b) ITEM NO.	SMR CODE	FEDERAL STOCK NUMBER	PART NUMBER	FSCM		U/M	IN II
	NO.	CODE	Nomber	Homber	1.00	USABLE ON CODE		
		Ĥ				GROUP 0613 CONTINUED		
53	1	PAUZZ	5325-00-174-9038	MS 35489-20	96906	GROMMET, RUBBER STARTER SHITCH TO STARTER CABLE 1, FRONT LIGHTING CABLE TO REAR LIGHTING CABLE 1	EA	
3	2	MF OZ Z		11644871-3	19207	CABLE ASSEMBLY STATER SWITCH TO STARER, FABRICATE FROM 3 BANDS 99058414445 2SLEEVES 59708996664 1 LUG 59405202447 1 LUG 59405036184 38.50 IN CABLE 61455388219	EA	
3	3	PAOZZ	5340-00-168-7179	10882088	19207	CLIP, SPRING TENSION FRONT LIGHTING CABLE830,831,832	EA	
3	4	PAOZZ	5365-00-168-7176	7331198	19207	BUSHING, RUBBER FRONT LIGHTING CABLE	EA	
3	5	PAOZZ	2590-00-150-7684	7703467	19207	RETAINEP, VEHICULAR FRONT LIGHTING CABLE	EA	
53	6	PAGZZ	5340-00-434-8898	MS51928-10	96900	CLIP SPRING TENSION FRONT LIGHTING CABLE	EA	
53	7	PAUZZ	2590-00-169-2890	11660451	19207	CABLE ASSEMBLY MAIN LIGHTING, FRONT	EA	
53	5111	PAOZZ	5325-00-098-3377	MS35490-19	96906	GROMMET RUBBER FRONT COMPOSITE LIGHT LEADB31,B30,B32	EA	
53	9	MFCZZ		10950992	19207	CABLE ASSEMBLY POWER PLANT GROUND CABLE, FABRICATED FROM 2 BANDS 99058414445, 2 SLEEVES 59707056635, 1 LUG 59407056713, 1 LUG 59407056714, 11IN CABLE 61457056683	EΑ	
53	10	PAUZZ	5340-00-331-4771	MS 51928-5	96906	CLIP SPRING TENSION FRONT LIGHTING CABLE	EA	
53	11	PAGZZ	5305-00-225-3838	MS 907 2 5-4	96906	SCREW CAP HEXAGON HEAD 1-4 20UVC2AX9-16IN-FRONT LIGHTING CABLE CLAMP ATTACHING	EΔ	
53	12	PAOZZ	5310-00-209-3786	MS35335-33	96936	WASHER LOCK-FOR 1-4 SCREW SIZE-FRONT LIGHTING CABLE CLAMP ATTACHING	EA	
53	13	PADZZ	5340-00-984-8540	MS21333-102	96906	CLAMP LOOP-FRONT LIGHTING CABLE	EA	
53		PAOZZ	5305-00-988-1722		96906	SCPEW MACHINE 1-4 20UNCZAX7-16IN-FRONT LIGHTING CABLE CLAMP ATTACHING	EA	
53	15	PAOZZ	5310-00->50-1130	MS 35333-40	96906	WASHER LOCK-FOR 1-4 SCREW SIZE-FRONT LIGHTING CABLE CLAMP ATTACHING	EA	
53	16	PAOZZ	5340-00-088-1255	MS 21333-96	96906	CLAMP, LOOP FRONT LIGHTING CABLE	EA	
53	10000	PAOZZ	5305-00-988-1723		96906	SCREW MACHINE 1-4 20UNCZAXI-ZIV-REAR CABLE CLAMP ATTACHING- 25 AMP 4ND 60 AMP SYSTEMS	EA	
53	18	PAOZZ	5310-00-889-2527	MS45904-72	96906	WASHER, LOCK 5-16 SCREW SIZE, POWER PLANT GROUND	EA	
53		PAOZZ	5306-00-042-4208	CONTRACTOR CONTRACTOR	21450	SCREW AND WASHER POWER PLANT GROUND CABLE	EA	
		PAOZZ	5305-00-068-0502		96906	SCREW, CAP HEXAGON HEAD 1/4-20UNC-2A X 3/4 IN LG POWER PLANT	EA	
53	1,000	PAOZZ	5310-00-889-2528		96906	GROUND CABLE ATTACHING	EA	-
53	77.55	PAOZZ	5340-00-168-7179		19207	CLIP FRONT LIGHTING CABLEB30,B31,B32	EA	
	100							
	-					71.00		
	a						1 1	
					No.	Versic Vi. Park Vallak Willer - Monte Malaga S. (1)		
		917	e aidh.					
				1200	131 3	113	,	

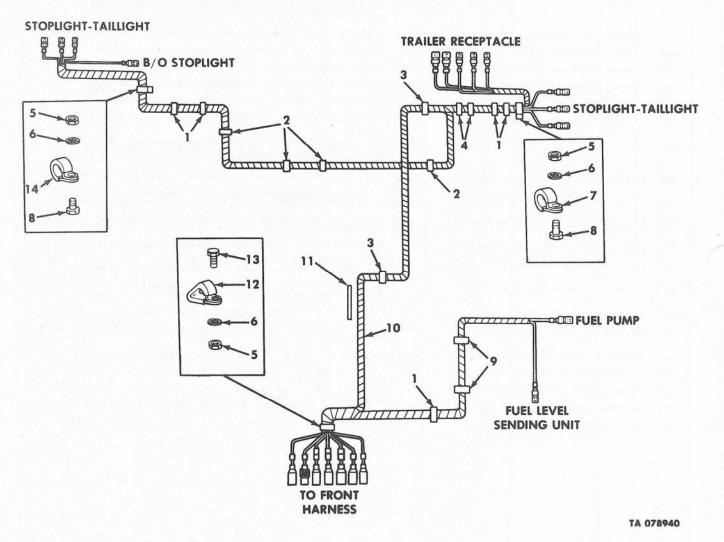


Figure 54. Rear Vehicle Wiring - 25 or 60 Amp System (M151, M151A1, M151A1C, and M718).

(1)		ECTIUN (2)	(3)	(4)	(5)	TM9-2320-218-20P	(7)	(8
JSTR.	ATION	1.5	15 100 P			DESCRIPTION		QT
G O.	(b) ITEM NO.	SMR	FEDERAL STOCK NUMBER	PART NUMBER	FSCM	USABLE ON CODE	U/M	11
						GROUP 0613 CONTINUED		
4	1	PACZŹ	5325-00-276-6091	MS 35489-19	96906	GROMMET PUBBER-SPLIT-GENERAL PURPOSE-REAR CABLE ASSEMBLY-25 AMP AND 60 AMP SYSTEMS	EA	
4	. 2	PAOZZ	5340-00-182-9615	MS51928-3	96906	CLIP SPPING TENSION-REAR CABLE ASSEMBLY-25 AMP AND 60 AMP SYSTEMS	EA	
4	3	PAOZZ	5325-00-168-7173	11599002	19207	GROMMET PLASTIC REAR CABLE ASSEMBLY178,243,910,911	EA	
4	4	PAOZZ	5340-00-256-3460	MS51928-8	96906	CLIP SPRING TENSION-REAR CABLE ASSEMBLY-25 AMP AND 60 AMP	EA	
4	5	PAGZZ	5310-00-761-6882	MS51967-2	96906	NUT PLAIN HEXAGON 1-4 20UNC2B-REAR CABLE CLAMP ATTACHING	EA	
4	6	PAOZZ	5310-00-550-1130	MS 35333-40	96906	WASHER LOCK-FOR 1-4 SCREW SIZE-REAR CABLE CLAMP ATTACHING	EA	
4	7	PAOZZ	5340-00-854-6729	MS 21333-103	96906	CLAMP LOGP-REAR CABLE ASSEMBLY-25 AMP AND 60 AMP SYSTEMS 178,243,910,911	EA	
54	8	PAOZZ	5305-00-068-0500	MS90725-3	96906	CLAMP ATTACHING	EA	
4	9	PAOZZ	5975-00-984-6582	MS3367-1-0	96906	STRAP TIEDDWN REAR CABLE RETAINING	EA	
4	10	PAUZZ	2590-00-150-7504	10950981	19207	CABLE ASSEMBLY VEHICLE REAR178,243,910,911	EA	
4	11	PAGZZ	9330-30-165-6006	11599001	19207	SLEEVE CHAFING REAR CABLE ASSEMBLY 25 DR 60 AMP178,263 910,911	EA	
4	12	PAUZZ	5340-00-106-0617		19207	CLAMP LOOP REAR CABLE ASSEMBLY 25 JR 60 AMP178,243,910 911	EA	
4	13	PAOZZ	5305-00-988-1723	MS 35 20 6-2 79	96906	SCREW MACHINE 1-4 20UNCZAX1-21V-REAK CABLE CLAMP ATTACHING	EA	
4	14	PAGZZ	5340-00-993-6207	MS 21333-99	96906	CLAMP, LOOP REAR CABLE ASSEMBLY178,243,910,911	EA	
		-	200	***				
					1			
				CYBA I				
				N. Waller				
			1 1 1 1 1 1 1 1 1 1 1 1 1 1 1 1 1 1 1 1	7. 7.				
			a familiariya-	- 15.00			1	
			Land Control	1			1	1
								1
				14,00				
	1.65	17.4	Tallette Care	Element of the	all a s			
		2	Norman II.	SHALLS AT	in some	Atlanta M. Arm V. Alan attitum		
			Hydrone Televisia	ALTERNATION CO.		marke although a discount beautiful		
				- F- 12				
			9.1	1 1 2 4 4 6				
			2 2 1			115		

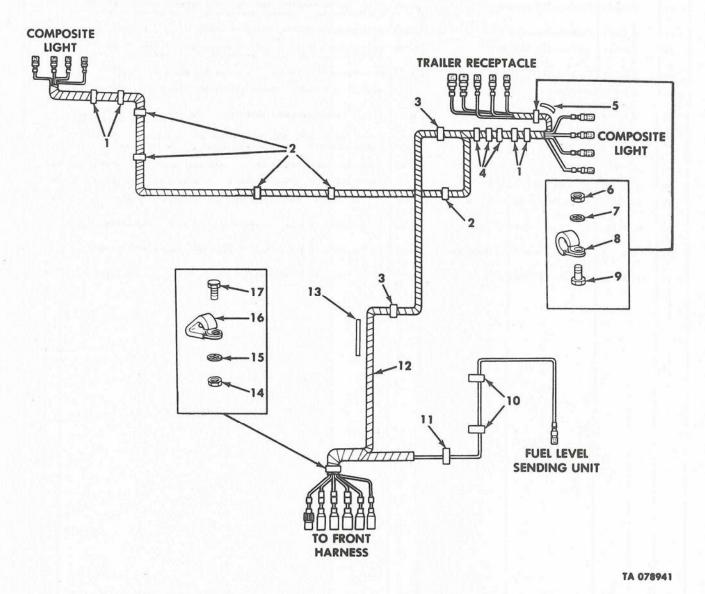
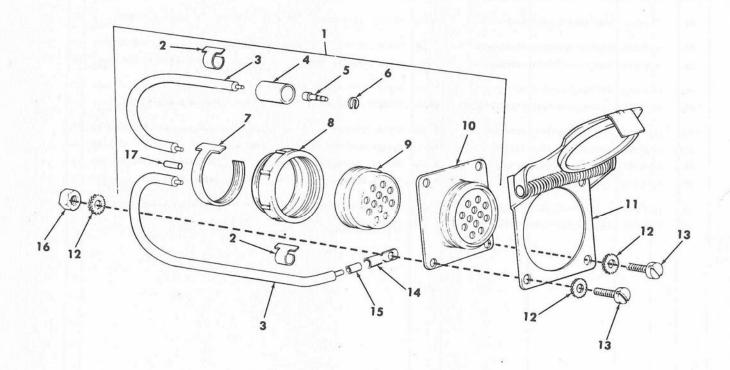


Figure 55. Rear Vehicle Wiring - 60 Amp System (M151A2, M718A1, and M825).

(1)	-	ECTION	(3)	(4)	(5)	(6)	(7)	(8
	ATION	(2)	(5)	(4)	(")	DESCRIPTION		QT
i) G	(b) ITEM	SMR	FEDERAL STOCK	PART	FSCM		U/M	IN II
).	NO.	CODE	NUMBER	NUMBER	FSCM	USABLE ON CODE	-	
						GROUP 0613 CONTINUED		
5	1	PAOZZ	5325-00-276-6091	MS 35489-19	96906	GROMMET RUBBER-SPLIT-GENERAL PURPOSE-REAR CABLE ASSEMBLY	EA	
		PAULL	3323-00-210-0072	1100010121		830,831,832	C A	
5	2	PAOZZ	5340-00-182-9615		96906	CLIP, SPRING TENSION REAR CABLE ASSEMBLY	EA	
5		PAOZZ	5325-30-168-7173		19207	GROMMET PLASTIC REAR CABLE ASSEMBLY	EA	
5		PAOZZ	5340-00-256-3460		96906	CLIP SPRING TENSION-REAR CABLE ASSEMBLY830.831.832  SLEEVE, CHAFING REAR CABLE ASSEMBLY830,831,832	EA	
5		PAOZZ	5330-00-165-6007		96906	NUT PLAIN HEXAGON 10-32UNF2B-REAR CABLE CLAMP ATTACHING	EA	
5	6	PAOZZ	5310-00-934-9751	MS35650-302	96906	B30		
5	7	PAOZZ	5310-00-576-5752	MS35333-39	96906	WASHER LOCK-FOR 10 SCREW SIZE-REAR CABLE CLAMP ATTACHING	EA	
5	8	PAOZZ	5340-00-057-2904	MS21333-71	96906	CLAMP LOOP-REAR CABLE ASSEMBLY	EA	
5	9	PAOZZ	5305-00-989-7434	MS 35207-263	96906	SCREW MACHINE 10-32UNF24X1-2IN-REAR CABLE CLAMP ATTACHING B30	EA	
5	10	PAOZZ	5975-00-984-6582	MS3367-1-0:	96906	STRAP REAR CABLE RETAINING	EA	
5	11	PAOZZ	5325-00-582-1614	MS 35490-8	96906	GROMMET RUBBER-SPLIT-GENERAL PURPOSE-REAR CABLE ASSEMBLY B30,B31,B32	EA	
5	12	PAOZZ	2590-00-169-2891	11 6448 96	19207	CABLE ASSEMBLY REAR830,831,832	EA	
5	13	PAOZZ	9330-00-165-6006	11599001	19207	SLEEVE CHAFING REAR CABLE ASSEMBLY 60 AMP	EA	
5	14	PAOZZ	5310-00-761-6882	MS51967-2	96906	NUT, PLAIN, HEXAGON REAR CABLE CLAMP ATTACHING 830, 831, 832	EA	
5	15	PAOZZ	5310-00-550-1130	MS35333-40	96906	WASHER, LOCK 1-4 IN SCREW SIZE, REAR CABLE ATTACHING	EA	
5	16	PAOZZ	5340-00-106-0617	7728831	19207	CLAMP LOOP REAR CABLE ASSEMBLY 60 AMP DNLYB30,B31,B32	EA	
5	17	PAOZZ	5305-00-988-1723	MS 35206-279	96906	SCREW, MACHINE 1-4 X 20 X 1-2 IN LG, REAR CABLE CLAMP ATTACHING	EΑ	
				Marine.				
				Maga Li				
				EN PERSON		Z - Z 15/10-21		
				- 1000				
			36.					
		110						
				1, 104, 05	Eb.		1	
								1
				The state of the s	nie i s	Contract of the Contract of th		
		1		1.17-1.13				
				100				
		120				303.00		
			1 - 5 - 5 - 5					
			F 75		J-13 -			
		1	62 7 X W	- Table				4
	1			17 1 4 15 3h		The state of the s		



TA 078942

Figure 56. Trailer Receptacle and Related Parts.

(1)		ECTION (2)	[3]	(4)	(5)	TM9-2320-218-208	(7)	(8)
	ATION	(4)	,5/			DESCRIPTION		ат
	(b)	SMR	FEDERAL STOCK	PART			U/M	IN IN UN
-	NO.	CODE	NUMBER	NUMBER	FSCM	USABLE ON CODE		
						GROUP 0613 CONTINUED	EA	
5	1	PAOZZ	2590-30-754-4114		19207	LEAD ASSEMBLY TRAILER RECEPTACLE COUPLING	EA	
6	2	PAOZZ	9905-00-752-4649	MS 3902 0-1	96906	.BAND MARKER-TRAILER RECEPTACLE	FT	
6	3	PAOZZ	6145-00-772-0853	77 20853	19207	.WIRE ELECTRICAL LOW TENSION WATER PROOF TRAILER RECEPTACLE.	EA	
6	4	PAOZZ	5935-00-572-9180	8338566	19207	SHELL SHIFLD TRAILER RECEPTACLE CONNECTOR		
6	5	PAOZZ	5999-00-057-2929	MS27148-2	96906	CONTACT ELECTRICAL CONDUCTOR-SNAP TYPE-15 AMP-14 AWG-	EA	
6	6	PACZZ	5310-00-833-8567	8338567	19207	.WASHER SLOTTED RECEPTACLE CONNECTOR	EA	
6	7	PAOZZ	9905-00-393-3570	MS 39020-3	96906	.BAND MARKER-TRAILER RESEPTACLE	EA	
6	8	PAOZZ	5310-00-393-6685	7723309	72869	.NUT ELECTRICAL TRAILER RESEPTACLE	EA	
6	9	PAOZZ	5365-00-090-5426	7722333	19207	.GROMMET RUBBER ELECTRICAL CONNECTOR	EA	
6	10	PAGZZ	5935-00-846-3884	MS75021-2	96906	CONNECTUR RECEPTACLE-ELECTRICAL-TRAILER COUPLING-12 CONTACT-INTERVEHICULAR-24 VOLT-WATERPROOF	EA	
6	11	PAUZZ	5935-00-773-1428	929636	65909	COVER ASSEMBLY TRAILER RECEPTACLE ELECTRICAL CONNECTOR	EA	
6	12	PAOZZ	5310-00-209-0786	MS35335-33	96906	WASHER LOCK-FOR 1-4 SCREW SIZE-RECEPTACLE MOUNTINGB30 B31,832	EA	
6	13	PAOZZ	5305-00-988-1725	MS 35206-281	96906	SCREW MACHINE 1-4 20UNC2AX3-4IN-RECEPTACLE MOUNTING	EA	
6	14	PAOZZ	5940-00-705-6709	7056709	19207	.TERMINAL LUG RECEPTACLE GROUND	EA	
6	15	PAOZZ	5970-00-705-6634	7056634	19207	.SLEEVE ELECTRICAL RECEPTACLE GROUND	IN	
6	16	PAOZZ	5310-00-761-6882	MS51967-2	96906	NUT PLAIN HEXAGON 1-4 2DUNC2B-RECEPTACLE MOUNTING AND GROUND 178,243,910,911,830,832	EA	
56	17	PAUZZ	9390-00-180-7289	87 24 76 3	19207	.ROD NON METALLIC TRAILER RECEPTACLE GROMMET HOLE PLUG	IN	
				A VITE A				
			Vision las			119		1

Part New York and State New York and All

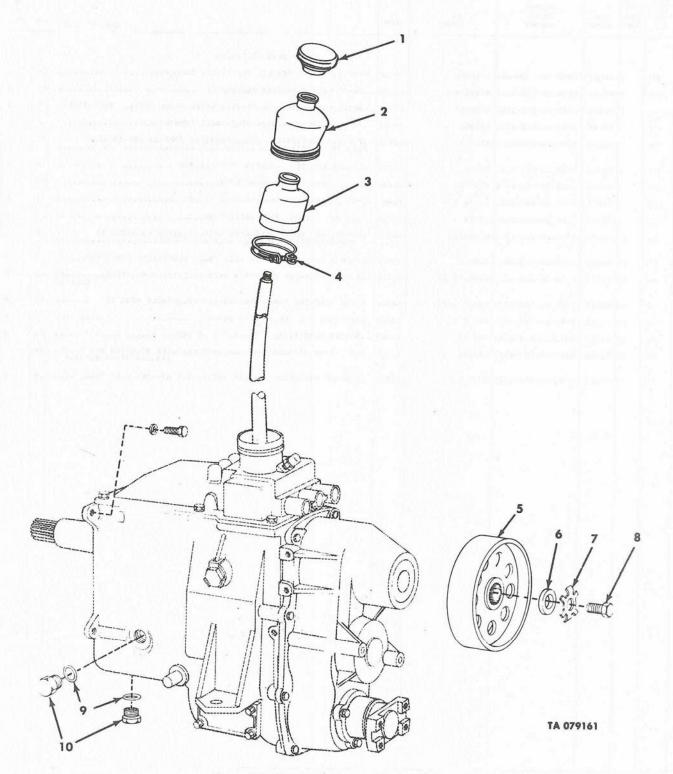


Figure 57. Transmission and Related Parts.

THO	2220	210	200

(1)		(2)	(3)	(4)	(5)	TM9-2320-218-20P	(7)	(8)
USTR	ATION					DESCRIPTION		QTY
a) IG IO.	(b) ITEM NO.	SMR CODE	FEDERAL STOCK NUMBER	PART NUMBER	FSCM	USABLE ON CODE	U/M	IN
						GROUP 0700 TRANSMISSIJN ASSEMBLY		
57	1	PAOZZ	5355-00-737-1335	7371335	19207	KNOB GEAR SHIFT, TRANSMISSION SHIFT LEVER	EA	
57		PAOZZ	2520-00-678-3008	8754098	19207	BOOT, TRANSMISSION SHIFT LEVER AT TUNNEL COVER	EA	
57	3	PAOZZ	2520-00-678-2992	8754099	19207	BOOT, TRANSMISSION SHIFT LEVER AT HOUSING	EA	
57	4	PAOZZ	4730-00-909-8627	MS35482-13	96906	CLAMP, TRANSMISSION SHIFT LEVER BOOT RETAINING	EA	
57	5	PAOZZ	2530-00-125-8721	10885540	19207	BRAKE, DRUM PARKING BREAK (SEE GROUP 1201)	EA	
57	6	XBOZZ		7046603	19207	WASHER, FLAT PARKING BRAKE DRUM RETAINING	EA	
57	7	PAOZZ	5310-00-168-2941	8754288	19207	WASHER, KEY PARKING BRAKE DRUM RETAINING	EA	
57	8	PAUZZ	5305-00-709-8516	MS90727-86	96906	SCREW CAP HEXAGON HEAD 7-16 20UNF2AX1 1-8IN-PARKING BRAKE	EA	
							E 4	
57	9	PAOZZ	5330-00-834-2912		96906	GASKET TRANSMISSION FILL AND DRAIN PLUG	EA	
57	10	PAOZZ	5365-00-476-1028	MS35844-5	96906	.PLUG MACHINE THREAD-TRANSMISSION FILL AND DRAIN	EA	
			43.4					
								u .
				427 7 1				
			-1777					
			The last of	1.00				
				10019				
				LEVEL -				
			1200			4601.000.000		
			The state of					
			Legal Delay					
			100	- × -				
			4.5	1 1				
,				14 Y 1				
	201			- Y C. 2				
			Take N					
			0	1 1 1	h ya.	121		
				7		141		

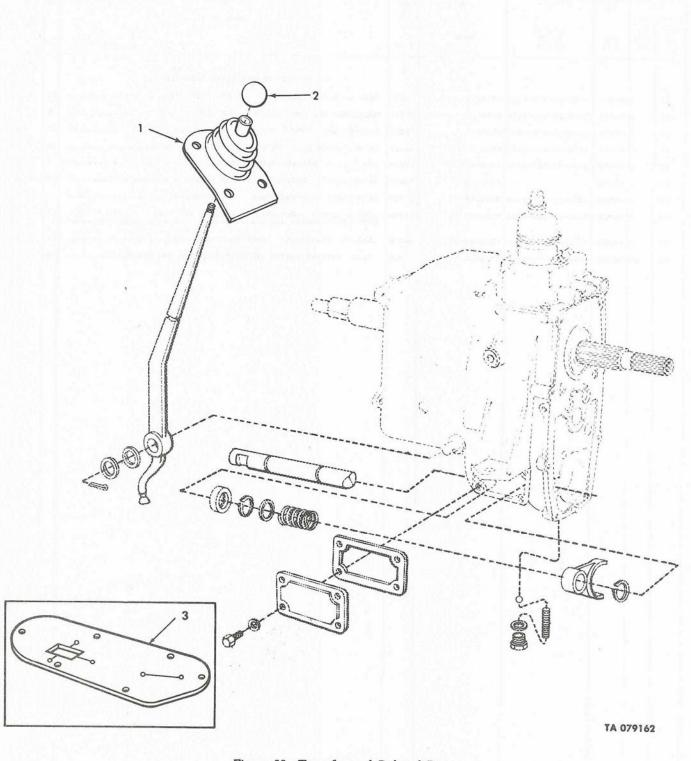


Figure 58. Transfer and Related Parts.

		SECTION	11			TM9-2320-218-20P	1.	
(1)		(2)	(3)	(4)	(5)	(6)	(7)	(8
USTR	_		FEDERAL.			DESCRIPTION		Q1 IN
a) IG	(b) ITEM	SMR	FEDERAL STOCK	PART				- 1
0.	NO.	CODE	NUMBER	NUMBER	FSCM	USABLE ON CODE	U/M	UN
						GROUP 0803 GEAR SHIFT AND CONTROLS		
58		PAOZZ	2520-00-578-2993	8754081	19207		EA	
		200000000000					EA	
58	2	PAOZZ	5355-00-741-1761		19207	KNOB TRANSFER GEAR SHIFT	1	
58	3	PAOZZ	2530-00-470-1525	11644833	19207	SHIELD DUST TRANSFER AND BRAKE LEVER, (USE WITH BRAKE LEVER 11598960 ONLY, SEE GROUP 1201	EA	
			112 W X 4					
			A 10 31 - 11					
		- ALT						
							-	
							1	
							-	
		1.1			- P			
					11			
				01.15			1	
							1	
				The second				
				4 - DV + 4 E				
			75%2 "	- 1 - 1				
		9						
			1 1 1	7. 74. 1-0				1
			1					
					13/4			
			17 - 1					
			The state of	11/2/19				
			William II	- 18				
				3 34 3				
				1-45				
								1
		1	1 1 1 1 1 1 1 1 1 1 1 1 1 1 1 1 1 1 1	20 6877				
				1 1 - 34				
			1 1 1 1 1 1 1 1 1 1 1 1 1 1 1 1 1 1 1		III TO	which stated the set of		
			- C   C   -	V ( A ( )				
			1 1 1 1 1			A100 (41 ) 1 (1 )		
		100	100	20 TV10	2.19	V 200 and 1 1 1 1 1 1 1 1 1 1 1 1 1 1 1 1 1 1 1		
			111111111111111111111111111111111111111			4	1	
			100					
		1000	Kall I are a	7 - J'	1940			-
	110		1 1807 119	12/11/17		TO THE STATE OF TH		1
		1 5	- 1	21-51-511				
		1 - 1				123		

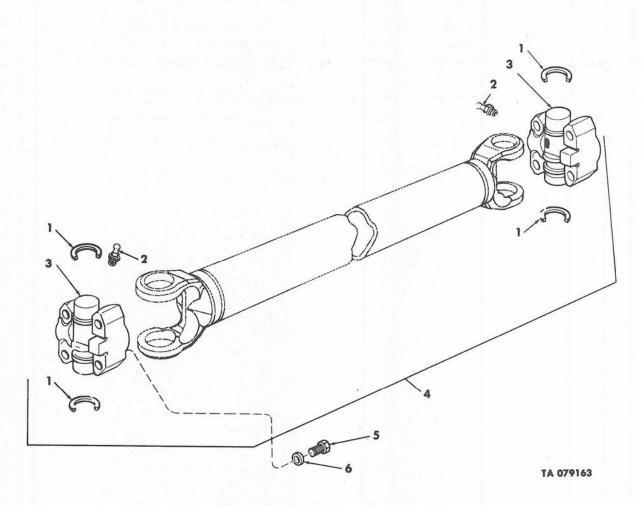


Figure 59. Vehicle Propeller Shafts.

(1)		ECTION (2)	(3)	(4)	(5)	(6)	(7)	(8)
JSTRA	TION					DESCRIPTION		QTY
G O.	(b) ITEM NO.	SMR CODE	FEDERAL STOCK NUMBER	PART NUMBER	FSCM	USABLE ON CODE	U/M	ING IN UNIT
						GROUP 0900 PROPELLER SHAFTS		
59	1	KFOZZ		11660454	19207	*RING RETAINING UNIVERSAL JOINT PART OF KIT 5702186	EA	
59	2	PAOZZ	4730-00-050-4203	WZ 12001-1	96906	.FITTINGS, STGHT, HYD, SURFACE CHECK, S, CD-PLTD OR ZN-CR FIN, 1/4-28NF-2 MALE, UNIV JOINTS, FRY SHAFT	EA	
9	3	KFOZZ		11660507	19207	-CROSS ASSEMBLY PROPELLER SHAFT PART OF KIT 5702186	EA	
9	4	PAOZZ	2520-00-678-1283	1.1000000000000000000000000000000000000	19207	SHAFT ASSEMBLY FRONT WITH U-JOINT ASSEMBLIES	EA	
59		PAOZZ	5305-00-225-9092		96906	SHAFT ASSEMBLY REAR WITHU-JOINT ASSEMBLIES	EA	
9	6	PAOZZ	5310-00-407-9566	MS 35338-45	96906	*MASHER LOCK-FOR 5-16 SCREW SIZE-PROPELLER SHAFT CROSS ASSEMBLY PARTOF KIT 5702186	EA	
59 59 59 59	1 3 5 6	PAOZZ	2520-00-678-3115	5702186	19207	PARTS KIT UNIVERSAL FRONT ANDREAR PROPELLER SHAFTSRING CROSS ASSEMBLY SCREW,CAP,HEXAGON WASHER	EA EA EA	
							14	
						description of a State of Stat		
		1				125		

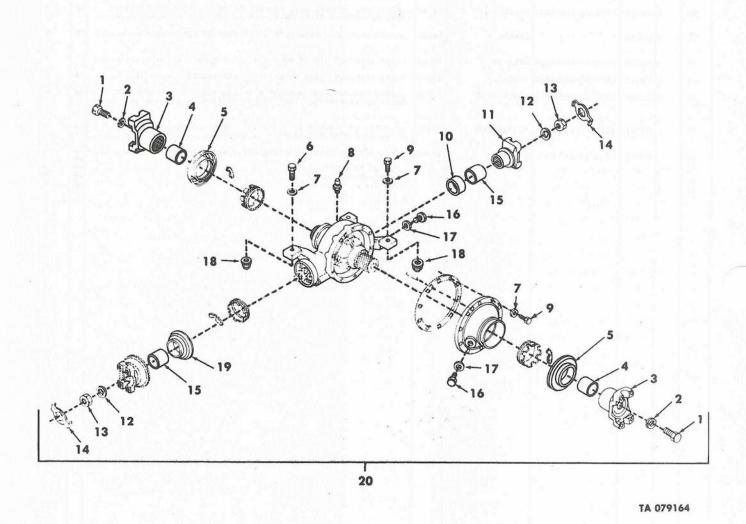


Figure 60. Front Differential Assembly.

ma.ro	-2320	270	200
11419-	·2.32U	-218	-201

(1)	)	(2)	(3)	(4)	(5)	TM9-2320-218-20P (6)	(7)	(
	RATION				99	DESCRIPTION	1	0
(a) FIG	(b)	SMR	FEDERAL STOCK	PART	912	er disabilities to the		
10.	NO.	CODE	NUMBER	NUMBER	FSCM	USABLE ON CODE.	U/M	-
						GROUP 1002 DIFFERENTIAL, FRONT		
0	1	PAOZZ	5305-00-709-8283	MS90727-84	96906	SCREW CAP HEXAGON HEAD 7-16 20UNF2AX7-8IN-UNIVERSAL JOINT FLANGE	EA	
0	2.	PAOZZ	5310-00-209-0965	MS35338-47	96906	.WASHER LOCK-FOR 7-16 SCREW SIZE-UNIVERSAL JOINT FLANGE ATTACHING	EA	
0	3	PAOZZ	2520-00-912-3056	10950772	19207	.FLANGE COMPANION UNIVERSAL JOINT	EA	
0	4	KFOZZ	L make 1	11669189-2	19207	WEAR SLEEVE PART OF KIT 5704848	EA	
0	. 5	KFOZZ		12259428	19207	SEAL ASSEMBLY PART OF KIT 5704848	EA	
0	6	PAOZZ	5305-00-710-4207	MS90726-101	96906	SCREW CAP HEXAGON HEAD 7-16 20UNC2AX4 1-2IN-DIFFERENTIAL MOUNTING	EA	
0	7	PAOZZ	5310-00-753-4160	7046648	19207	.WASHER FLAT DIFFERENTIAL MOUNTING	EA	
0	8	PAOZZ	4820-00-678-2969	8359956	19207	.VENT ASSEMBLY DIFFERENTIAL CARRIER	EA	
0	9	PAOZZ	5305-00-710-4202	MS90726-96	96906	.SCREW CAP HEXAGON HEAD 7-16 20UNF2AX3 1-4IN-DIFFERENTIAL MOUNTING	1	
0	10	KFOZZ		11669194-1	19207	SEAL ASSEMBLY PART OF KIT 5704848		
0	11	PAOZZ	2520-00-832-6047	8359973	19207	.FLANGE ASSEMBLY PINION SHAFT REAR	EA	
0	12	PAOZZ	5310-00-655-9541	8754688	19207	WASHER FLAT PINION SHAFT FLANGE	EA	
0	13	PAOZZ	5310-00-832-6185	8754689	19207	.NUT PLAIN HEXAGON PINION SHAFT FLANGE		
0	14	PAOZZ	5340-00-125-3911	10885570	19207	WASHER KEY PINION SHAFT FLANGE	EA	
0	15	KFOZZ		11669189-3	19207	SLEEVE, WEAR PART OF KIT 5704848	EA	
0	16	PAOZZ	5365-00-476-1028	MS35844-5	96906	.PIUG MACHINE THREAD-DIFFERENTIAL DRAIN AND FILL.	EA	
0	17	PAOZZ	5330-00-834-2912	MS35769-18	96906	.GASKET DIFFERENTIAL DRAIN AND FILL PLUG	EA	
0	18	PAOZZ	5310-00-935-3607	MS51988-10 12259426	96906 19207	SEAL ASSEMBLY PART OF KIT 5704848.	EA	
0	19	PAOHD	2520-00-678-3123	7536140	19207	DIFFERENTIAL DRIVING AXLE.	EA	
0	20	PAOZZ	2520-01-054-0803	5704848	19207	PARTS KITS, DRIVING.	EA	
60 60 60 60	4 5 10 15 19	PROBE	2520 01 034 000	3704040	15207	WEAR SLEEVE SEAL ASSEMBLY SEAL ASSEMBLY WEAR SLEEVE SEAL ASSEMBLY	EA EA EA EA	
			F. W. L. F. L.					
		F8 5		1000				
						100		
								١
						1975 - 19 BANGHING		
						A STATE OF THE STA		
				100				
				- 1-1		A Para Cara Cara Cara Cara Cara Cara Cara		
			12 11 11 11					
			A Agent	1 1 1 1		1 (2007)		
				1.27119				
			1 12 17	1 Suc. 234		127		

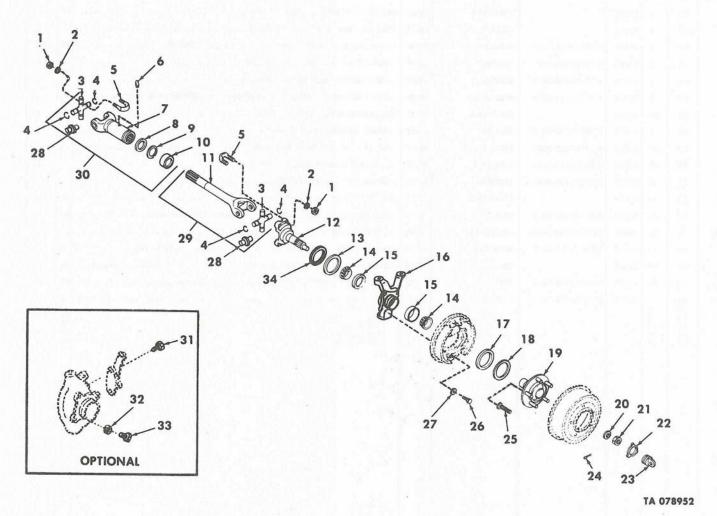


Figure 61. Front Axle Assembly.

(1		(2)	(3)	(4)	(5)	TM9-2320-218-20P	(7)	(8)
	ATION					DESCRIPTION		QT
(a) FIG NO.	(b) ITEM NO.	SMR	FEDERAL STOCK NUMBER	PART NUMBER	FSCM	USABLE ON CODE	U/M	UNI
						GROUP 1004 WHEEL MECHANISM, FRONT		
61	1	PAOZZ	5310-00-905-4600	MS 51 96 8-6	96906	NUT, PLAIN, HEXAGON PLAIN HEXAGON 5-16 24UNF2B-WHEEL DRIVE SHAFT CROSS U-BOLT, PART OF KIT 5703383	EA	
61	2	PAOZZ	5310-00-407-9566	MS35338-45	96906	-WASHER LOCK-FOR 5-16 SCREW SIZE-WHEEL DRIVE SHAFT CROSS U-BOLT, PART OF KIT 5703383 PART OF KIT P/N 5703383	EA	
51	3	KFOZZ		11660506	19207	CROSS ASSEMBLY PART OF UNIVERSAL JOINT WHEEL DRIVE KIT, 5703383 PART OF KIT P/N 5703383	EA	
1	4	KFOZZ		11660454	19207	*PING SNAP PART OF UNIVERSAL JOINT WHEEL DRIVE KIT,5703383	EA	
1	5	PAOZZ	5306-00-174-4312	5307299	19207	*BOLT-U PART OF UNIVERSAL JOINT WHEEL DRIVE KIT 5703383	EA	
1	6	PAOZZ	4730-00-050-4203	MS 1500 1-1	96906	FITTING LUBRICATION-STRAIGHT-HYDRAULIC-SURFACE CHECK 1-4 28UNS2A-WHEEL SHAFT SLEEVE	EA	
1	7	XAOZZ		11660453	19207	.YOKE SLEEVE WHEEL SHAFT	EA	
1	3	PAOZZ	5330-00-151-4056	7059815	19207	.PACKING PREFORMED UNIVERSALJOINT YOKE	EA	
1	9	XAOZZ	A Not 151	7059816	19207	.WASHER SPLIT UNIVERSALJOINT YOKE	EA	
1	10	PAOZZ	2520-00-769-7608	7697608	19207	.CAP UNIVERSAL JOINT FRONT AXLE	EA	
1	11	XAOZZ		11660459	19207	.SHAFT PROPELLER WHEEL DRIVE	EA	
1	12	PAOZZ	2520-00-578-3109	7340695	19207	YOKE UNIVERSAL WHEEL DRIVE	EA	
1	13	KFOZZ		11669161-1	19207	-SEAL PLAIN ENCASED PART OF WHEEL SPINDLE BEARING SEAL KIT, 5704849	EA	
1	14	PAOZZ	3110-00-727-6901	8762093	19207	BEARING CONE PART OF WHEEL SPINDLE BEARING KIT 5702247	EA	
1	15	PAOZZ	3110-00-678-1862	7536132	19207	BEARING CUP PART OF WHEEL SPINDLE BEARING KIT-5702247	EA	
1	16	PAOZZ	2530-00-150-7852	8712391	19207	SUPPORT WHEEL FRONT LEFT MACHINED	EA	
1	16	PAOZZ	2530-00-156-9422	8712392	19207	SUPPORT WHEEL FRONT RIGHT MACHINED	EA	
1	17	KFOZZ		11669190	19207	SLEEVE, WEAR PART OF KIT 5704849	EA	
1	18	KFOZZ		7996801	19207	SEAL PLAIN ENCASED PART OF WHEEL SPINDLE BEARING SEAL KIT,	EA	
1	19	PAOZZ	2530-00-176-3337	11669161-2	19207	SPINDLE ASSEMBLY FRONT LEFT	EA	
1	20	KFOZZ		8754440	19207	-WASHER FLAT PART OF WHEEL SPINDLE BEARING KIT, 5702247	EA	
1	21	KFOZZ		73 31296	19207	NUT HEXAGON PART OF WHEEL SPINDLE BEARING KIT,5702247	EA	
1	22	PAOZZ	2590-00-861-9989	10885047	19207	NUT LIFTING EYE AIR DROP FRONT WHEEL LEFT	EA	
1	23	PAOZZ	2530-00-073-5364	10885048	19204	EYE WHEFL HUB LIFTING FRONT WHEEL LEFT	EA	
1	24	PAOZZ	5315-00-011-9120	MS 2466 5-287	96906	PIN COTTER-WHEEL SPINDLE NUT, PART OF KIT 5702247PART OF KIT P/N 5702247	EA	
1	25	PAOZZ	5306-00-177-5602	11630596	19207	BOLT, WHEEL SPINDLE FRONT	EA	-
1	26	PAOZZ	5305-00-145-0616	8754698	19207	BOLT MACHINE FRONT WHEEL SUPPORT BRAKE PLATE	EA	
1	27	PAOZZ	5310-00-209-0965	MS 35 33 8-47	96906	BRAKE PLATE RH 4	EA	
1	28	XDOZZ		271431	21450		EA	
61	29	PAOZZ	2520-00-176-3334	11660458	19207	SHAFT PROPELLER FRONT WHEEL DRIVE WITH UNIVERSAL JOINT	EA	
61	30	PAOZZ	2520-00-176-3333	11660455	19207	YOKE UNIVERSAL FRONT WHEEL DRIVE	EA	
						129		

(1) LUSTR	Comment of	(2)	(3)	(4)	(5)	TM9-2320-21 R-20P	(7)	(8
(a) FIG NO.	(b) ITEM NO.	SMR CODE	FEDERAL STOCK NUMBER	PART NUMBER	FSCM	DESCRIPTION  USABLE ON CODE	U/M	IN IN UN
61	31	PAOZZ	5306-00-816-5991	MS35764-1048	96906	BOLT SELF LOCKING HEXAGON HEAD 7-16 20UNF2AXIIN-TO ATTACH STEERING ARM-LHIUSED WITH SUPPORTS 2530001778287 AND	EA	
61	32	PAOZZ	5310-00-891-1711	MS 35691-25	96906	NUT PLAIN HEXAGON 7-16 14UNC2B-STERING ARM STOP-RH	EA	
61	33	PAOZZ	5305-00-045-1988	MS90725-87	96906		EA	
61 61 61 61 61	14 15 20 21 24	PAOZZ	2530-00-887-1341	5702247	19207	PARTS KIT	EA EA EA EA	
61 61 61 61 61	1 2 3 4 5	PAOZZ	2520-00-176-3331	5703383	19207	NUT PLAIN HEXAGON WASHER CROSS ASSEMBLY SNAP RING	EA EA EA EA	
61	34	KFOZZ		11669161	19207	SLEEVE, WEAR PART OF KIT 5704849	EA	
61 61 61 61	13 17 18 34	PAOZZ	2530-01-057-5717	5704849	19207	SEAL SLEEVE SEAL	EA EA EA EA	
						Market Company of the		
		den pro-			100	Tally (1995) - Tally - Le Stammi Lemmy Server me region of the server of		
						gota jenania (2006) (j. 1. jenania potatika je vskre) samanja i gota jenania (2009) (j. 1. jenania) gotan jenan (2001) (j. 1. jenania)		
						nero grantena (1836) de la algentica (1865 de nombrato) documbra. Respublicarios		
1								
							Market State	
			randa gantii yyd 19-ddynad a 19			Department of the State of the State of the State of Stat		
						property (1921) 10 gradus materials are pr		
	7					130		

THIS PAGE INTENTIONALLY LEFT BLANK

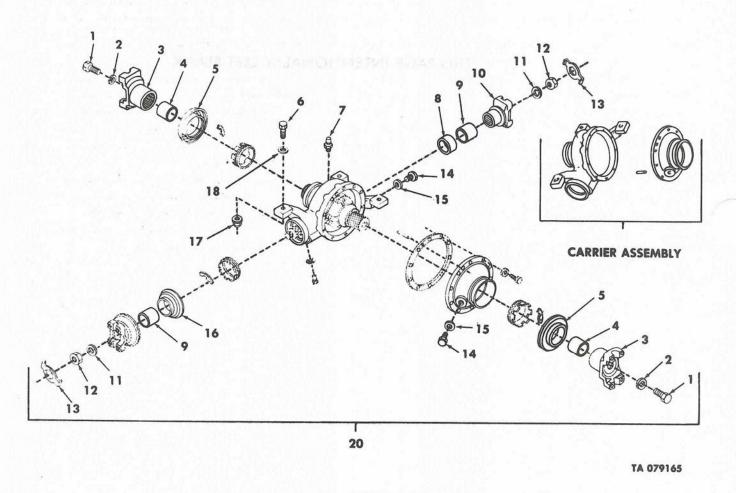


Figure 62. Rear Differential Assembly.

	(2)	(3)	(4)	(5)	(6)	(7)	(1
(b)	SMR	FEDERAL	PART		DESCRIPTION		IN O
NO.	CODE	NUMBER	NUMBER	FSCM	USABLE ON CODE	U/M	
					GROUP 1102 DIFFERENTIAL, REAR		
1	PAOZZ	5305-00-709-8283	MS90727-84	96906	SCREW CAP HEXAGON HEAD 7-16 20UNF2AX7-BIN-UNIVERSAL JOINT FLANGE ATTACHING	EA	
2	PAOZZ	5310-00-209-0965	MS 35338-47	96906	.WASHER LOCK-FOR 7-16 SCREW SIZE-UNIVERSAL JOINT FLANGE	EA	
3	PAOZZ	2520-00-912-3056	10950772	19207	.FLANGE COMPANION UNIVERSAL JOINT	EA	
4	KFOZZ		11669189-2	19207	SLEEVE PART OF KIT 5704848	EA	
. 5	KFOZZ		12259428	19207	SEAL PLAIN ENCASED PART OF KIT 5704848	EA	
6	PAOZZ	5305-00-710-4195	MS90726-90	96906	SCREW CAP HEXAGON HEAD 7-16 20UNF2AX1 3-4IN-DIFFERENTIAL MOUNTING	EA	
7	PAOZZ	4820-00-678-2969	8359956	19207	.VALVE AIR PRESSURE DIFFERENTIAL CARRIER	EA	
8	KFOZZ		11669194-1	19207	SEAL PLAIN ENCASED PART OF KIT 5704848	EA	
9	KFOZZ		11669189-3	19207	SLEEVE PART OF KIT 5704848	EA	
10	PAGZZ	2520-00-832-6047	8359973	19207	.FLANGE ASSEMBLY PINION SHAFT	EA	1
11	PAOZZ	5310-00-655-9541	8754688	19207	.WASHER FLAT PINION SHAFT FLANGE	EA	
12	PAOZZ	5310-00-832-6185	8754689	19207	.NUT PLAIN HEXAGON PINION SHAFT FLANGE	EA	
13	PAOZZ	5340-00-125-3911	10885570	19207	.WASHER KEY PINION SHAFT FLANGE	EA	
				96906	-PLUG MACHINE-DIFFERENTIAL DRAIN AND FILL	EA	
15	PACZZ			96906	-GASKET DIFFERENTIAL DRAIN AND FILL PLUG	EA	
22.00	V 2012 Y 201		12259426	19207	SEAL ASSEMBLY PART OF KIT 5704848	EA	
		5310-00-935-3607		96906	.NUT SELF LOCKING FLANGED 7-16 20UVF28-DIFFERENTIAL MOUNTING	EA	
1 700				19207	.WASHER FLAT DIFFERENTIAL MOUNTING	EA	
				19207		EA	
						EA	
4 5 8 9	-1.000	22 034 0303			SLEEVE SEAL SLEEVE SEAL SLEEVE SEAL	EA EA EA EA	
							İ
1							
	3						
	100	i i i i i i i i i i i i i i i i i i i					
77		7					
		1. 1					
- 1		1247 4 14			133	1	
	1 2 3 4 5 6 7 8 9 10 11 12 13 14 15 16 17 18 19	(b) ITEM SMR NO. CODE  1 PAOZZ 2 PAOZZ 3 PAOZZ 4 KFOZZ 6 PAOZZ 7 PAOZZ 8 KFOZZ 6 PAOZZ 11 PAOZZ 11 PAOZZ 12 PAOZZ 13 PAOZZ 14 PAOZZ 15 PAOZZ 15 PAOZZ 16 KFOZZ 17 PAOZZ 18 PAOZZ 19 PAOZZ 18 PAOZZ 19 PAOHO PAOZZ 19 PAOHO	TEM   SMR   STOCK   NUMBER   NO.   CODE   NUMBER   STOCK   ST	TEM   SMR   FEDERAL   STOCK   NUMBER   Description   SMR   NUMBER   MBER   NUMBER   NUMBER NUMBER   NUMBER NUMBER   NUMBER NUMBER   NUMBER NUMBER   NUMBER NUMBER   NUMBER NUMBER   NUMBER NUMBER   NUMBER NUMBER   NUMBER NUMBER   NUMBER NUMBER NUMBER   NUMBER NUMBER NUMBER NUMBER NUMBER NUMBER NUMBER NUMBER NUMBER NUMBER NUMBER NUMBER NU	PADIZ   PADI		

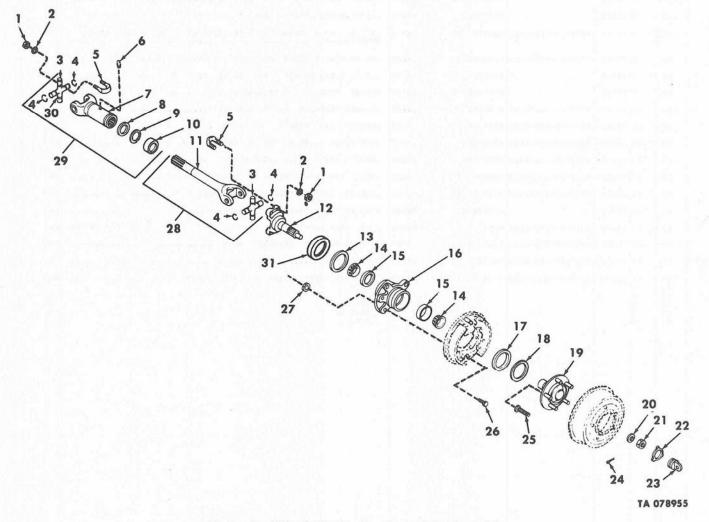


Figure 63. Wheel Mechanism Rear Axle Assembly.

(1		TION II	(3)	(4)	(5)	TM9-2320-218-20P	1 4-1	
	RATION		,,,,	(4)	(0)		(7)	1
(a) FIG	(b) ITEM	0110	FEDERAL			DESCRIPTION		
10.	NO.	SMR	STOCK NUMBER	PART NUMBER	FSCM	USABLE ON CODE	U/M	4
								t
						GPOUP 1104 WHEEL MECHANISM		
3	1	PACZZ	5310-00-905-4600	MS51968-6	96906	.NUT,PLAIN,HEXAGON PLAIN HEXAGON 5-16 24UNF2B-WHEEL DRIVE SHAFT CROSS U-BOLT,PART OF KIT 5703383	EA	-
3	2	PAOZZ	5310-00-407-9566	MS35338-45	96906	.WASHER LOCK-FOR 5-16 SCREW SIZE-WHEEL DRIVE SHAFT CROSS U-BOLT, PART OF KIT 5703383	EA	-
3	3	KFOZZ		11660506	19207	.CROSS ASSEMBLY WHEEL DRIVE SHAFT, PART OF KIT 5703383	EA	
3	4	KFOZZ	nth aux Ei	11660454	19207	.PING SNAP PAPT OF KIT 5703383	EA	
3	5	PAOZZ	5306-00-174-4312	5307299	19207	.BOLT U UNIVERSAL JOINT, PART OF KIT 5703383	EA	
3	6	PAOZZ	4730-00-050-4203	MS15001-1	96906	.FITTING LUBRICATION-STRAIGHT-HYDRAULIC-SURFACE CHECK 1-4 28INS 2A-THEEL SHAFT SLEEVE.	EA	
3	7	XAOZZ		11660453	19207	YOKE WHEEL SHAFT SLEEVE	EA	
3	8	PAOZZ	5330-00-151-4056	7059815	19207	.PACKING PREFORMED UNIVERSAL JOINT YOKE	EA	
3	9	26.5		7059816	19207	.WASHER SPLIT UNIVEPSAL JOINT YOKE	EA	
3	10	PAOZZ	2520-00-769-7608	7697608	19207	.CAP DUST PROPELLER UNIVERSAL JOINT YOKE	EA	
3	11	XAOZZ		11660459	19207	SHAFT PROPELLER WHEEL DRIVE	EA	
3	12	PAOZZ	2520-00-678-3109	7340695	19207	YOKE UNIVERSAL WHEEL DIRVE REAR LEFT	EA	1
3	13	PAOZZ	5330-00-678-1759	11669161-1	19207	.SEAL ASSEMBLY WHEEL SPINDLE BEARING PARTS PART OF KIT 5704849.	EA	ı
3	14	PAOZZ	3110-00-727-6901	8762093	19207	.CONE AND ROLLERS WHEEL SPINDLE BEARING, PART OF KIT 5702247	EA	
3	15	PAOZZ	3110-00-678-1862	7536132	19207	.CUP TAPERED ROLLER WHEEL SPINDLE BEARING, PART OF KIT 5702247	EA	
3	16	PAOZZ	2530-00-792-8639	10885113	19207	SUPPORT LEFT REAR WHEEL	EA	
3	17	*KFOZZ		11669160	19207	SLEEVE, WEAR PART OF KIT 5704849	EA	
3	18	PAOZZ	5330-00-678-3042	11669161-2	19207	SEAL PLAIN ENCASED PHREL SPINDLE BEARING SEAL PART OF KIT 5704849	EA	
3	19	PAOZZ	2530-00-176-3337	11644854	19207	SPINDLE ASSEMBLY REAP, RIGHT	EA	
3	20	KFOZZ	THE STATE OF	8754440	19207	.WASHER FLAT WHFEL SPINDLE BEARING, PART OF KIT 5702247	EA	
3	21	KFOZZ		7331296	19207	.NUT HEXAGON WHEEL SPINDLE BEARING, PART OF KIT 5702247	EA	
3	22	PAOZZ	2590-00-861-9989	10885047	19207	NUT LIFTING EYE AIR DROP REAR LEFT	EA	
3	23	PAOZZ	2530-00-073-5364	10885048	19204	EYE LIFTING REAR WHEEL LEFT	EA	
3	24	PAOZZ	5315-00-011-9120	MS24665-287	96906	.PIN COTTER-WHEEL SPINDLE NUT, PART OF KIT 5702247	EA	
3	25	PAOZZ	5306-00-177-5602	11630596	19207	BOLT SHOULDER WHEEL SPINDLE	EA	
3	26	PAOZZ	5306-00-181-0933	10885112	19207	BOLT, MACHINE BRAKE BACKING PLATE REAR LEFT178,243,910	EA	
3	27	PAOZZ	5310-00-935-3607	MS51988	96906	NUT SELF LOCKING FLANGED 7-16-20UNF2B-REAR WHEEL BRAKE BACKING PLATE-IH.	EA	
3	28	PAOZZ	2520-00-176-3334	11660458	19207	SHAFT AND CROSS WHEEL DRIVE	EA	
3	29	PAOZZ	2520-00-176-3333	11660455	19207	YOKE UNIVERSAL JOINT WHEEL DRIVE	EA	
3	30	XDOZZ		271431	21450	FITTING, GREASE, PPESS IN, U-JOINT	EA	
	31	KFOZZ		11669161	19207	SLEEVE, WEAR PART OF KIT 5704849	EA	
3		PAOZZ	2520-00-176-3331	5703383	19207	PARTS KIT UNIVERSAL	EA	
3	1 2		7 July 1999			NUT WASHER	EA	
3 3	·3 4 5					CROSS SNAP RING U-BOLT	EA EA EA	
						135		

SECTION II TM9-2320-218-20P (1) (3) (2) (4) (5) (6) (7) (8) ILLUSTRATION OTY INC IN UNIT DESCRIPTION (b) ITEM NO. FEDERAL STOCK NUMBER (a) FIG NO. SMR PART NUMBER FSCM U/M USABLE ON CODE. PARTS KIT, WHEEL SPINDLE BEARING....
BEARING CONE
BEARING CUP
WASHER
NUT
COTTER PIN PAOZZ 2530-00-887-1341 5702247 19207 63 63 63 63 63 EA EA EA EA 1 2 1 1 14 15 20 21 24 PARTS KIT SPINDLE BEARING SEAL AND SLEEVE......SEAL SLEEVE SEAL SLEEVE EA EA EA EA 63 63 63 63 PAOZZ 2530-01-057-5717 5704849 19207 1 1 1 1 1 13 17 18 31 136

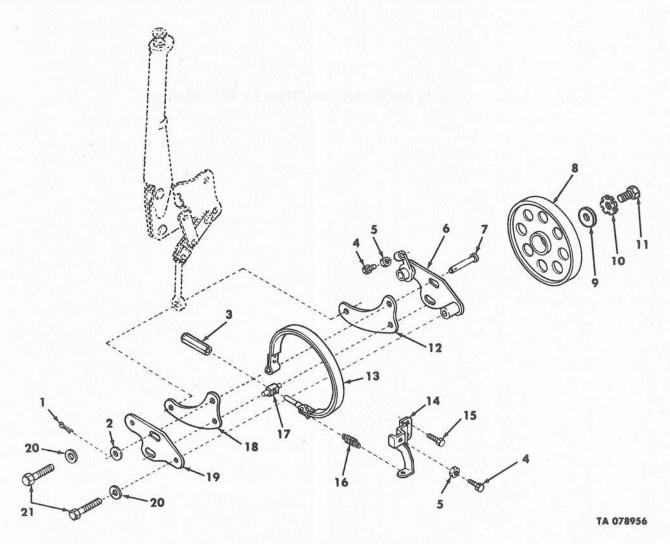
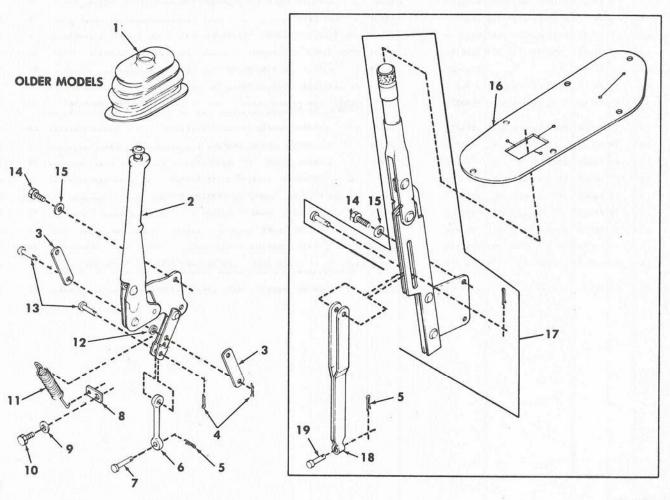


Figure 64. Handbrake Assembly.

(1)		(2)	(3)	(4)	(5)	(6) TM9-2320-218-20P	(7)	(
USTRA	ATION					DESCRIPTION		a
a) IG O.	(b) ITEM NO.	SMR CODE	FEDERAL STOCK NUMBER	PART NUMBER	FSCM		и/м	U
-	110.	0002	NOMBER	NOMBER	T SOM	USABLE ON CODE	O/W	_
64	1	PAOZZ	5315-00-839-5821	MS24665-351	96906	GROUP: 1201 HAND BRAKES PIN COTTER-CLEVIS PIN-PARKING BRAKE	EA	
4	2	PAOZZ	5310-00-080-6004	MS 27183-14	96906	WASHER FLAT-FOR 3-8 SCREW SIZE-CLEVIS PIN-PARKING BRAKE	EA	
54	3	PAGZZ	2530-00-578-3053	8754282	19207	NUT ADJUSTING HANDBRAKEBAND	EA	
4	4	PAOZZ	5305-00-267-8974	MS90726-8	96906	SCREW CAP HEXAGON HEAD 1-4 28UNF2AX1IN-PARKING BRAKE ADJUSTING SPRING	EA	
4	5	PAOZZ	5310-00-971-7989	MS35691-5	96906	NUT PLAIN HEXAGON 1-4 28UNF2B-PARKING BRAKE ADJUSTING SPRING	EA	
4	6	PAOZZ	2530-00-150-7916	8754279	19207	SUPPORT PARKING	EA	
4	7	PAOZZ	5315-00-832-6145	8754278	19207	PIN STRAIGHT HEADED CLEVIS PARKING BRAKE ACTUATING LEVER	EA	
4	8	PAOZZ	2530-00-125-8721	10885540	19207	DRUM BRAKE HANDBRAKE	EA	
4	9	XBOZZ		7046603	19207	WASHER FLAT PARKING BRAKE DRUM RETAINING	EA	
4	10	PAOZZ	5310-00-168-2941	8754288	19207	WASHER FLAT PARKING BRAKE DRUM RETAINING	EA	
4		PAOZZ	5305-00-709-8516		96906	SCREW CAP HEXAGON HEAD 7-16 20UNF2AX1 1-8IN-PARKING BRAKE	EA	
4		PAOZZ	2530-00-578-1285		19207	DRUM RETAINING BRAKE LEFT	EA	
		PAOZZ						
4			2530-00-678-1284		19207	BAND ASSEMBLY PARKING BRAKE	EA	
4		PAOZZ	2530-00-136-1185		19207	SUPPORT PARK BRAKE HANDBRAKE BAND	EA	
4	15	PAOZZ	5305-00-019-1676	7520725	19207	SCREW, ASSEMBLED PARKING BRAKE SUPPORT	EA	
4	16	PAOZZ	5360-00-678-3105	8754285	19207	SPRING HELICAL ADJUSTING PARKING BRAKE	EA	
4	17	PAOZZ	5315-00-177-7980	8754277	19207	TRUNION PARKING HAND BRAKE BAND	EA	
4	18	PAOZZ	2530-00-150-7915	8754276	19207	LEVER PARKING BRAKE RIGHT	EA	
4	19	PAOZZ	5365-00-150-7853	8754354	19207	SPACER PLATE PARKING BRAKE	EA	
4	20	PAOZZ	5310-00-685-3228	MS35333-43	96906	WASHER LOCK-FOR 7-16 SCREW SIZE-TO ATTACH PARKING BRAKE SUPPORT.	EA	
54	21	PAOZZ	5306-00-481-9487	8754281	19207	BOLT MACHINE PARKING BRAKE LEVER SUPPORT	EA	
				1500000				
				100000000000000000000000000000000000000				
	924							
		- April						
				g-Aligand N.				
						ALADAMA AND AND AND AND AND AND AND AND AND AN		
7.	110	i soli						
	-							
							1	1



TA 078957

Figure 65. Handbrake Lever.

(3) FEDERAL STOCK NUMBER  30-00-578-2971 30-00-578-1789 40-00-177-7983 15-00-187-9538 15-00-187-9538 15-00-510-4220 30-00-177-9293 15-00-510-4220 30-00-150-7834 10-00-627-6128 05-00-269-3211 60-00-973-3187 65-00-417-2855	7035426 8754272 MS24665-349 MS24665-281 8754274 544190 10921897 MS35335-35 MS 90725-60	19207 19207 19207 19207 96906 19207 21450 19207 96906	GROUP 1201 CONTINUED  BELLOWS RUBBER HAND BRAKE LEVER, PART OF KIT 5702243	EA EA EA EA EA EA	(8) QT'INC INC IN UNI
STOCK NUMBER  30-00-578-2971  30-00-678-1789  40-00-177-7983  15-00-187-9538  15-00-839-2326  40-00-177-9293  15-00-510-4220  30-00-150-7834  10-00-627-6128  05-00-269-3211  60-00-973-3187  65-00-417-2855	NUMBER  8754289  7035426  8754272  MS24665-349  MS24665-281  8754274  544190  10921897  MS35335-35  MS 90725-60	19207 19207 19207 96906 96906 19207 21450 19207 96906	GROUP 1201 CONTINUED  BELLOWS RUBBER HAND BRAKE LEVER, PART OF KIT 5702243	EA EA EA EA EA	INC
30-00-578-2971 30-00-678-1789 40-00-177-7983 15-00-187-9538 15-00-839-2326 40-00-177-9293 15-00-510-4220 30-00-150-7834 10-00-627-6128 05-00-269-3211 60-00-973-3187	8754289 7035426 8754272 MS24665-349 MS24665-281 8754274 544190 10921897 MS35335-35 MS 90725-60	19207 19207 19207 96906 96906 19207 21450 19207 96906	GROUP 1201 CONTINUED  BELLOWS RUBBER HAND BRAKE LEVER, PART OF KIT 5702243	EA EA EA EA EA	UN
30-00-578-1789 40-00-177-7983 15-00-187-9538 15-00-839-2326 40-00-177-9293 15-00-510-4220 30-00-150-7834 10-00-627-6128 05-00-269-3211 60-00-973-3187 65-00-417-2855	7035426 8754272 MS24665-349 MS24665-281 8754274 544190 10921897 MS35335-35 MS 90725-60	19207 19207 96906 96906 19207 21450 19207 96906	BELLOWS RUBBER HAND BRAKE LEVER, PART OF KIT 5702243	EA EA EA EA	
30-00-578-1789 40-00-177-7983 15-00-187-9538 15-00-839-2326 40-00-177-9293 15-00-510-4220 30-00-150-7834 10-00-627-6128 05-00-269-3211 60-00-973-3187 65-00-417-2855	7035426 8754272 MS24665-349 MS24665-281 8754274 544190 10921897 MS35335-35 MS 90725-60	19207 19207 96906 96906 19207 21450 19207 96906	PART OF KIT P/N 5702243	EA EA EA EA	
40-00-177-7983 15-00-187-9538 15-00-839-2326 40-00-177-9293 15-00-510-4220 30-00-150-7834 10-00-627-6128 05-00-269-3211 60-00-973-3187 65-00-417-2855	8754272 MS24665-349 MS24665-281 8754274 544190 10921897 MS35335-35 MS 90725-60	19207 96906 96906 19207 21450 19207 96906	LINK PARKING BRAKE HANDLE ASSEMBLY TO ROD178,243,910,911  PIN COTTER-TO ATTACH LINK 2-HANDLE ASSEMBLY TO ROD 1178 243,910,911  PIN COTTER-PARKING BRAKE LEVER LINK RETAINING,PART OF KIT 5703312 PART OF KIT P/V 5703312	EA EA EA EA	
15-00-187-9538 15-00-839-2326 40-00-177-9293 15-00-510-4220 30-00-150-7834 10-00-627-6128 05-00-269-3211 60-00-973-3187 65-00-417-2855	MS24665-349 MS24665-281 8754274 544190 10921897 MS35335-35 MS90725-60	96906 96906 19207 21450 19207 96906	PIN COTTER-TO ATTACH LINK 2-HANDLE ASSEMBLY TO ROD 1178 243,910,911  PIN COTTER-PARKING BRAKE LEVER LINK RETAINING, PART OF KIT 5703312 PART OF KIT P/N 5703312  ROD PARKING BRAKE HANDLE ASSEMBLY TO PARKING BRAKE BAND 178,243,910,911  PIN STRAIGHT HEADED PARKING BRAKE LEVER ROD LOWER178,243 910,911  PLATE SPRING ANCHOR PARKING BRAKE	EA EA EA	
15-00-839-2326 40-00-177-9293 15-00-510-4220 30-00-150-7834 10-00-627-6128 05-00-269-3211 60-00-973-3187 65-00-417-2855	MS 2466 5-281 8754274 544190 10921897 MS 35335-35 MS 90725-60	96906 19207 21450 19207 96906	243,910,911  PIN COTTER-PARKING BRAKE LEVER LINK RETAINING, PART OF KIT 5703312 PART OF KIT P/N 5703312  ROD PARKING BRAKE HANDLE ASSEMBLY TO PARKING BRAKE BAND 178,243,910,911  PIN STRAIGHT HEADED PARKING BRAKE LEVER ROD LOWER178,243 910,911  PLATE SPRING ANCHOR PARKING BRAKE	EA EA EA	
40-00-177-9293 15-00-510-4220 30-00-150-7834 10-00-627-6128 05-00-269-3211 60-00-973-3187 65-00-417-2855	8754274 544190 10921897 MS35335-35 MS 90725-60	19207 21450 19207 96906	PARKING BRAKE HANDLE ASSEMBLY TO PARKING BRAKE BAND  178,243,910,911  PIN STRAIGHT HEADED PARKING BRAKE LEVER ROD LOWER178,243 910,911  PLATE SPRING ANCHOR PARKING BRAKE	EA EA	
15-00-510-4220 30-00-150-7834 10-00-627-6128 05-00-269-3211 60-00-973-3187 65-00-417-2855	544190 10921897 MS35335-35 MS 90725-60	21450 19207 96906	PIN STRAIGHT HEADED PARKING BRAKE LEVER ROD LOWER178,243 910,911  PLATE SPRING ANCHOR PARKING BRAKE178,243,910,911  WASHER LOCK-FOR 3-8 SCREW SIZE-PARKING BRAKE SPRING RETAINER	EA EA	
30-00-150-7834 10-00-627-6128 05-00-269-3211 60-00-973-3187 65-00-417-2855	10921897 MS35335-35 MS 90725-60	19207 96906	910,911  PLATE SPRING ANCHOR PARKING BRAKE178,243,910,911  WASHER LOCK-FOR 3-8 SCREW SIZE-PARKING BRAKE SPRING RETAINER	EA	
10-00-627-6128 05-00-269-3211 60-00-973-3187 65-00-417-2855	MS35335-35 MS90725-60	96906	WASHER LOCK-FOR 3-8 SCREW SIZE-PARKING BRAKE SPRING RETAINER		
05-00-269-3211 60-00-973-3187 65-00-417-2855	MS 90725-60			EA	
60-00-973-3187 65-00-417-2855		96906			
65-00-417-2855	10921895		SCREW CAP HEXAGON HEAD 3-8 16UNC2AXIIN-PARKING BRAKE SPRING PLATE ATTACHING	EA	
		19207	SPRING HELICAL PARK BRAKE RELEASE178,243,910,911	EA	
15-00-238-5663	8754273	19207	SPACER SLFEVE PARKING BRAKE LINK	EA	
	7368813	19207	PIN CLEVIS PARKING BRAKE HANDLE LINKAGE178,243,910,911	EA	
05-00-269-3210	MS90725-59	96906	SCREW CAP HEXAGON HEAD 3-8 16UNC 2AX7-8IN-PARKING BRAKE LEVER ASSEMBLY ATTACHING, PART OF KIT 5703312	EA	
10-00-637-9541	MS 35338-46	96906	-WASHER LOCK-FOR 3-8 SCREW SIZE-PARKING BRAKE LEVER ASSEMBLY ATTACHING, PART OF KIT 5703312 PART OF KIT P/N 5703312	EA	
30-00-470-1525	11644833	19207	SHIELD DUST PARKING BRAKE USED WITH LEVER ASSY 11598960 ONLY (USED WITH LEVER 11598960 ONLY), PART OF KIT 5703312	EA	
30-00-463-3840	11598960	19207	HANDLE ASSEMBLY PART OF PARKING BRAKE KIT 5703312	EA	
	11598973	19207	*LINK PARKING BRAKE PART OF PARKING BRAKE KIT 5703312	EA	
15-00-754-0848	MS 35810-3	96906	PIN, CLEVIS REPAIR PART FOR PARKING BRAKE PARTS KIT,5703312	EA	
30-00-832-6053	5703312	19207	PARTS KIT PARKING	EA EA EA EA EA EA	
3	0-00-463-3840 5-00-754-0848	10-00-470-1525 11644833 10-00-463-3840 11598960 11598973 15-00-754-0848 MS35810-3 5703312	10-00-463-3840 11598960 19207 11598973 19207 5-00-754-0848 MS35810-3 96906	ONLY (USED WITH LEVER 11598960 ONLY), PART OF KIT 5703312  PART OF KIT P/N 5703312,5702243  HANDLE ASSEMBLY PART OF PARKING BRAKE KIT 5703312  LINK PARKING BRAKE PART OF PARKING BRAKE KIT 5703312  PART OF KIT P/N 5703312  PART OF KIT P/N 5703312  PIN, CLEVIS REPAIR PART FOR PARKING BRAKE PARTS KIT,5703312  PART OF KIT P/N 5703312  PART OF KIT P/N 5703312  PART OF KIT P/N 5703312  PART OF KIT PARKING BRAKE PARTS KIT,5703312   ONLY (USED WITH LEVER 11598960 ONLY), PART OF KIT 5703312 PART OF KIT P/N 5703312, 5702243	

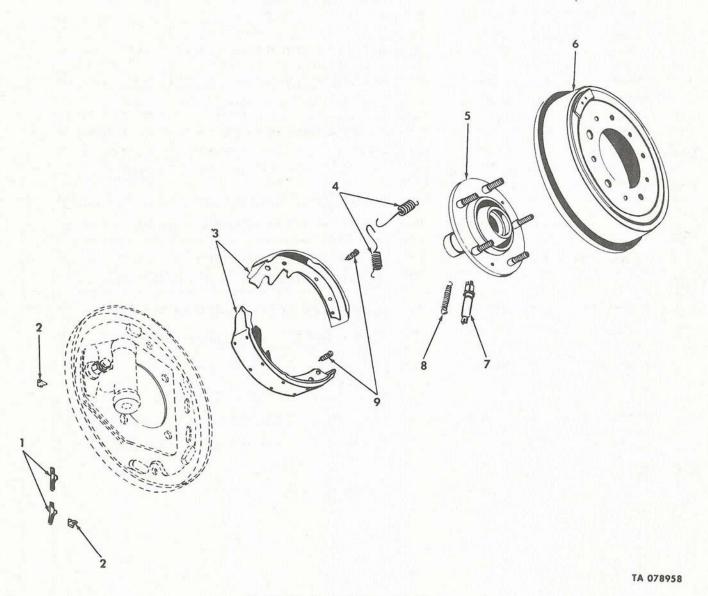


Figure 66. Brake Shoes and Drum.

(1)	ION_	(2)	(3)	(4)	(5)	TM9-2320-218-20P	(7)	Г
USTR	ATION					DESCRIPTION		1
a) IG	(b) ITEM	SMR	FEDERAL	PART				
0.	NO.	CODE	NUMBER	NUMBER	FSCM	USABLE ON CODE.	U/M	
				***************************************				T
					1 50	GROUP 1202 SERVICE BRAKES		
6	1	PAOZZ	5340-00-700-1423	7001423	19207	PLUG, PROTECTIVE ADJUSTIGHOLE BRAKE LEFT	EA	
6	2	PAOZZ	2530-00-135-8973	7025882	19207	ANCHOR BRAKE SHOE HOLD DOWN LEFT	EA	
6	3	KFOZZ		11669180	19207	BRAKE SHOE PART OF KIT 5704605 PART OF KIT P/N 5704887	EA	
6	4	KFOZZ		7025881	19207	.SPRING HELICAL BRAKE SHOE SPRING, PART OF KIT 5702244	EA	
6	5	PAOZZ	2530-00-176-3337	11644854	19207	SPINDLE ASSEMBLY FRONT AND REAR AXLE	EA	
6	6	PAOZZ	2530-00-678-3075	7025887	19207	DRUM BRAKE SERVICE BRAKES FRONT	EA	
5	7	PAOZZ	2530-00-678-6119	7025878	19207	SCREW ASSEMBLY BRAKE SHOE ADJUSTING LEFT	EA	
6	7	KFOZZ		12275100	19207	SCREW, BRAKE ADJUSTING (BONDED SHOES) PT OF KIT 5704888 5704889	EA	
6	8	KFOZZ		12275101	19207	SPRING, RETURN (BONDED BRAKE SHOES) PART OF KIT 5704888,5704889	EA	
6	8	PAOZZ	5360-00-664-5344	5303469	19207	.SPRING RETURN BRAKE SHOE SPRING, PART OF KIT 5702244	EA	
6	9	KFOZZ	total in the	7025883	19207	.SPRING HELICAL BRAKE SHOE SPRING PART OF KIT 5702244	EA	
6		PAOZZ	2530-00-887-1342	5702244	19207	SPRING SET HELICAL BRAKE SHOE	EA	
6	8					SPRING HELICAL SPRING RETURN	EA EA	
6	9				1	SPRING HELICAL	EA	
6	3	PAOZZ	2530-01-058-7420	5704887	19207	BRAKE SHOE SET SERVICE BRAKE BONDEDBRAKE SHOE INSTRUCTION SHEET	EA EA	
6		PAOZZ	2530-01-060-7172	5704888	19207	PARTS KIT SERVICE BRAKES (BONDED SHOES)	EA	
6	7					BRAKE SHOE SCREW, ADJUSTING	EA	
6	8		2 2 14 1 2			SPRING INSTRUCTION SHEET	EA	
6	7	PAOZZ	2530-01-060-7171	5704889	19207	KIT, REPAIR SERVICE BRAKE SCREW ASSEMBLY AND SPRING (BONDLD)	EA EA	
6	8					SPRING INSTRUCTION SHEET	EA	
							10	
		1977						
			14					
			1 1 1 1 1 1 1 1 1 1 1 1 1 1 1 1 1 1 1 1					
	110		- The result					
			1 1/2 1					
			232 = 1					
	1						1	
			Section 1					
			9.0					
						143		

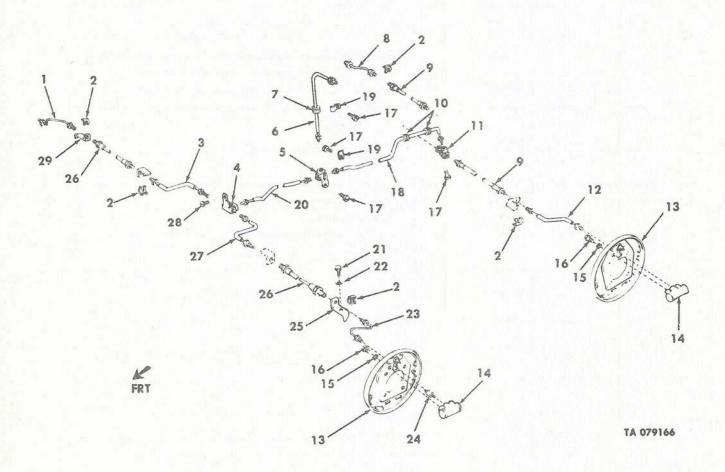


Figure 67. Brake Lines and Wheel Cylinders (M151, M151A1, M151A1C, and M718).

(1)		(2)	(3)	(4)	(5)	(6) TM9-2320-218-20P	(7)	(
(a)	ATION (b)		FEDERAL			DESCRIPTION		0
FIG	ITEM	SMR	STOCK	PART				1
10.	NO.	CODE	NUMBER	NUMBER	FSCM	USABLE ON CODE	U/M	-
						GROUP 1204 HYDRAULIC BRAKE SYSTEM		
67	1	MF000		8712396	19207	TUBE ASSEMBLY METAL FRONT BRAKE RIGHT HAND OUTER(FABRICATE FROM)2 INVERTED NUTS 4730002889390 AND 8 IN TUBE STEEL 4710002898165	EA	
67	2	PAOZZ	2530-00-578-1753	7331407	19207	CLIP HAND BRAKE CAB BRAKE LINE	EA	
67	3	MF000		11630516	19207	TUBE ASSEMBLY FRONT BRAKE RIGHT HAND INNER(FABRICATE FROM) 2 NUTS 4730002889390, 19 IN TUBE FLEXIBLE 5975010108919 AND 21 IN TUBE STEEL4710002898165	EΑ	
67	4	XBOZZ		11630514	19207	JUNCTION FRONT-BRAKE LINE	EA	
67	5	PAOZZ	4730-00-678-1879	7345125	19207	CONNECTOR MULTIPLE INTERMEDIATE BRAKE TUBE PRESSURE	EA	
67	6	MFOZZ		7345124	19207	TUBE ASSEMBLY METAL BRAKE MASTER CYLINDER DUTLET (FABRICATE FROM) 2 NUTS 4730002889390, 17 IN TUBE FLEXIBLE 5975010108919 AND 19 IN 4710002898165	EA	
67	7	PAOZZ	5325-00-832-7445	11598976	19207	GROMMET PLASTIC MASTER CYLINDER OUTLET TUBE178,243,910	EA	
67	8	MFOZZ		7345139	19207	TUBE ASSEMBLY METAL REAR BRAKE RIGHT HAND, FABRICATE FROM 2 NUTS 4730002889390, 21IN TUBE FLEXIBLE 5975010108919 AND 23 IN TUBE STEEL 4710002898165	EA	
67	9	PAOZZ	2530-00-678-3102	8359976	19207	HOSE ASSEMBLY REAR BRAKE	EA	
67	10	PAOZZ	5325-00-754-2240	MS 3549 0-11	96906	GROMMET RUBBER-REAR INTERMEDIATE BRAKE TUBE178,243,910 911	EA	
67	11	PADZZ	4730-00-678-1880	7345136	19207	CONNECTOR REAR BRAKE TUBE TUBE178,243,910,911	EA	
67	12	MFOZZ	ME THE MENT	7345138	19207	TUBE ASSEMBLY METAL REAR BRAKE LEFT HAND, FABRICATE FROM 2 NUTS 4730002889390 21 IN TUBE FLEXIBLE 5975010108919 AND 23	EA	
						NUTS 4730002889390 21 IN TUBE FLEXIBLE 5975010108919 AND 23 INCH TUBE STEEL 4710002898165		
67	13	PAOZZ	2530-00-135-8975	10885144	19207	PLATE ASSEMBLY, BRAKE BACKING	EA	
67	14	XDOZZ		11669158	19207	CYLINDER ASSY WHEEL WHEEL CYLINDERS	EA	
67	15	PAOZZ	5310-00-209-0786	MS35335-33	96906	WASHER LOCK-FOR 1-4 SCREW SIZE-WHEEL CYLINUER ATTACHING-LH FRONT AND REAR	EA	
67	16	PAOZZ	5305-00-068-7837	MS90728-5	96906	SCREW CAP HEXAGON HEAD 1-4 20UVC2AX5-8IN-WHEEL CYLINDER ATTACHING-LH FRONT AND REAR-	EA	
67	17	PAOZZ	5305-00-042-4635	424635	21450	SCREW ASSEMBLED BRAKE TJBE CONNECTOR MOUNTING178,243,910	EΑ	
67	18	MFOZZ		10939513	19207	TUBE ASSEMBLY METAL REAR BRAKE INTERMEDIATE(FABRICATE FROM) 2 NUTS 473002889390 44 IN TUBE FLEXIBLE 5975010108919 AND 46 IN TUBE STEEL 4710002898165	EA	
67	19	PAOZZ	5340-00-421-7289	8754269	19207	CLIP ASSEMBLY BRAKE LINE	EA	
67	20	MFOZZ		11630485	19207	TUBE ASSEMBLY METAL FRONT BRAKE INTERMEDIATE, FABRICATE FROM 2 NUTS 473000288939025 IN TUBE FLEXIBLE 5975010108919 AND 27 IN TUBE STEEL 4710002898165	EA	
67	21	PAOZZ	5305-00-267-8973	MS90726-4	96906	SCREW CAP HEXAGON HEAD 1-4 28UNF2AX9-16IN-BRAKE HOSE BRACKET-FRONTLH-	EA	
67	22	PAUZZ	5310-00-582-5965	MS35338-44	96906	WASHER LOCK-FOR 1-4 SCKEW SIZE-BRAKE HOSE BRACKET SCREW-FRONT LH	EA	
67	23	MFOZZ		8712395	19207	TUBE ASSEMBLY FRONT BRAKE LEFT HAND OUTER, FABRICATE FROM 2 NUTS 4730002889390 8 IN TUBE 4710002898165	EA	
67	24	PAOZZ	2530-00-769-7462	7697462	19207	VALVE HYDRAULIC WHEEL CYLINDER BLEEDER	EA	
67	25	XBOZZ		8712393	19207	BRACKET BRAKE HOSE LEFT	EA	
67	26	PAOZZ	4720-00-578-3101	7059147	19207	HOSE ASSEMBLY FRONT BRAKE	EA	
		0						
	1/3	rijo i			1/1/2	145		

(1)	ATION	(2)	(3)	(4)	(5)	TM9-2320-218-20P	(7)	(8
a) IG O.	(b) ITEM NO.	SMR CODE	FEDERAL STOCK NUMBER	PART NUMBER	FSCM	DESCRIPTION  USABLE ON CODE	<b>U/M</b>	IN IN UN
67	27	MFOZZ		11630515	19207	TUBE ASSEMBLY FRONT BRAKE LEFT HAND INNER, FABRICATE FROM 2 NUTS 4730002889390 4 IN TUBE FLEXIBLE 5975010108919 AND 6 IN TUBE STEEL 4710002898165	EA	
7	28	PAOZZ	5305-00-042-4633	424633	21450	SCREW AND WASHER FRONT BRAKE LINE BRACKET ASSY ATTACHING	EA	
57	29	XBOZZ		8712394	19207	BRACKET BRAKE HOSE FRONT RIGHT	EA	
		- 1				146		

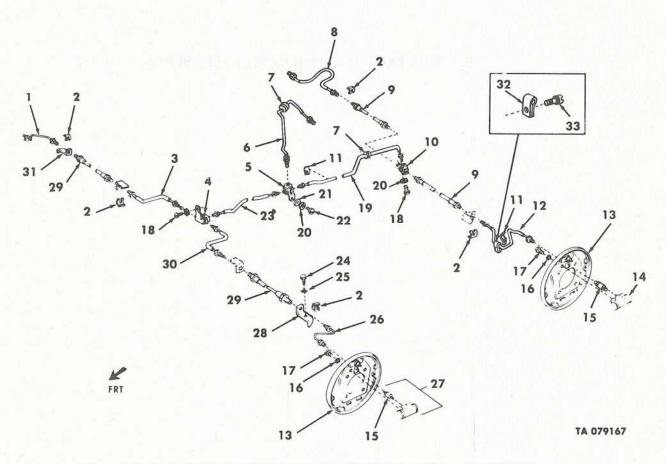


Figure 68. Brake Lines and Wheel Cylinders (M151A2, M825, and M718A1).

(1)		(2)	(3)	(4)	(5)	(6)	(7)	(8)
LUSTR.	ATION (b)		FEDERAL			DESCRIPTION		QT IN
FIG NO.	NO.	SMR CODE	STOCK NUMBER	PART NUMBER	FSCM	USABLE ON CODE	<b>U/M</b>	UI
						GROUP 1204 CONTINJED		
68	1	MFOZZ		8712396	19207	TUBE ASSEMBLY FRONT BRAKE RIGHT HAND OUTER, FABRICATE FROM 2 NUTS 4730002889390, 8 IN STEEL TUBE 4710002898165	EA	
68	2	PAUZZ	2530-00-578-1753	73 31 40 7	19207	CLIP HAND BRAKE CAB BRAKE LINE	EA	
68	3	MFOZZ		11630516	19207	TUBF ASSEMBLY BRAKE FRONT RIGHT HAND INNER, FABRICATE FROM, 2 NUTS 4730002889390,19 IN TUBE FLEXIBLE 5975010108919 AND 21 IN TUBE STEEL 4710002898165	EA	
68	4	PAOZZ	4730-00-176-9488	11639778	19207	FITTING AND BRACKET FRONT BRAKE LINE	EA	
68	5	PAGZZ	4730-00-578-1879	7345125	19207	CUNNECTOR MULTIPLE INTERMEDIATE BRAKE TUBEB30,831,832	EA	
68	6	MFOZZ		11644909	19207	TUBE ASSEMBLY METAL MASTER CYLINDER, FABRICATE FROM, 2 NUTS 473002889390, 27 IN FLEXIBLE TUBING 5975010108919, AND 29 IN STEEL TUBE 4710002898165	EA	
68	7	PAOZZ	5325-00-184-9846	MS35489-10	96906	GROMMET RUBBER-BRAKE LINE-REAR INTERMEDIATE TUBE AND MASTER CYLINDERTUBE	EA	
68	8	MFUZZ		11639770-2	19207	TUBE ASSEMBLY METAL REAR BRAKE RIGHT HAND, FABRICATE FROM, 2 MUTS 4730002889390 541N FLEXIBLE TUBE, 5975010108919, 56 IN STEFL TUBE 4710002898165	EA	
68	9	PAOZZ	2530-00-578-3102	8359976	19207	HOSE ASSEMBLY REAR BRAKE	EA	
68	10	PAUZZ	2530-00-176-9486	11639776	19207	FITTING AND BRACKET REAR BRAKE LINES	EA	
68	11	PAUZZ	5340-00-182-9615	MS 51928-3	96906	CLIP SPRING TENSION-BRAKE LINE RETAINING	EA	
68	12	MFOZZ		11639770-1	19207	TUBE ASSEMBLY METAL REAR BRAKE LEFT HAND, FABRICATE FROM, 2 NUTS 4730002889390,271N FLEXIBLE TUBE 5975010108919,AND 29 IN STEEL TUBE 4710002898165	EA	
68	13	PAOZZ	2530-00-135-8975	10885144	19207	PLATE ASSEMBLY, BRAKE BACKING	EA	
68	14	XD032		11669150	19207	CYLINDER ASSEMBLY HYDRAULIC BRAKE, REAR WHEEL B30, B31, B32	EA	
68	15	PAOZZ	2530-00-769-7462	7697462	19207	VALVE, HYDR AULIC WHEEL CYLINDER	EA	
68	16	PAOZZ	5310-00-209-0780	MS 35 33 5-3 3	96906	WASHER LOCK-FOR 1-4 SCREW SIZE-WHEEL CYLINDER ATTACHING-LH	EA	
68	17	PAOZZ	5305-00-068-7837	MS90728-5	96906	SCREW CAP HEXAGON HEAD 1-4 20UNCZAX5-8IN-WHEEL CYLINDER ATTACHING-LH FRONT	EA	
68	18	PAOZZ	5305-00-068-0501	MS 9072 5-5	96906	SCREW CAP HEXAGON JUNCTION BLOCK ATTACHING 1-4 20 UNC-2A 5-8 IN. LG	EA	
68	19	MFOZZ		11644878	19207	TUBL ASSEMBLY METAL BRAKE REAR INTERMEDIATE, FABRICATE FROM, 2 NUTS 4730002889390,54 IV FLEXIBLE TUBE, 5975010108919, AND 56 IN STEEL TUBE 4710002898165830,831,832	EA	
68	20	PAOZZ	5310-00-821-6269	MS35334-19	96906	WASHER, LOCK INTERNAL TOOTH 1/4 IN NOMINAL SIZE CONNECTOR RETAINING	EA	
68	21	PAOZZ	5310-00-809-4058	MS27183-10	96906	WASHER FLAT-FOR 1-4 SCREW SIZE-CONNECTOR RETAINING-BRAKE LINE	EA	
68	22	PAUZZ	5305-00-068-0505	MS90726-5	96406	SCREW CAP HEXAGON HEAD 1-4 28UNF2AX5-8IN-CONNECTOR RETAINING-SRAKELINE	EA	
68	23	MFOZZ		11644884	19207	TUBE ASSEMBLY BRAKE FRONT INTERMEDIATE, FABRICATE FROM, 2 NUTS 473000288939021 IN FLEXIBLE TUBE 5975010108919 AND 23 IN STEFL TUBE 4710002898165	EA	
68	24	PAUZZ	5305-00-267-8973	MS 90726-4	96906	SCREW CAP HEXAGON HEAD 1-4 28UNFZAX9-16IN-BRAKE HOSE BRACKET-FRONTLH	EA	
68	2.5	PAOZZ	5310-00-582-5965	MS35338-44	96906	WASHER LOCK-FOR 1-4 SCREW SIZE-BRAKE HOSE BRACKET SCREW-FRONT LH	EA	
68	26	MFOZZ		8712395	19207	TUBE ASSEMBLY METAL FRONT BRAKE LEFT HAND OUTER, FABRICATE FROM 2 NUTS 4730002889390 AND 8 IN STEEL TUBE 4710002898165 B30, B31, B32	EA	
68	27	YDOZZ		11669159	19207	CYLINDER ASSY, WHEEL WHEEL CYLINDERS	EA	
						149		-

(1)	)	(2)	(3)	(4)	(5)	TM9-2320-21R-20P	(7)	(8)
a) IG IO.	(b) ITEM NO.	SMR CODE	FEDERAL STOCK NUMBER	PART NUMBER	FSCM	DESCRIPTION  USABLE ON CODE	U/M	QT IN IN UN
		124			77	USABLE ON CODE		1-6
68	28	XBOZZ		8712393	19207	BRACKET BRAKE HOSE LEFT	EA	
68	29	PAOZZ	4720-00-678-3101	7059147	19207	HOSE ASSEMBLY FRONT BRAKE	EA	
68	30	MFOZZ		11630515	19207	TUBE ASSEMBLY METAL FRONT BRAKE LEFT HAND INNER, FABRICATE FROM, 2 NUTS 473000 2889390, 4 IN FLEXIBLE TUBE 5975010108919 AND 6 IN STEEL TUBE 4710002898165	EA	
68	31	XBOZZ		8712394	19207	BRACKET BRAKE HOSE FRONT RIGHT	EA	
68	32	PAOZZ	5340-00-282-7544	MS21333-35	96906	CLAMP LOOP-TO ATTACH REAR BRAKE TUBES	EA	
68	33	PAOZZ	5305-00-042-3477	423477	21450	SCREW ASSEMBLED BRAKE LINE CLAMP ATTACHING830,831,832	EA	
			5 6 554					
				and a long				
Ц								
11 8	Y.							
	100							
							1	
			46 - 18			Part of the second of the seco		
1								
			THE STATE					
1	13							
	711			*	-	150		

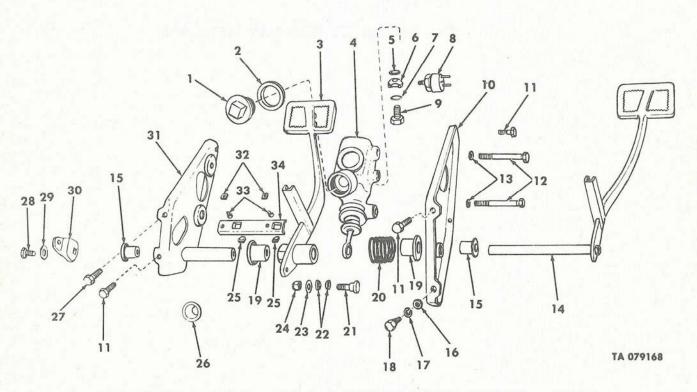


Figure 69. Master Cylinder and Brake Pedal (M151, M151A1, M151A1C, and M718).

(1)		SECTION (2)	(3)	(4)	(5)	TM9-2320-218-20P	(7)	(
USTR	ATION					DESCRIPTION		Q
a) IG O.	(b) ITEM NO.	SMR	FEDERAL STOCK NUMBER	PART NUMBER	FSCM	USABLE ON CODE	U/M	U
						GROUP 1204 CONTINUED		
59	1	PAOZZ	2530-00-352-9270	5167888	19207	PLUG FILLER FILL BRAKE MASTER CYLINDER	EA	10
59	2		5365-00-737-3354		19207	GASKET MASTER CYLINDER FILL	EA	
9	3		2530-00-150-7847		19207	PEDAL BPAKE BRAKE HYDRAULIC	EA	
9	4	PAOFZ	2530-00-678-3077		19207	CYLINDER ASSEMBLY MASTER BRAKE	EA	
9	5	PAOZZ	5310-00-275-6635		19207	WASHER FLAT BRAKE MASTER CYLINDER	EA	
9		PADZZ	4730-00-678-1878		19207	CONNECTOR MULTIPLE BPAKE MASTER CYLINDER OUTLET	EA	
9	7		5310-00-777-0223		19207	WASHER FLAT BRAKE MASTER CYLINDER DUTLET 178,243,910,911	EA	
9		PAGZZ	5930-00-755-0761		19207	SWITCH PRESSUPE BRAKE LIGHT	EA	
9	- 3	PAOZZ	4730-00-516-7419		19207	BOLT FLUID PASSAGE BRAKE MASTER CYLINDER OUTLET FITTING	EA	
9	100	XBOZZ		10885511	19207	SUPPORT BRAKE AND CLUTCH PEDAL LEFT HAND	EA	
9	128	PAOZZ	5305-01-032-6446		21450	SCREW, ASSEMBLED BRAKE AND CLUTCH PEDAL178,243,910,911	EA	
9		PAOZZ	5305-00-269-2813		96906	SCREW CAP HEXAGON HEAD 3-8 24UNF2AX2 3-4IN-TO ATTACH MASTER	EA	
9		PAOZZ	5310-00-595-7237		96906	CYLINDER	EA	
					10007	PEDAL CLUTCH CLUTCH AND BRAKE PEDAL AND BRACKET ASSEMBLY	EA	
9		PAOZZ	2530-00-177-7977		19207		EA	
9		PAOZZ	3120-30-182-8471	THE REPORT OF SERVICE	19207	BEARING SLEEVE CLUTCH SHAFT	EA	
9		PAOZZ	5310-00-889-2527		96906	WASHER LOCK-FOR 5-16 SCREW SIZE-BRAKE AND CLUTCH PEDAL ASSEMBLY ATTACHING		
9	17	PAOZZ	5310-30-514-6674	MS35335-34	96906	WASHER LOCK-FOR 5-16 SCREW SIZE-BRAKE AND CLUTCH PEDAL ASSEMBLY ATTACHING	EA	
9	18	PAOZZ	5306-00-225-9093	MS90726-38	96906	BOLT MACHINE 5-16 24UNF2AX1 1-2IN-BRAKE AND CLUTCH PEDAL ASSEMBLYATTACHING	EA	
9	19	PAOZZ	3120-00-480-2608	7324397	19207	BUSHING, SLEEVE BRAKE PEDAL AND BRACKET ASSEMBLY	EA	
9	20	PAOZZ	5360-00-578-1300	8754523	19207	SPRING, HELICAL BRAKE PEDAL RETRACTING, (SEE GROUP 1206)	EA	
9	21	PAOZZ	5306-00-256-5540	8705443	19207	BOLT ECCENTRIC HEAD ECCENTRIC LINK ROD BRAKE AND CLUTCH	EA	
9	22	PAOZZ	2530-00-177-7959	7017616	19207	BUSHING MASTER CYLINDER LINK ROD	EA	
9	23	PAOZZ	5310-00-809-6004	MS2718314	96906	WASHER, FLAT FOR 3/8 IN SCREW SIZE MASTER CYLINDER TO BRAKE PEDAL.	EA	
9	24	PAOZZ	5310-00-959-1488	MS51922-21	96906	NUT SELF LOCKING HEXAGON 3-8 24UNF2B-MASTER CYLINDER TO BRAKE PEDAL	EA	
9	25	PAOZZ	5340-00-578-1431	8754527	19207	BUMPER, RUBBER BRAKE PEDAL, (SEE GROUP 1206 FOR PEDAL BUMPER AND GROUP 0202 FOR CLUTCH PEDAL BUMPER)	EA	
9	26	PAOZZ	2530-00-678-1301	8754072	19207	BOOT DUST AND BRAKE MASTER CYLINDER FILLER NECK	EA	
9	27	PAOZZ	5305-00-042-5592	425592	24617	SCREW BRAKE AND CLUTCH PEDAL SUPPORT ATTACHING178,2243 910,911	EA	
9	28	PAOZZ	5306-00-151-5746	10885518	19207	BOLT SELF LOCKING BRAKE AND CLUTCH PEDAL	EA	
9	29	PAOZZ	5310-00-809-4085	MS27183-16	96906	WASHER FLAT-FOR 7-16 SCREW SIZE-CLUTCH PEDAL ATTACHING	EA	
9	30	PAOZZ	2540-00-177-7781	10885510	19207	LEVER CLUTCH PEDAL CLUTCH CROSS SHAFT	EA	
9	31	XBOZZ	M O'The	10885503	19207	SUPPORT BRAKE AND CLUTCH PEDAL RIGHT HAND178,243,910,911	EA	-
9	32	PAOZZ	5310-00-934-9751	MS 356 50-302	96906	NUT PLAIN HEXAGON 10 32UNF28-T3 ATTACH BUMPER BRACKET	EA	
59	33	PAOZZ	5306-00-042-5623	425623	21450	SCPEW AND WASHER BRAKE, CLUTCH PEDAL SUPPORT	EA	
69	34	PAOZZ	2520-00-125-8731	8754526	19207	BRACKET BUMPER BRAKE AND CLUTCH PEDAL BUMBER	EA	
				W 118-				
	161					153		

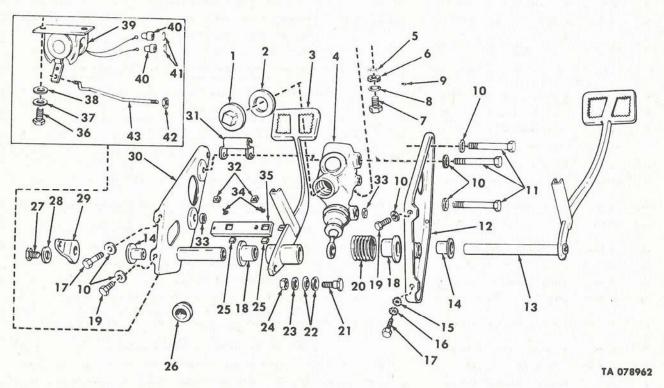


Figure 70. Master Cylinder and Brake Pedal (M151A2, M825, and M718A1).

(1)		(2)	(3)	(4)	(5)	(6)	(7)	(8
- 1	ATION		, 1		-	DESCRIPTION		O'
iG O.	(b) ITEM NO.	SMR CODE	FEDERAL STOCK NUMBER	PART NUMBER	FSCM	USABLE ON CODE	U/M	11
	r i					GROUP 1204 CONTINUED		
0	,	PAOZZ	2530-00-352-9270	5167888	19207	PLUG ASSEMBLY FILLER, BRAKE MASTER CYLINDER	EA	
0		PAOZZ	5365-00-737-3354		19207	SPACER RING MASTER CYLINDER FILL	EA	
0		XBOZZ	,,,,,,,,,,,,,,,,,,,,,,,,,,,,,,,,,,,,,,,	11660414	19207	PEDAL ASSEMBLY BRAKE	EA	
0		PADEZ	2530-00-678-3077		19207	CYLINDER ASSEMBLY MASTER BRAKE830,831,832	EA	
0	5	PAOZZ	5310-00-275-6635		19207	WASHER FLAT BRAKE MASTER CYLINDER	EA	
0	5	PAGZZ	4730-00-578-1878		19207	CONNECTOR MULTIPLE BRAKE MASTER CYLINDER OUTLET	EA	
	7	PAOZZ	4730-00-516-7419		19207	BOLT FLUID PASSAGE BRAKE MASTER CYLINDER DUTLET FITTING	EA	
0			5310-00-777-0223		19207	WASHER FLAT BRAKE MASTER CYLINDER DUTLET	EA	
0		PAOZZ	4730-00-421-9087		96906	PLUG PIPE-HEXAGON RECESS 1-8 27NPTF-BRAKE MASTER CYLINDER OUTLET LINE CONNECTOR	EA	
0	10	PAOZZ	5310-00-167-0721	MS 35 33 3-41	96906	WASHER LOCK-FOR 5-16 SCREW SIZE-TO ATTACH PEDAL SUPPORT B30,831,832	EA	
o	11	PAOZZ	5306-00-225-8509	MS90725-45	96906	BOLT MACHINE 5-16 18UNC2AX3 1-4IN-TO ATTACH MASTER CYLINDER. B30,831,832	EA	
0	12	XBOZZ	5975-01-010-8919	11 639791	19207	SUPPORT ASSEMBLY PEDAL LEFT	EA	
0		PADZZ	2530-00-177-7977		19207	PEDAL CLUTCH CLUTCH AND BRAKE PEDAL AND BRACKET ASSEMBLY	EA	
0		PAOZZ	3120-00-182-8471		19205	BEARING SLEEVE CLUTCH SHAFT	EA	
0		PAOZZ	5310-00-889-2527		96906	WASHER LOCK-FOR 5-16 SCREW SIZE-TO ATTACH PEDAL SUPPORT	EA	
20	200		5310-00-514-6674		96906	WASHER LOCK-FOR 5-16 SCREW SIZE-TO ATTACH PEDAL SUPPORT	EA	
0		PAOZZ	5306-00-225-8502		96906	BOLT MACHINE 5-16 18UNCZAX1 1-2IN-TO ATTACH PEDAL SUPPORT 830,831,832	EA	
					19207	BUSHING, SLEEVE BRAKE PEDAL	EA	
0	1 1 1 1 1 1	PAOZZ	3120-00-480-2608 5306-00-225-8496		96906	BOLT MACHINE 5-16 18UNC2AX5-8IN-TO ATTACH PEDAL SUPPORT 830,831,832	EΔ	
0	20	PAOZZ	5360-00-678-1306	8754523	19207	SPRING, HELICAL BRAKE PEDAL RETRACTING, (SEE GROUP 1206)	EA	
0	1000000	5120000000	5306-00-256-5540		19207	BOLT ECCENTRIC HEAD ECCENTRIC LINK ROD BRAKE AND CLUTCH	EA	
0	2.5	PAOZZ	The second secon			BUSHING MASTER CYLINDER LINK ROD	EA	
0		PAOZZ	2530-00-177-7959 5310-00-080-6004		96906	WASHER FLAT-FOR 3-8 SCREW SIZE-MASTER CYLINDER TO BRAKE	EA	
0	1023	PAOZZ	5310-00-959-1488		96906	NUT SELF LOCKING HEXAGON 3-8 24UNF2B-MASTER CYLINDER TO	EA	
Ü	24	PAULL				BRAKE PFDAL	EA	
0	25	PAOZZ	5340-00-678-1431	TOTAL	19207	BUMPER, RUBBER BRAKE PEDAL (SEE GROUPS 1206 AND 0202)	EA	
0	26	PAOZZ	2530-00-678-1301	8754072	19207	BOOT DUST AND BRAKE MASTER CYLINDER FILLER NECK	EA	1
0	27	PAOZZ			19207			П
0	28	PAOZZ	5310-00-809-4085	MS27183-16	96906		EA	
0	29	PAOZZ	2540-00-177-7781	10885510	19207		EA	
0	30	XAOZZ		11639795	19207	SUPPORT ASSEMBLY BRAKE ANDCLUTCH RIGHT HANDB30,B31,B32		
0	31	XBOZZ		11660426	19207	BRACKFT MASTER CYLINDER830,831,832	done	
0	32	PAOZZ	5310-00-934-9751	MS35650-302	96906	NUT PLAIN HEXAGON 10 32UNF2B-TO ATTACH BUMPER BRACKET	EA	П
0	33	PAOZZ	5310-00-685-3194	MS35334-23	96906	WASHER LOCK-FOR 5-16 SLREW SIZE-MASTER CYLINDER830.831	EA	
70	34	PAOZZ	5306-00-042-5623	425623	21450		EA	
70	35	PAOZZ	2520-00-125-8731	8754526	19207	BRACKET, BRAKE AND CLUTH PEDAL BUMPER	EA	
		14.0				155		

(1)		(2)	(3)	(4)	(5)	(6) TM9-2320-218-20P	(7)	(8)
a) IG	(b) ITEM NO.	SMR CODE	FEDERAL STOCK NUMBER	PART NUMBER	reou.	DESCRIPTION		QT'
			Homozii	NOMBER	FSCM	USABLE ON CODE	U/M	UN
70	36	PAOZZ	5305-00-068-0501	MS90725-5	96906	SCREW CAP HEXAGON HEAD 1-4 20UNC2AX5-8IN-TO ATTACH STOPLIGHT	EA	
0	3 7	PAOZZ	5310-00-550-1130	MS35333-40	96906	WASHER LOCK-FOR 1-4 SCREW SIZE-TO ATTACH STOPLIGHT SWITCH 830,831,832	EA	
ro		PAGZZ	5310-00-809-4058		96906	WASHER FLAT-FOR 1-4 SCREW SIZE-TO ATTACH STOPLIGHT SWITCH B30,B31,B32	EA	
0		PAOZZ	5930-00-207-9422		19207	SWITCH ASSEMBLY STOPLIGHT MECHANICALLY ACTUATED830,831	EA	
0		PAOZZ	5935-00-572-9180		19207	SHELL, SHIFLD SINGLE, FEMALE, STOPLIGHT SWITCH	EA	
0		PACZZ	5310-00-833-8567 5310-00-877-5797		19207	WASHER, SLOTTED STOPLIGHT SWITCH	EA	
70		XDOZZ	7,000	11660528	19207	NUT SELF LOCKING MEXAGON 10 32UNF3B-STOPLIGHT SWITCH ROD 830,831,832 ROD STOPLIGHT SWITCH	EA	
					13207	ROD STOPLIGHT SWITCH	EA	
1								
1								
-								
		-2						
			8, -					
						156		

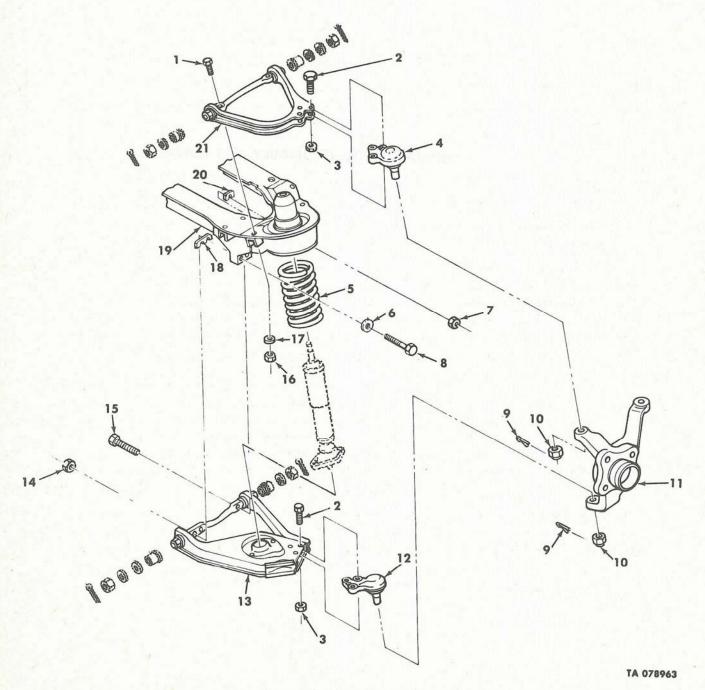


Figure 71. Front Suspension.

SECTION II TM9-2320-218-20P (8) (1) (3) (5) (6) (7) ILLUSTRATION QTY DESCRIPTION INC FEDERAL (b) STOCK NUMBER SMR PART U/M UNIT NUMBER FSCM NO. NO. CODE USABLE ON CODE GROUP 1301 SUSPENSION SYSTEM BOLT MACHINE CROSSMEMBER TO UPPER ARM ATTACHING LEFT AND EA 71 1 PAGZZ 5306-00-832-6190 8754891 19207 SCREW CAP HEXAGON HEAD 3-8 24UNF2AX2IN-LOWER AND UPPER SOCKET RETAINING..... EA 12 5305-00-269-3242 MS 90727-66 96906 71 PAOZZ NUT SELF LOCKING LOWER AND UPPER BRACKET RETAINING, 3-8 24 EA 12 3 PAOZZ 5310-00-982-4908 MS 21045-6 96906 BALL JCINT BALL JOINT UPPER SUSPENSION FRONT ARM, LH AND RH. . 178,243,910,911 EA 19207 2530-00-176-3343 11640670 71 4 PAOZZ SPRING, FRONT SUSPENSION..... 71 5 PAOZZ 2510-00-678-3007 8754263 WASHER FLAT FRONT SUSPENSION LOWER LEFT AND LOWER RIGHT..... EA 19207 5310-00-753-4160 7046648 6 PAOZZ 71 NUT SELF LOCKING FLANGED 1-2 20UNF-TO ATTACH ARM AND SHAFT 5310-00-176-6612 MS51988-12 96906 PAOZZ 71 SCREW CAP HEXAGON HEAD 7-16 20UNF2AX4IN-TO ATTACH ARM AND SHAFT ASSEMBLY-FRONT SUSPENSION LOWER LH AND LOWER RH..... EA 96906 8 PAOZZ 5305-00-709-8340 MS90727-99 71 EA PIN FRONT SUSPENSION LOWER AND UPPER BALL JOINTS LH AND RH. . 5315-00-839-5822 MS 24665-353 96906 PAOZZ 71 NUT SLOTTED HEXAGON 9-16 18UNF2B-TO ATTACH UPPER SOCKET EA 5310-00-850-6884 MS35692-45 96906 10 PAOZZ 71 EA 1 SUPPORT, WHEEL LEFT (SEE GROUP 1004)..... 19207 11 PAOZZ 2530-00-150-7852 8712391 71 EA SUPPORT, WHEEL RIGHT, (SEE GROUP 1004)..... 2530-00-156-9422 8712392 19207 71 11 PAOZZ BALL JOINT BALL JOINT LOWER SUSPENSION ARM, FRONT, LH AND RH.. EA 2 19207 2530-00-176-3344 11640669 71 12 PAOZZ EA ARM SUSPENSION LOWER LEFT FRONT..... 2530-00-678-3118 8754415 19207 13'PAOZF 71 EA 19207 ARM SUSPENSION LOWER RIGHT FRONT..... 2530-00-678-3070 8754416 71 13 PAOZF NUT SELF LOCKING FLANGED 7-16 20UNF-TO ATTACH ARM AND SHAFT EA 96906 5310-00-935-3607 MS51988-10 71 14 PACZZ SCREW CAP HEXAGON HEAD 1-2 20UNF2AX4IN-TO ATTACH ARM AND SHAFT ASSEMBLY-FRONT SUSPENSION LOWER LH AND LOWER RH..... EA 15 PAOZZ 5305-00-719-5270 MS 90727-123 96906 71 NUT PLAIN HEXAGON 1-2 20UNF2B-UPPER ARM TO CROSSMEMBER..... EA 96906 16 PAOZZ 5310-00-943-2141 MS51968-15 71 EA 5310-00-584-5272 MS 35338-48 96906 WASHER LOCK-FOR 1-2 SCREW SIZE-UPPER ARM TO CROSSMEMBER..... 17 PAOZZ 71 EA SPACER PLATE FRONT SUSPENSION..... 19207 5365-00-400-7243 10950856-1 71 PAOZZ EA 19207 SPACER SLEEVE FRONT SUSPENSION ...... 18 PAOZZ 5365-00-410-9797 10950856-2 71 SPACER SLEEVE FRONT SUSPENSION..... EA 19207 18 PAOZZ 5365-00-436-4807 10950856-3 71 CROSSMEMBER FRONT SUSPENSION...... EA 19 PAOZZ 19207 71 2510-00-119-0846 8754456 EA SHIM, LOAD FRONT SUSPENSION..... 19207 2C PAOZZ 71 2510-00-678-3095 8754402 SHIM, LOAD FRONT SUSPENSION..... EA 19207 71 20 PAOZZ 2510-00-678-3094 8754403 EA 19207 5365-00-168-7277 8754404 71 20 PAOZZ EA 19207 ARM ASSEMBLY FRONT UPPER LEFT..... 71 21 XDDZZ 2530-00-678-3122 8754159 ARM ASSEMBLY FRONT UPPER RIGHT..... 19207 EA 2530-00-678-3110 8754160 71 21 PANZE

159

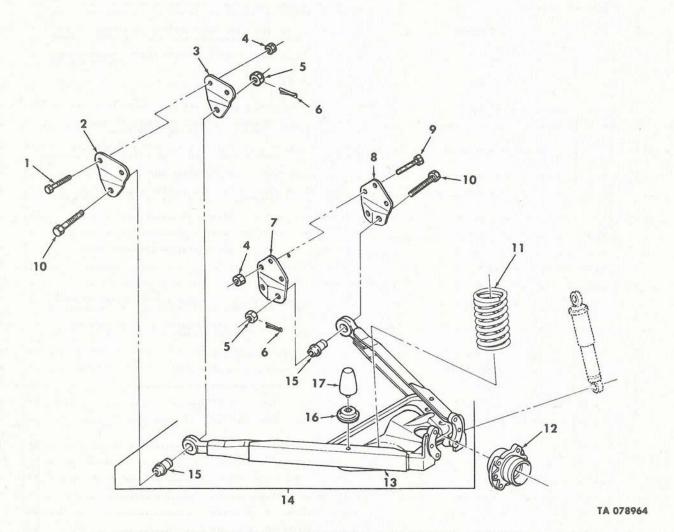


Figure 72. Rear Suspension (M151, M151A1, M151A1C, and M718).

/43		ECTION (2)	(3)	(4)	(5)	(6) TM9-2320-218-20P	(7)	(8)
(1) USTR		(2)	(3)	(4)	(5)	DESCRIPTION		QTY
(a) (G)	(b) ITEM NO.	SMR CODE	FEDERAL STOCK NUMBER	PART NUMBER	FSCM	USABLE ON CODE	U/M	INC
						GROUP 1301 CONTINUED		
72	1	PAOZZ	5305-00-269-3247	MS 90727-71	96906	SCREW CAP HEXAGON HEAD 3-8 24UVF2AX3 1-4IN-REAR SUSPENSION BRACKETMOUNTING	EA	
72	2	XBOZZ		10885159	19207	BRACKET LEFT FRONT ARM REAR SUSPENSION	EA	
72	2	XBOZZ		10885160	19207	BRACKET RIGHT FRONT ARM REAR SUSPENSION 178,243,910,911	EA	
72	3	XBOZZ		10885161	19207	BRACKET REAR LEFT REAR SUSPENSION	EA	
12	3	XBOZZ	The Black Life	10885162	19207	BRACKET REAR RIGHT REAR SUSPENSION178,243,910,911	EA	
71	4	PAOZZ	5310-00-982-4908	MS21045-6	96906	NUT SELF LOCKING 3-8 24 UNF-38, REAR BRACKET (3), FRONT BRACKET (4)	EA	
72	5	PAOZZ	5310-00-896-1111	MS35692-30	90906	NUT PLAIN SLOTTED HEXAGON 7-16 ZOUNF2B-REAR SUSPENSION ARM, PART OF KIT P/N 5703303	EA	
72	6	PAOZZ	5315-00-816-1794	MS 2466 5-285	96906	PIN COTTER-REAR SUSPENSION ARM PART OF KIT P/N 5703303	EA	
72	7	XBOZZ		10885167	19207	BRACKET FRONT REAR ARM SUPPORT REAR SUSPENSION178,243	EA	
72	8	XBOZZ		10885168	19207	BRACKET REAR REAR ARM SUPPORT REAR SUSPENSION178,243,910 911	EA	
72	9	PAOZZ	5305-00-269-3245	MS 90727-69	96906	SCREW CAP HEXAGON HEAD 3-8 24UVF2AX2 3-4IN-REAR SUSPENSION BRACKETMOUNTING178,243,910,911	EA	
72	10	KFOZZ		10885166	19207	BOLT REAR SUSPENSION BUSHING PART OF KIT P/N 5703303	EA	
72	11	PAOZZ	5360-00-578-2963	8754445	19207	SPRING , HELICAL	EA	
72	12	PAOZZ	2530-00-792-8639	10885113	19207	SUPPORT, REAR BRAKE	EA	
72	13	PADZZ	2510-00-150-7848	11598951-1	19207	.ARM VEHICULAR LEFT REAR SUSPENSION	EA	
72	13	PAGZZ	2530-00-150-7849	11598951-2	19207	.ARM VEHICULAR RIGHT REAR SUSPENSION	EA	
72	14	PAOZZ	2530-00-979-8896	10921819	19207	ARM ASSEMBLY LEFT REAR	EA	
72	14	PAOZZ	2530-00-979-8897	10921842	19207	ARM ASSEMBLY RIGHT REAR178,243,910,911	EA	
72	15	KFOZZ		10885163	19207	BUSHING REAR SUSPENSION ARM BUSHING PARTS KITPART OF KIT P/N 5703303	EA	
72	16	PAUZZ	2530-00-150-7854	8754731	19207	RETAINER BUMPER RIGHT REAR SUSPENSION178,243,910,911	EA	
72	17	PAOZZ	5340-00-678-3126	8754732	19207	BUMPER RUBBER LEFT REAR SUSPENSION	EA	
			179					
			1 1 1 1 1 1 1 1 1 1 1 1 1 1 1 1 1 1 1			161	1	

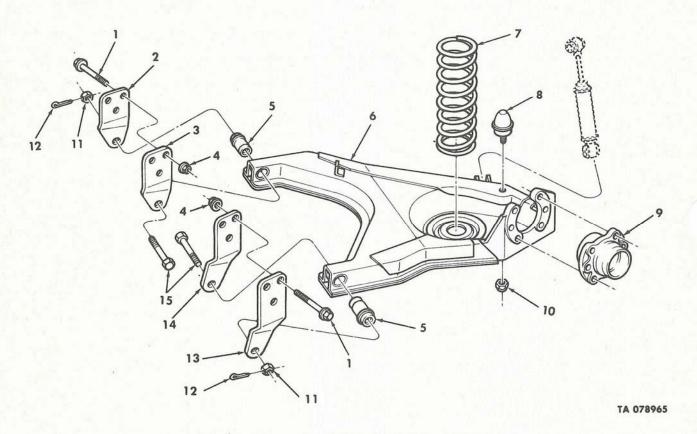


Figure 73. Rear Suspension (M151A2, M825, and M718A1).

(1) LLUSTRATION		(2)	(3)	(4)	(5)	TM9-2320-218-20P.  (6)  DESCRIPTION	(7)	(8) QTY INC
*						GROUP 1301 CONTINUED		
73	1	PAOZZ	5305-00-709-8493	MS90727-95	96906	SCREW CAP HEXAGON HEAD 7-16 20UNF2AX3IN-TO ATTACH HANGER- REAR SUSPENSION ARM ASSEMBLY	EA	1
73	2	PAOZZ	2510-01-052-8936	11639650-1	19207	HANGER SUSPENSION LEFT REARB30,B31,B32	EA	
13	2	PAOZZ	2510-01-052-8937	11639650-2	19207	HANGER SUSPENSION RIGHT REAR	EA	
3	3	PAOZZ	2510-01-052-8935	11639648-2	19207	HANGER, SUSPENSION RIGHT HAND	EA	
3	3	PAOZZ	2510-01-060-7170	11639648-1	19207	HANGER SUSPENSION LEFT HAND	EA	
3	4	PAOZZ	5310-00-935-3607	MS51988-10	96906	NUT SELF LOCKING FLANGED 7-16 20UNF-TO ATTACH HANGER-REAR SUSPENSION ARM ASSEMBLY	EA	
3	5	PAOZZ	5340-01-046-4534	10885163	19207	MOUNT, RESILIENT REAR SUSPENSION ARM	EA	
3	6	PAOZZ	2530-00-176-9468	11639632-2	19207	ARM ASSEMBLY N RIGHT REAR	EA	
3	6	PAOZZ	2530-00-176-9491	11639632-1	19207	ARM ASSEMBLY LEFT REAR	EA	
3	7	PAOZZ	5360-00-176-0445	11639643	19207	SPRING, REAR SUSPENSIONB30,B31,B32	EA	
3	8	PAOZZ	5340-00-176-0450	11639656	19207	BUMPER RUBBER SUSPENSION ARM	EA	
3	9	PAOZZ	2530-00-792-8639	10885113	19207	SUPPORT, REAR SUSPENSION	EA	
3	10	PAOZZ	5310-00-930-8214	MS51988-7	96906	NUT SELF LOCKING FLANGED 3-8 16UNC-TO ATTACH BUMPER ASSEMBLY-REAR SUSPENSION LH	EA	
3	11	PAOZZ	5310-00-896-1111	MS35692-30	96906	NUT, SLOTTED, HEXAGON REAR SUSPENSION	EA	
3	12	PAOZZ	5315-00-816-1794	MS24665-285	96906	PIN COTTER REAR SUSPENSION ARM PART OF KIT P/N 5703303	EA	
73 73 73 73 73	13 14 14			11639647-1 11639647-2 11639649-1 11639649-2 10885166	19207 19207 19207 19207	HANGER SUSPENSION LEFT HAND	EA EA EA	
72 72 72 72 72	5 6 10	PAOZZ	2530-00-979-8898	5703303	19207	PARTS KIT ARM REARPIN PIN BOLT	EAEAEA	
72	15					BUSHING	EA	
						163		

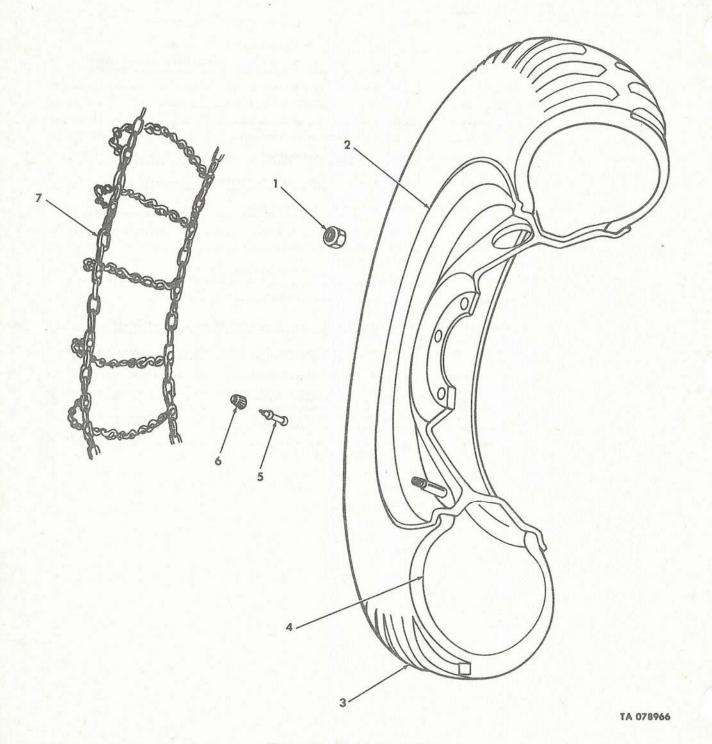


Figure 74. Wheel Assembly.

(1)		ECTION (2)	(3)	(4)	(5)	(6)	(7)	(8)
LLUSTRATION		,-,	1-7			DESCRIPTION		QTY
(a) FIG NO.	(b) ITEM NO.	M SMR	FEDERAL STOCK NUMBER	PART NUMBER FSCM	FSCM	USABLE ON CODE	U/M	INC IN UNIT
74	1	PAOZZ	2530-00-350-8707	MS 53069-1	96906	NUT WHEEL VEHICULAR HEXAGON HEAD RIGHT HAND THREAD REAR 178,243,910,911	EA	2
74	1	PAOZZ	5310-00-177-1329	11630595	19207	NUT PLAIN WHEEL FLANGE REAR	EA	2
74	2	PAOZZ	2530-00-150-7832	10921860	19207	GROUP 1313 TIRES, TUBES, TIRE CHAINS	EA	
74	3	PAODZ	2610-00-678-1363	7342996	19207	TIRE PNEUMATIC 700-16	EA	
74	1	PAOZZ	2610-30-269-7332	CONTRACTOR CONTRACTOR	96906	INNER TUBE PNEUMATIC TIRE 7-00X16	EA	
74		PAOZZ	2640-00-810-5861 2640-00-060-3550	And a property of the	96906	CAP VALVE WHEEL	EA	
74		PAOZZ	2540-00-177-7235		33333		EA	
					1			
		1	1 192					
		-						
			3 h a					
				1 1 7 7				
			17					
			diamental and			165		

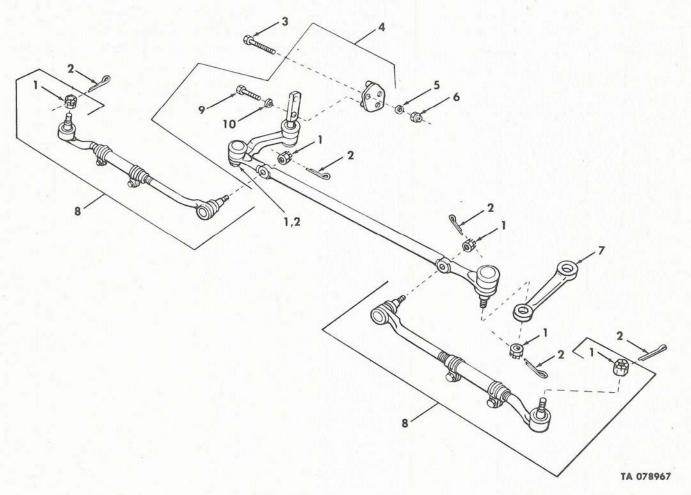


Figure 75. Steering Linkage.

(1)	7	ECTION (2)	(3)	(4)	(5)	TM9-2320-218-20P	(7)	(8)
USTRA	TION	100				DESCRIPTION		QTY
a) IG IO.	(b) ITEM NO.	SMR CODE	FEDERAL STOCK NUMBER	PART NUMBER	FSCM	USABLE ON CODE	и/м	INC
						GROUP 1401 STEERING ASSEMBLY		
75	1	PAOZZ	5310-00-842-1490	MS35692-37	96906	NUT SLOTTED HEXAGON 1-2 20UNF2B-STEERING TIE ROD END	EA	
75	2	PAOZZ	5315-00-839-5822	MS 24665-353	96906	.PIN COTTER-STEERING TIE ROD END	EA	
75	3	PAUZZ	5305-00-269-2813	MS 90726-69	96906	SCREW CAP HEXAGON HEAD 3-8 24UNF2AX2 3-4IN-TO ATTACH STEERING LINKAGE TO FRAME	EA	
75	4	PAOZZ	2530-00-176-3349	11641034	19207	LINK AND IDLER LINKAGE INSTALLATION	EA	
75	5	PAOZZ	5310-00-655-9538	87 5466 8	19207	WASHER FLAT ATTACH LINKAGE TO FRAME	EA	
75	6	PAOZZ	5310-00-959-1488	MS51922-21	96906	NUT SELF LOCKING HEXAGON 3-8 24UNF2B-TO ATTACH STEERING LINKAGE TO FRAME	EA	
75	7	PAOZZ	2530-00-135-8974	8754490	19207	ARM, STEERING	EA	4
75	8	PAOZZ	2530-00-176-8942	11641035	19207	TIE ROD STEERING CUTER RIGHT AND LEFT HAND LINK	EA	
75	9	PAOZZ	5305-30-269-3213	MS90725-62	96906	ATTACHING	EA	
75	10	PAOZZ	5310-30-637-9541	MS35338-46	96906	.WASHER LOCK-FOR 3-8 SCREW SIZE-IDLER TO BRACKET ATTACHING	EA	
								191
		0.1						
		188						
	-							
	18							
			1 2 2 4			167		

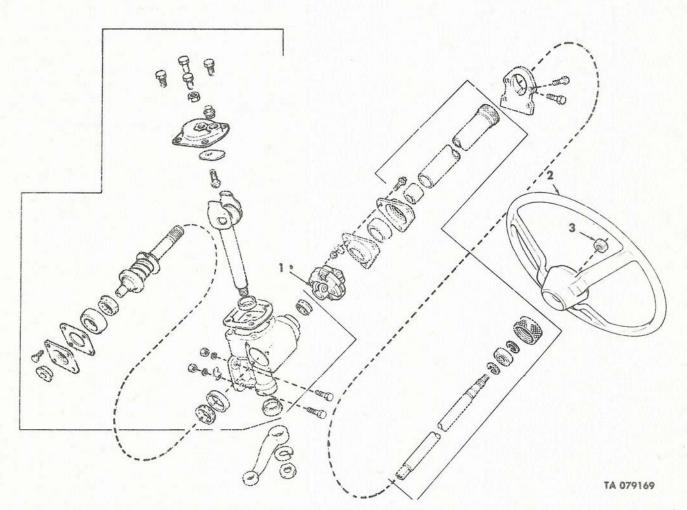


Figure 76. Steering Gear and Wheel.

TM9-2320-218-20P SECTION II (6) (1) (3) (4) (5) OTY ING IN UNIT ILLUSTRATION DESCRIPTION FEDERAL (a) FIG NO. (b) ITEM NO. PART NUMBER SMR STOCK U/M FSCM USABLE ON CODE GROUP 1401 CONTINUED 2 1 PAOZZ 5306-00-182-9368 MS9160-14 96906 EA 76 1 STEERING WHEEL.... 2530-00-176-8941 11630599 19207 76 PADZZ NUT PLAIN HEXAGON STEERING WHEEL RETAINING..... 5310-00-126-3842 7063812 19207 76 3 PAOZZ 169

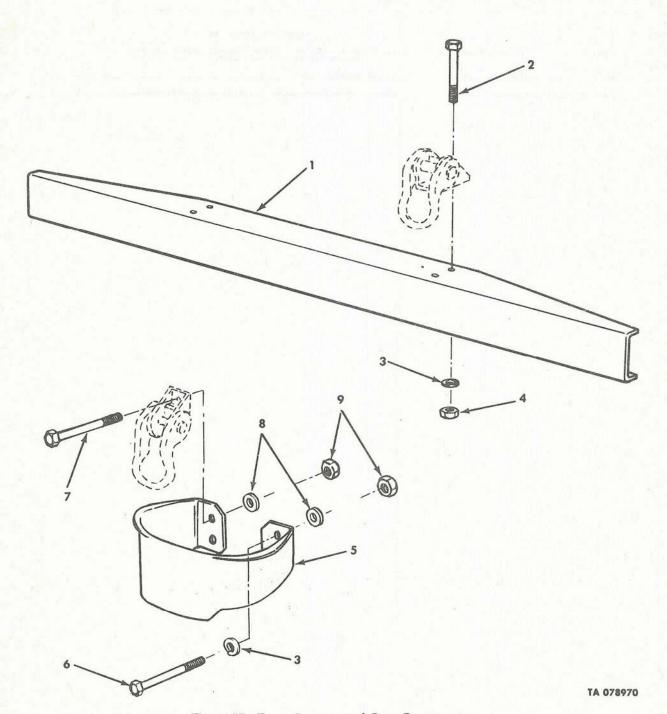


Figure 77. Front Bumper and Rear Bumperettes.

(1)		(2)	(3)	(4)	(5)	TM9-2320-218-20P	(7)	(
LUSTR	ATION		Part of the last			DESCRIPTION		Q
(a) FIG NO.	(b) ITEM NO.	SMR	FEDERAL STOCK NUMBER	PART NUMBER	FSCM	USABLE ON CODE	U/M	U
						GROUP 1501 FRAME ASSEMBLY		
77		XBOZZ		8712348	19207	BUMPER, FRONT VEHICULAR	EA	P
			E30E-00-710-6306		96906	SCREW CAP, HEXAGON, TO ATTACH FRONT BUMPER AND LIFTING EYE	EA	
77		PAOZZ	5305-00-710-4204			BRACKET		10
77	- 1	PAOZZ	5310-00-209-0965 5310-00-880-7745		96906	WASHER, LOCK FRONT BUMPER AND LIFTING EYE BRACKET, 4, AND REAR BUMPER ETTE, 8, M151A2, AND M825 ONLY	EA	
77	7	PAULZ	3310-00-880-7743	H391900-11	90700	BUMPER ETTE, 8, T.		
77	5	PAOZZ	2540-00-248-1267	8754890	19207	BUMPERETTE REAR VEHICLE178,910,911,831,832	EA	
77	6	PAOZZ	5305-00-710-4199	MS 90726-93	96906	SCREW CAP HEXAGON HEAD 7-16 20UNF2AX2 1-2IN-TO ATTACH BUMPERETTE-REAR RH AND LH178,910	EA	
77	6	PAOZZ	5305-00-710-4208	MS90726-103	96906	SCREW CAP HEXAGON TO ATTACH BUMPERETTE REAR RH AND LH911	EA	
77	6	PAOZZ	5305-00-069-5579	MS 90725-95	96906	SCREW CAP HEXAGON HEAD 7-16 14UNC 2AX3IN-TO ATTACH BUMPER ETT E-REAR RH AND LH	EA	
77	6	PAOZZ	5305-00-050-1076	MS90725-89	96906	SCREW, CAP, HEXAGON TO ATTACH BUMPERETTE, REAR, RH AND LH B32	EA	
77	7	PAOZZ	5305-00-710-4200	MS90726-94	96906	SCREW, CAP, HEXAGON TO ATTACH BUMPERETTE, REAR, RH AND LH 178,910	EA	
77	8	PAOZZ	5310-00-809-4085	MS27183-16	96906	WASHER, FLAT TO ATTACH BUMPERETTE, REAR, RH AND LH178 910,911	EA	
77	9	PAOZZ	5310-00-088-0552	MS21044N7	96906	NUT, SELF LOCKING TO ATTACH BUMPERETTE, REAR, RH AND LH 178,910,911	EA	
						171		

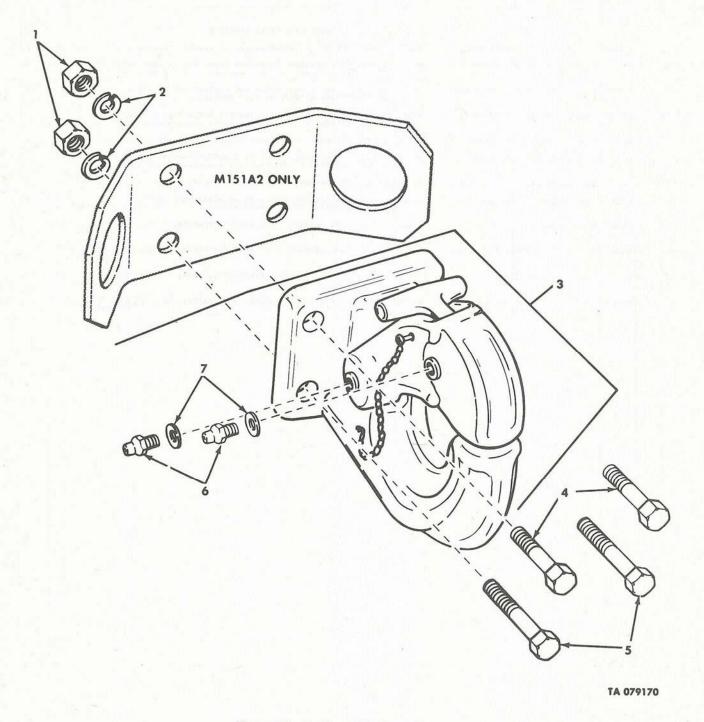


Figure 78. Pintle and Related Parts.

(1)		(2)	(3)	(4)	(5)	TM9-2320-218-20P	(7)	(8)
USTR	ATION					DESCRIPTION		QT
a) IG O.	(b) ITEM NO.	SMR CODE	FEDERAL STOCK NUMBER	PART NUMBER	FSCM	USABLE ON CODE	U/M	IN
						GROUP 1503 PINTLE AND TOWING ATTACHMENTS		
8	1	PAOZZ	5310-00-732-0560	MS51968-14	96906	NUT PLAIN HEXAGON 1-2 20UNF2B-PINTLE MOUNTING	EA	
8	28	PAOZZ	5310-00-584-5272		96906	WASHER LOCK-FOR 1-2 SCREW SIZE-PINTLE MOUNTING	EA	
8		PAGZZ	2540-00-835-9039		96906	PINTLE ASSEMBLY TOWING	EA	
8		PAOZZ	5305-00-716-8182		96906	SCREW CAP HEXAGON HEAD 1-2 20UNFZAX2 1-2IN-PINTLE MOUNTING	EA	
8		PAOZZ	5305-00-716-8165		96906	SCREW CAP HEXAGON HEAD 1-2 20UNF2AX5IN-PINTLE MOUNTING 911,831	EA	
8		PAOZZ	5305-00-716-8180		96906	SCREW CAR HEYACON HEAD 1-2 20UNE2AX3IN-PINTIF MOUNTING	EA	
۰	,	PAULL	3303-00-710-0100	113 7012 0 117	70700	178,243,910,830		
8	5	PAOZZ	5305-00-246-6566	MS90726-120	96906	SCREW CAP HEXAGON HEAD 1-2 20UNF2AX3 1-4IN-PINTLE AND PLATE MOUNTING	EA	
8	5	PAOZZ	5305-00-716-8179	MS 90726-121	96906	SCREW CAP HEXAGON HEAD 1-2 20UNF2AX3 1-2IN-PINTLE MOUNTING 911,831	EA	
8	6	PAOZZ	4730-00-050-4203	MS 15001-1	96906	FITTING LUBRICATION-STRAIGHT-HYDRAULIC-SURFACE CHECK 1-4 28UNSZA-PINTLE LATCH PIN AND LOCK PIN	EA	
78	7	PAOZZ	5365-00-803-7301	MS 16624-1050	96906	RING RETAINING-PINTLE LATCH PIN AND LOCK PIN	EA	
	37					173		

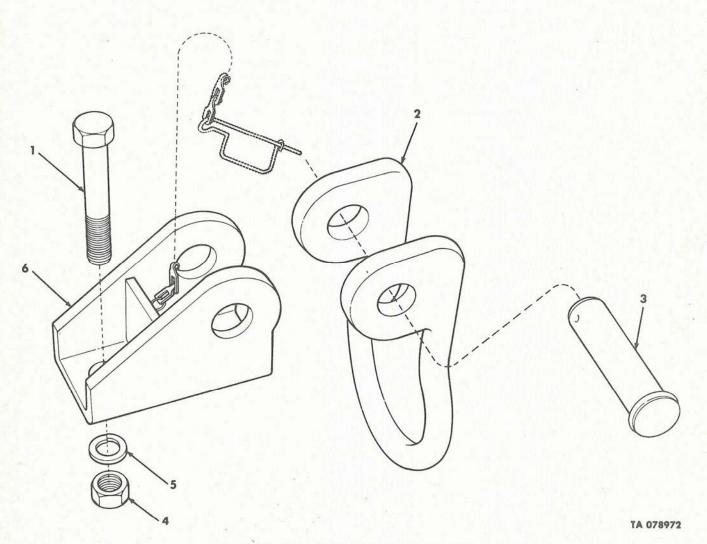


Figure 79. Front Lifting Eye and Related Parts.

TM9-2320-218-20P SECTION II (5) (8) (3) (4) (1) ILLUSTRATION OTY DESCRIPTION FEDERAL (a) FIG IN SMR STOCK NUMBER PART ITEM UNIT U/M NO. NO. CODE NUMBER FSCM USABLE ON CODE GROUP 1503 CONTINUED SCREW CAP HEXAGON HEAD 7-16 20UNF2AX3 3-4IN-FRONT LIFTING EYE BRACKET MOUNTING..... 79 1 PAOZZ 5305-00-710-4204 MS90726-98 96906 EA 2 PAOZZ 2540-00-678-1342 8754044 EYE LIFTING FRONT BUMPER..... 2 19207 79 PIN STRAIGHT HEADED REAR LIFTING EYE ..... 2 5315-00-578-1405 8754046 19207 PADZZ 79 NUT PLAIN HEXAGON 7-16 20UNF2B-FRONT LIFTING EYE BRACKET MOUNTING.... 5310-00-880-7745 MS51968-11 96906 79 PAOZZ WASHER LOCK-FOR 7-16 SCREW SIZE-FRONT LIFTING EYE BRACKET MOUNTING. EA 5 PAOZZ 5310-00-209-0965 MS35338-47 96906 2 BRACKET FRONT LIFTING EYE ..... 8754039 19207 6 XBOZZ 79 175

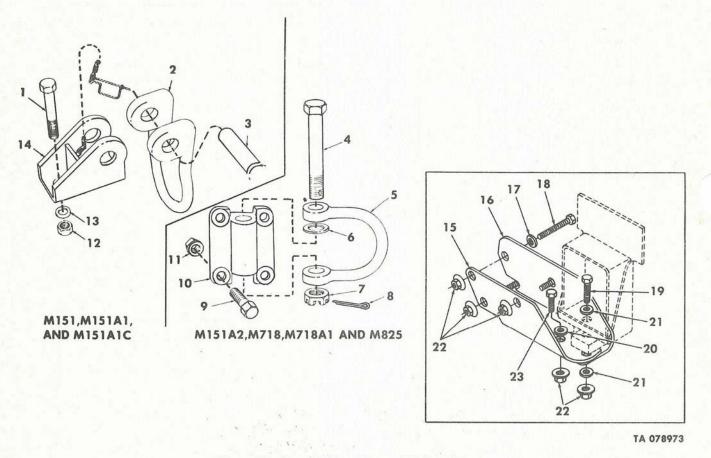


Figure 80. Rear Lifting Eye and Related Parts.

(1)		(2)	(3)	(4)	(5)	TM9-2320-218-20P	(7)	(8
ustr a)	(b)		FEDERAL			DESCRIPTION		QT
iG O.	ITEM NO.	SMR	STOCK NUMBER	PART NUMBER	FSCM	USABLE ON CODE	U/M	11
						GROUP 1503 CONTINUED		
80	1	PAOZZ	5305-00-710-4200	MS 90726-94	96906	SCREW CAP HEXAGON HEAD 7-16 20UNF2AX2 3-4IN-REAR LIFTING EYE BRACKET MOUNTING	EA	
80	1	PAOZZ	5305-00-710-4208	MS 90726-103	96906	SCREW CAP HEXAGON HEAD 7-16 20UNF2AX5IN-REAR LIFTING EYE BRACKET MOUNTING	EA	ui?
80	2	PAOZZ	2540-00-678-1342	8754044	19207	EYE LIFTING REAR	EA	
80	3	PAOZZ	5315-00-678-1405	8754046	19207	PIN STRAIGHT HEADED FRONT LIFTING EYE	EA	
80	4	PAOZZ	5305-00-182-9317	MS51106-451	96906	SCREW CAP HEXAGON HEAD DRILLED SHANK 5-8 18UNF2AX5IN-TO ATTACH REAR LIFTING EYE	EA	
30	5	XBOZZ		10939509	19207	EYE LIFTING REAR	EA	
10	6	PAOZZ	5310-00-595-7486	7716721	19207	WASHER SPRING REAR LIFTING EYE ATTACHING243,830,831,832	EA	
0	7	PAOZZ	5310-00-842-7783	MS35692-53	96906	NUT SLOTTED HEXAGON 5-8 18UNF2B-TO ATTACH REAR LIFTING EYE 243,830,831,832	EA	
0	8	PAOZZ	5315-00-012-0123	MS 24665-355	96906	PIN COTTER-REAR LIFTING EYE 243,830,831,832	EA	
0	9	PAOZZ	5305-00-269-3212	MS90725-61	96906	SCPEW CAP HEXAGON HEAD 3-8 16UNCZAXI 1-8IN-TO ATTACH REAR LIFTING SHACKLE RETAINER	EA	
0	10	XBOZZ		11639646	19207	RETAINER REAR LIFTING SHACKLE	EA	
0	11	PAOZZ	5310-00-930-8214	MS51988-7	96906	NUT, SELF-LOCKING: TO ATTACH PLATE SHACKLE TO VEHICLE MS51988-7 (96906) M151A2 M825 M718A1830,B31,B32	EA	
0	12	PAOZZ	5310-00-088-0552	MS 21044N7	96906	NUT SELF LOCKING HEXAGON 7-16 20UNF3B-REAR LIFTING EYE BRACKET MOUNTING	EA	
0	13	PAOZZ	5310-00-809-4085	MS 27183-16	96906	WASHER FLAT-FOR 7-16 SCREW SIZE-REAR LIFTING EYE BRACKET MOUNTING	EA	
0	14	XBOZZ		8754039	19207	BRACKET ASSEMBLY REAR LIFTING EYE	EA	
0	15	XBOZZ		5902543	34623	BRACKET REAR DIFFERENTIALB30,B31,B32	EA	
0	16	KF OZ Z		5902542C	34623	BRACKET REAR DIFFERENTIAL OUTER	EA	
0	17	KFOZZ		G2 43 61 64	34623	WASHER, FLAT DIFFERENTIAL MOUNTING BRACKET	EA	
0	18	PAOZZ	5305-00-709-8423	MS90727-97	96906	SCREW, CAP, HEXAGON 7-16X20 3 1-2 LG	EA	
0	19	PAOZZ	5305-00-709-8526	M\$90727-92	96906	SCREW, CAP, HEXAGON 7-16X20 3 1-2 LG	EA	
0	20	PAOZZ	5310-00-809-4085	MS27183-16	96906	WASHER, FLAT DIFFERENTIAL MOUNTING BRACKET	EA	
0	21	KFOZZ		4004943	34623	WASHER, CONICAL DIFFERENTIAL MOUNTING BRACKETB30, B31, B32	EA	
0	22	PAUZZ	5310-00-935-3607	MS 51 98 8-10	96906	NUT, SELF LOCKING 7-16X20	EA	
0	23	PAOZZ	5305-00-709-8516	MS90727-86	96906	SCREW, CAP, HEXAGON 7-16X20,2 1-8 LG830,831,832	EA	
0	23	KFOZZ	La Parting	5968861C	34623	INSTRUCTION SHEET DIFFERENTIAL MOUNTING (RETROFIT)B30 B31,B32	EA	
30 30 30 30 30 30 30 30 30	15 16 17 18 19 20 21 22 23	10	2520-01-005-5238	5704826		PARTS KIT DIFFERENTIAL MOUNTING BRACKETB30,B31,B32 BRACKET BRACKET WASHER BOLT WASHER WASHER WASHER NUT BOLT	EA EA EA EA EA EA	
						177		

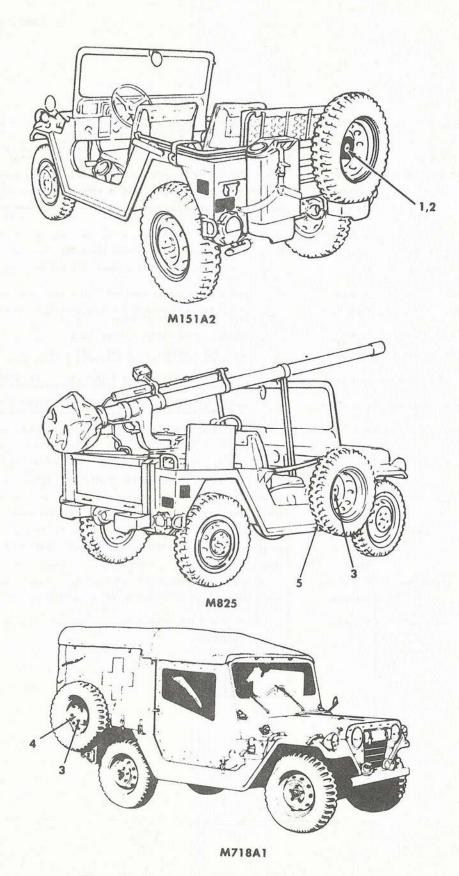


Figure 81. Spare Wheel Carrier and Tire Lock.

TA 078974

(7)	TH9-2320-218-20P	(5)	(4)	(3)	(2)	)	(1)
U/M	DESCRIPTION  USABLE ON CODE	FSCM	PART NUMBER	FEDERAL STOCK NUMBER	SMR CODE	(b) ITEM NO.	(a) FIG NO.
	GROUP 1504 SPARE WHEEL CARRIER, TIRE LOCK						
EA	NUT WHEEL VEHICULAR SPARE TIRE CLAMP	96906	MS53069-1	2530-00-350-8707	PAOZZ	1	81
EA	NUT PLAIN VEHICULAR SPARE TIRE CLAMP	19207	11630595	5310-00-177-1329	PAOZZ	. 1	81
EA	RETAINER, SPARE WHEEL CARRIER	19207	11660511	2590-01-038-2188	PAOZZ	2	81
EA	SCREW ASSEMBLED SPARE TIRE MOUNTING243,911,830,831	19207	8389357	5305-00-961-8374	PAOZZ	3	81
EA	SUPPORT ASSEMBLY SPARE WHEEL MOUNTING243,830	19207	11639685		XBOZZ	4	81
EA	SUPPORT ASSEMBLY SPARE WHEEL MOUNTING911.831	19207	10930164		XBOZZ	5	81
		-8					
-			× ×				
					0 /		
	x x x x x x x x x x x x x x x x x x x		100	The state of			
	179						

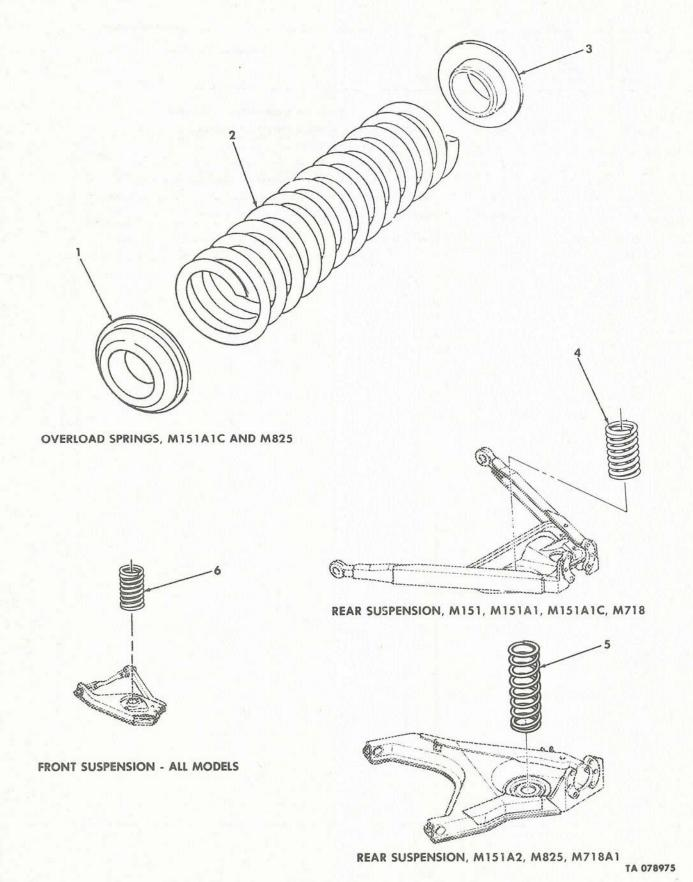


Figure 82. Springs Suspension (M151A2, M825, and M718A1).

(1)	ATION	(2)	(3)	(4)	(5)	TM9-2320-218-20P	(7)	(8
a) IG O.	(b) ITEM NO.	SMR CODE	FEDERAL STOCK NUMBER	PART NUMBER	FSCM	DESCRIPTION	U/M	QT IN: IN: UN
					100.11	USABLE ON CODE	O/M	UI
82	1	KFOZZ		10921885	19207	GROUP 1601 SPRINGS  -SEAT LOWER SPRING, PART OF KIT 10921883	EA	
82	2	PAOZZ	5360-00-973-2505	10921886	19207	PART OF KIT P/N 10921883911,831	EA	
82	100	KFOZZ		10921884	19207	-SEAT UPPER SPRING, PART OF KIT 10921883	EA	
32	4	PAOZZ	5360-00-678-2963	8754445	19207	SPRING HELICAL REAR COIL	EA	
32		PAOZZ	5360-00-176-0445		19207	SPRING HELICAL	EA.	
32	6	PAOZZ	5360-00-678-3007	8754263	19207	SPRING HELICAL FRONT COIL	EA	
82 82 82 82	1 2 3	PAOZZ	2510-00-973-2506		19207	PARTS KIT, SPRING REAR SUSPENSION OVERLOAD911,B31 SPRING SEAT	EA EA EA	
				100				
	1							
1								
			INV STREET					
1								
			And a facility					
							-	
	-1							
						181		

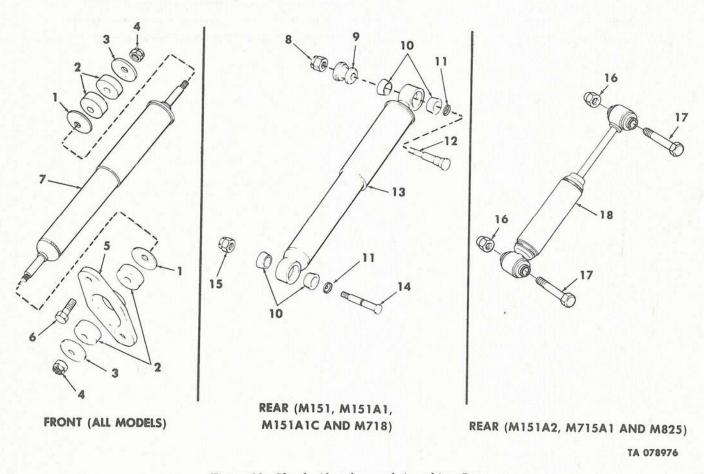


Figure 83. Shock Absorber and Attaching Parts.

(1)		SECTION (2)	(3)	(4)	(5)	(6) TM9-2320-218-20P	171	101
	ATION	(2)	(0)	(4)	(3)		(7)	(8)
a)	(b)		FEDERAL			DESCRIPTION		QT
IG O.	NO.	SMR	STOCK NUMBER	PART	50011			IN
0.	NO.	CODE	NOMBER	NUMBER	FSCM	USABLE ON CODE	U/M	UNI
			18 1167			GROUP 1604 SHOCK ABSORBERS		
83		PAOZZ	5310-00-999-9423	10950858-2	19207	WASHER SADDLE INNER FRONT SHOCK ABSORBER INSULATOR	EA	
83		PAOZZ	5365-00-999-9097		19207	BUSHING RUBBER FRONT SHOCK ABSORBER	EA	
83		PAOZZ	5310-00-999-9167		19207	WASHER SPRING OUTER FRONT SHOCK ABSORBER INSULATOR		
		PAOZZ	5310-00-959-1488				EA	
83		PAULL	3310-00-959-1486	M351922-21	96906	NUT SELF LOCKING HEXAGON 3-8 24UNF2B-FRONT SHOCK ABSORBER MOUNTING-LOWER	EA	
33	5	XBOZZ		7331162	19207	BRACKET ASSEMBLY FRONT SHOCK ABSORBER MOUNTING	EA	
83	6	PAOZZ	5306-00-255-6562	MS 35764-1032	96906	BOLT SELF LOCKING HEXAGON HEAD 3-8 24UNF2AX7-8IN-FRONT SHOCK ABSORBER BRACKET MOUNTING	EA	
33	7	PAOZZ	2540-00-678-2996	8359994	19207	SHOCK ABSORBER FRONT	EA	
33	8	PAOZZ	5310-00-062-4954	MS21045-8	96906	NUT SELF LOCKING HEXAGON 1-2 20UNF38-REAR SHOCK ABSORBER UPPER MOUNT	EA	
13	9	PAOZZ	5365-00-168-9746	8754814	19207	SPACER SHOCK REAR UPPER MOUNT178,243,910,911	EA	
3	10	PAOZZ	5365-00-927-9397	10950857	19207	BUSHING RUBBER REAR SHOCK ABSORBER178,243,910,911	EA	
3	11	PAOZZ	5310-00-655-9542	7059149	19207	WASHER SPRING REAR SHOCK ABSORBER178,243,910,911	EA	
3	12	PAOZZ	5306-00-678-1412	8754737	19207	BOLT RIBBED REAR SHOCK ABSORBER UPPER MOUNT178,243,910	EA	
		04077			10007	911		
3	100.00	PAOZZ	2540-00-678-2978		19207	SHOCK ABSORBER REAR	EA	
3	14	PAOZZ	5306-00-168-3066	10885150	19207	BOLT RIBBED REAR SHOCK ABSORBER LOWER MOUNTING178,243 910,911	EA	
33	15	PAOZZ	5310-00-057-7080	MS51922-29	96906	NUT SELF LOCKING HEXAGON 7-16 20UNF2B-REAR SHOCK ABSORBER LOWER MOUNT	EA	
3	16	PAOZZ	5310-00-982-5012	MS 21045-12	96906	NUT, SELF LOCKING ATTACH SHOCK ABSORBER	EA	
33	17	PAOZZ	5305-00-727-8818	MS90726-190	96906	SCREW CAP HEXAGON HEAD 3-4 16UNF2AX2 3-4IN-TO ATTACH REAR SHOCK ABSORBER	EA	
33	18	PAOZZ	2540-00-176-9466	11641029	19207	SHOCK ABSORBER REAR	EA	
-								
	100							
	2							
	7/		5 d 12 d					
	3							
		1 3				183		

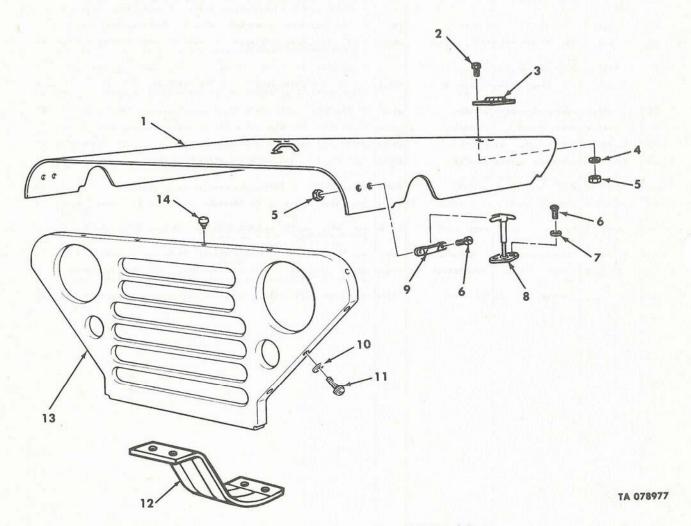


Figure 84. Hood, Brush Guard, and Related Parts.

		ECTION			1 1	TM9-2320-218-20P	1	
(1) USTR		(2)	(3)	(4)	(5)	(6) DESCRIPTION	(7)	(8) QT
(a) FIG NO.	(b) ITEM	SMR	FEDERAL STOCK	PART	50014	DESCRIPTION		IN II
0.	NO.	CODE	NUMBER	NUMBER	FSCM	USABLE ON CODE	U/M	UI
					8 171	GROUP 1801 BODY, CAB AND HOOD		
84	1	PAOZZ	2510-00-177-7871	8754805	19207	PANEL ASSEMBLY HOOD	EA	
84	2	PAOZZ	5305-00-068-0502	MS90725-6	96906	SCREW, CAP HEXAGON HEAD 1/4-20UNC-2A X 3/4 IN LG TO ATTACH HINGE TO HOOD (6) AND HINGE TO BODY (6)	EA	
84	3	PAOZZ	5340-00-181-8226	8754723	19207		EA	
84		PAOZZ	5310-00-809-4058	Control of the Contro	96906	WASHER, FLAT TO ATTACH HINGE TO HODD	EA	
34	5	PAOZZ	5310-00-088-1251	MS51922-1	96906	NUT SELF LOCKING, TO ATTACH HINGE TO HOOD	EA	
34	6	PAOZZ	5305-00-988-1723	MS35206-279	96906	SCREW HOOD CATCH BRACKET TO HOOD, 4, HOOD CATCH TO FENDER, 4,	EA	
34	7	PAUZZ	5310-00-582-5965	MS 35338-44	96906	WASHER LOCK-FOR 1-4 SCREW STZE-HOOD CATCH ASSEMBLY TO FENDER	EA	
84	8	PAOZZ	2510-00-769-7487	7697487	19207	FASTENER CYLINDER HOOD	EA	
84	9	PAOZZ	5340-00-168-7233	83 59955	19207	STRIKE CATCH HOOD HOLD DOWN	EA	
34	10	PAOZZ	5310-00-087-7493	MS27183-13	96906	WASHER, FLAT 5-16 SCREW SIZE, TO ATTACH BRUSH GUARD	EA	
34	11	PAOZZ	5306-00-018-7527	11657361	19207	BOLT, ASSEMBLED TO ATTACH BRUSH GUARD	EA	
34	12	PAOZZ	2510-01-049-2872	8754464	19207	GUARD, BUMPER TO	EA	
84	13	PAOZZ	2540-00-177-7778	10885028	19207	GUARD ASSEMBLY RADIATOR BRUSH GUARD	EA	
34	14	PAOZZ	5340-00-176-0451	11644853	19207	BUMPER RUBBER BRUSH GUARD ENGINE COVER	EA	
					1			

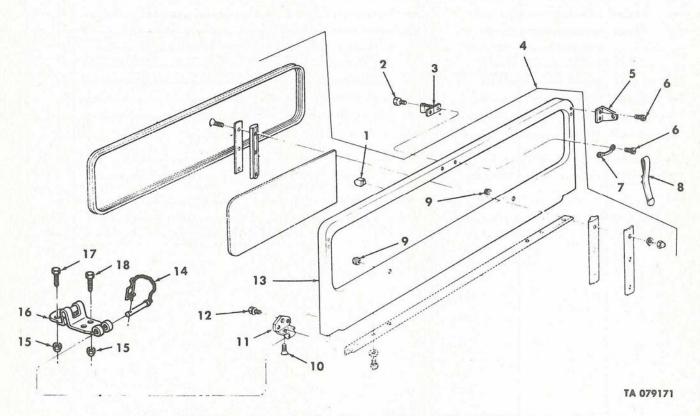


Figure 85. Windshield Assembly and Related Parts (M151, M151A1, M151A1C, and M718).

(1)	)	(2)	(3)	(4)	(5)	TM9-2320-218-20P	(7)	Г
	ATION			the william		DESCRIPTION		
a) G	(b)	SMR	FEDERAL STOCK	PART		생물이 하다 바로에 많아 사람들은 사람들이 되었다.		1
0.	NO.	CODE	NUMBER	NUMBER	FSCM	USABLE ON CODE	U/M	
						GROUP 1801 CONTINUED		
15	1	PFOZZ	5340-00-463-4605	11598981	19207	.BUMPER RUBBER WINDSHIELD	EA	
5	2	PAOZZ	5306-00-042-5623	425623	21450	BOLT ASSEMBLED WINDSHIELD CATCH178,243,910,911	EA	
5	3	PAOZZ	2510-00-177-7872	8754793	19207	CATCH WINDSHIELD HOLD DOWN	EA	
5	4	PAOZZ	2510-00-858-5597	10950776	19207	WINDSHIELD ASSEMBLY FIELD SERVICE	EA	
5	5	PAOZZ	5340-00-177-8114	7331320	19207	BRACKET ANGLE WINDSHIELD TOP HORIZONTAL ROD	EA	
5	6	PAOZZ	5305-00-527-5751	441375	21450	SCREW ASSEMBLED WINDSHIELD BRACKET ATTACHING 4 STRAP LOOP	EA	
						ATTACH ING 2		
5	7		5340-00-764-2334		96906	LOOP STRAP FASTENER-WINDSHIELD	EA	
5		PAOZZ	5340-00-753-3740		19207	STRAP ASSEMBLY WINDSHIELD TIE DOWN COTTON WEBBING	EA	
5	8	PAOZZ	5340-00-168-7111	11630570	19207	STRAP MEBBING WINDSHIELD TIE DOWN NYLON OPTIONAL WITH 7331195178,243,910,911	EA	
5	9	PAOZZ	5325-00-131-6197	8754843	19207	.GROMMET RUBBER WINDSHIELD WIPER SHAFT178,243,910,911	EA	
5	10	PAOZZ	5305-00-958-5251	MS 35190-303	96906	SCREW MACHINE 5-16 18UNC2AX5-8IN-TO ATTACH HINGE TO WINDSHIELD178,243,910,911	EA	
5	11	PAOZZ	2510-00-177-7787	7331196	19207	HINGE WINDSHIELD VEHICLE	EA	
5	. 12	PAOZZ	5305-00-019-1677	191677	21450	SCREW ASSEMBLED HINGE TO WINDSHIELD ATTACHING178,243,910	EA	
5	13	PAOZZ	2920-00-168-9829	7331178	19207	FRAME, WINDSHIELD, VEHICULER	EA	
5	14	PAOZZ	2540-00-165-4041	7331383	19207	PIN ASSEMBLY WINDSHIELD HINGE	EA	
5	15	PAOZZ	5310-00-984-3806	MS51922-9	96906	NUT SELF LOCKING HEXAGON 5-16 18UNC-TO ATTACH WINDSHIELD HINGE TO COML	EA	
5	16	XBOZZ		8754846	19207	HINGE ASSEMBLY WINDSHIELD	EA	
5	17	PAOZZ	5306-00-225-8497	MS90725-32	90906	BOLT, MACHINE, HEXAGON HEAD 5/16-18UNC-2A X 3/4 IN LG TO	EA	
5	18	PAOZZ	5306-00-225-8498	MS90725-33	96906	ATTACH WINDSHIELD HINGE TO COWL LEFT SIDE ONLY. BOLT MACHINE 5-16 18UNC2AX7-8IN-TO ATTACH WINDSHIELD HINGE TO COML.	EA	
								k
					100			
								F
×								
						187		

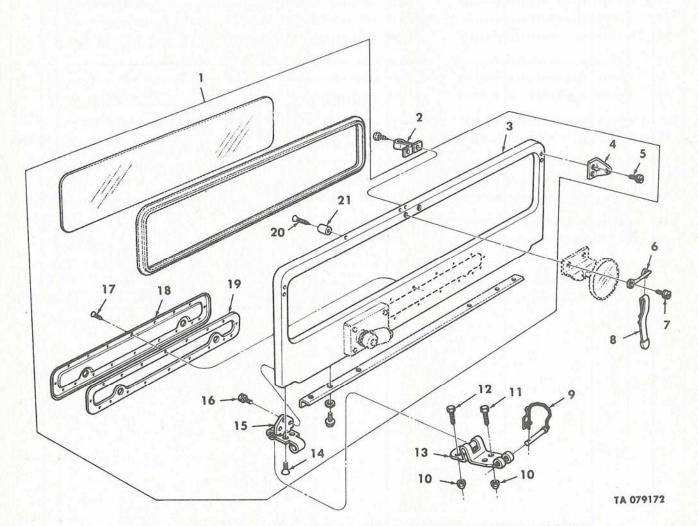


Figure 86. Windshield Assembly and Related Parts (M151A2, M718A1, and M825).

(1	)	(2)	(3)	(4)	(5)	TM9-2320-218-20P	(7)	(8
(a)	(b)		FEDERAL			DESCRIPTION		QT IN
FIG NO.	NO.	SMR CODE	STOCK NUMBER	PART NUMBER	FSCM	USABLE ON CODE	U/M	
						GROUP 1801 CONTINUED		
86	1	PAOZZ	2510-00-176-9146	11639652	19207	WINDSHIELD ASSEMBLY (W/O WIPER MOTOR AND LINKAGE) B30,B31,B32	EA	
86	2	PAOZZ	5340-00-093-5789	11644916	19207	CATCH WINDSHIELD HOOD830,831,832	EA	
86	3	XBOZZ		11644921	19207	.PANEL ASSEMBLY WINDSHIELD830,831,832	EA	
86	4	PAOZZ	5340-00-177-8114	7331320	19207	BRACKET ANGLE WINDSHIELD TOP HORIZONTAL ROD	EA	
36	5	PAOZZ	5305-00-527-5751	441375	21450	.SCREW ASSEMBLED WINDSHIELD BRACKET ATTACHINGB30,B31,B32	EA	
36	6	PAGZZ	5340-00-764-2334	MS 51939-1	96906	LOOP STRAP FASTENER-WINDSHIELD	EA	
36	7	PAOZZ	5305-00-531-0341	440485	21450	SCREW ASSEMBLED STRAP FASTENER AND MIRROR ATTACHING830 831,832	EA	
86	8	PAOZZ	5340-00-753-3740	8690460	19207	STRAP ASSEMBLY WINDSHIELD TIE DOWN COTTON WEBBING	EA	
86	8	PAOZZ	5340-30-168-7111	11630570	19207	STRAP WEBBING WINDSHIELD TIE DOWN NYLON, OPTIONAL WITH 8690460	EA	
36	9	PAOZZ	2540-00-165-4041	7331383	19207	PIN ASSEMBLY, WINDSHIELD HINGEB30, B31, B32	EA	
36	10	PAOZZ	5310-30-984-3806	MS51922-9	96906	NUT SELF LOCKING HEXAGON 5-16 18UNC-TO ATTACH WINDSHIELD HINGE TO COML	EA	
36	11	PAOZZ	5306-00-225-8498	MS90725-33	96906	BOLT MACHINE 5-16 18UNC2AX7-8IN-TO ATTACH WINDSHIELD HINGE TO COML	EA	
6	12	PAOZZ	5306-00-225-8500	MS90725-35	96906	BOLT MACHINE 5-16 18 X 1 1-8 IN LG-TO ATTACH HINGE TO COWL	EA	
36	13	XBOZZ		11644887	19207	HINGE ASSEMBLY WINDSHIELD	EA	
36	14	PAOZZ	5305-00-007-3023	11641085-1	19207	.SCREW THREAD TO ATTACH HINGE TO WINDSHIELD830,831,832	EA	
36	15	XBOZZ		11644912	19207	.HINGE ASSEMBLY WINDSHIELD	EA	
86	16	PAOZZ	5305-00-006-8410	11641086-1	19207	SCREW, TAPPING TO ATTACH HINGE TO WINDSHIELD	EA	
86	17	PAOZZ	5305-00-840-6694	MS24621-29	96906	SCREW, TAPPING THREAD FORMING, CROSS RECESSED NO 8/32 TO ATTACH COVER AND GASKET TO WINDSHIELD PANELB30,B3.,B32	EA	
86	18	XBOZZ	1	11 644901	19207	.COVER WINDSHIELD PANEL	EA	
86		PAGZZ	5330-00-143-8710	No. of the Control of	19207	.GASKET, WINDSHIELD COVER	EA	
00						830,831,832		
36		PAOZZ	5305-00-044-4162		96906	SCREW TAPPING 8X7-8IN TO ATTACH BUMPER TO WINDSHIELD PANEL. B30-831-832	EA	
36	21	PAOZZ	5340-00-008-5831	11644886	19207	BUMPER ASSEMBLY WINDSHIELD ASSEMBLY 830,831,832	EA	
	1							
						189		1

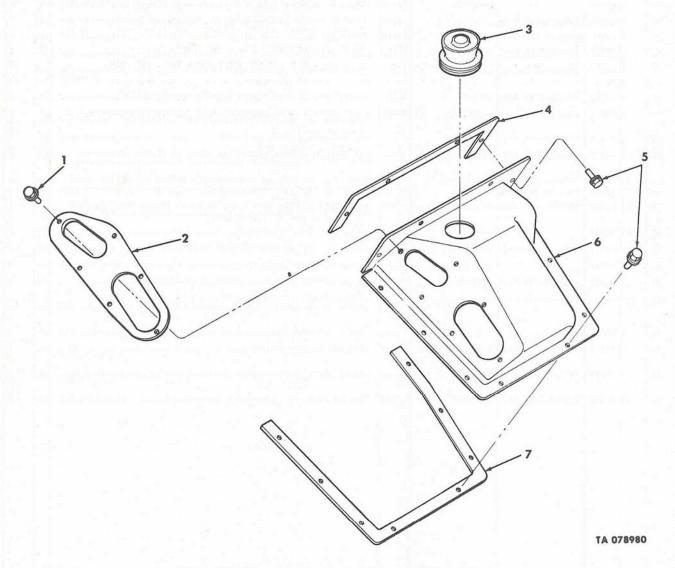


Figure 87. Transmission Cover Plate and Related Parts.

(1)		SECTION (2)	(3)	(4)	(5)	TM9-2320-21.8-20P	(7)	(8
LUSTR						DESCRIPTION		QT
(a) FIG NO.	(b) ITEM NO.	SMR CODE	FEDERAL STOCK NUMBER	PART NUMBER	FSCM	USABLE ON CODE	U/M	11
						COOLD LOOK FLOROS TO ANSWESS ON COVER DIATE		
7119						GROUP 1805 FLOORS, TRANSMISSION COVER PLATE AND RELATED PARTS		
87	,	PAOZZ	5306-00-042-5379	425379	21450		EA	
٠,	Î	TAULL	3500-00-042-3517	423317	22170	ATTACH ING		
87	2	XBOZZ		8754850	19207	RETAINER TRANSMISSION COVER PLATE GASKET	EA	
87	3	PAOZZ	2530-00-678-3008	8754098	19207	BOOT DUST AND TRANSMISSION SHIFT LEVER AT COVER, PART OF KIT 5702243 PART OF KIT, P/N 5702243	EA	
87	4	PAOZZ	5330-00-222-9036	7331373	19207	GASKET TRANSMISSION COVER PLATE FRONT	EA	
87	5	PAOZZ	5306-00-042-5389	425389	24617	SCREW AND WASHER TRANSMISSION COVER PLATE ATTACHING	EA	
87	6	XBOZZ		7331369	19207	PANEL TRANSMISSION COVER	EA	
87	7	PAOZZ	5330-00-230-3719	7331372	19207	GASKET TRANSMISSION COVER PLATE REAR	EA	
87 65	1	PAOZZ	2540-00-887-1343	5702243	19207	PARTS KIT DUST AND TRANSMISSION	EA	
11 87	3				155.71	SEAL CLUTCH ROD BOOT DUST AND	EA	
23 57	8					BOOT, ACCELERATOR ROD BOOT, TRANSMISSION GEAR SHIFT	EA	
87		PAOZZ	2510-00-043-3742	5703326	19207	PARTS KIT DUST AND TRANSMISSION	EA	
11 23	3 8					SEAL CLUTCH ROD BOOT, ACCELERATOR ROD	EA	
57 65	16				100	BOOT, TRANSMISSION GEAR SHIFT SHIELD, DUST	EA	
87	3				1775	BOOT	EA	
			MINISTER STATE					
			2 75 11 11					
					3			
			×					
			-111					
					1000			
	M							
				La Nevaria	Paris.			
						191		
		N. A. A. A.			0.71			-

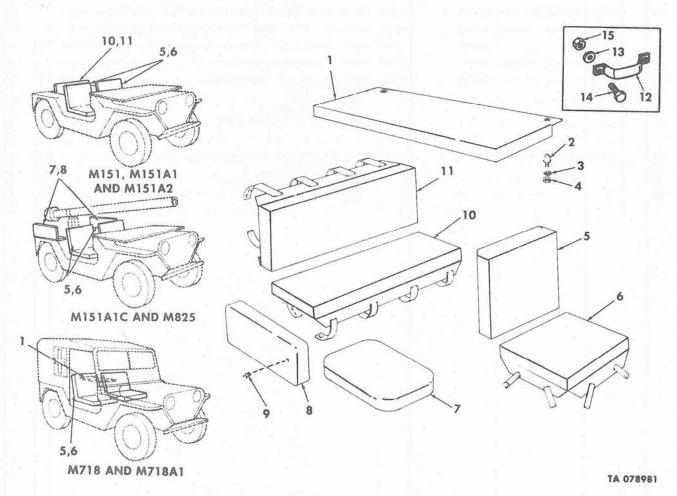


Figure 88. Seat Cushions and Safety Grab Bar.

(1)		(2)	(3)	(4)	(5)	TM9-2320-218-20P	(7)	(8
a) IG	(b) ITEM	SMR	FEDERAL STOCK	PART NUMBER	FSCM	DESCRIPTION	и/м	QT IN: IN: UN
10.	NO.	CODE	NUMBER	NOMBER	FSGM	USABLE ON CODE	U/M	01
						GROUP 1806 UPHOLSTERY AND SEATS		
8	1	PAOZZ	2540-00-945-9191	11598849	19207	CUSHION SEAT SIDE SEAT COTTON DUCK243,830	EA	
88	1	PAOZZ	2540-00-241-8576	11630566	19207	CUSHION ASSEMBLY SIDE SEAT NYLON OPTIONAL WITH 11598849 243,830	EA	
8	2	PAOZZ	5325-00-907-0704	10921905-1	19207	STUD TURNBUTTON TO ATTACH SIDE CUSHION ASSEMBLY243,830	EA	
8	3	PAOZZ	5310-00-045-4007	MS35338-41	96906	WASHER LOCK-FOR 6 SCREW SIZE-TO ATTACH SIDE CUSHION TURNBUTTON STUD243,830	EA	
8	4	PAOZZ	5310-00-934-9747	MS35649-262	96906	NUT PLAIN HEXAGON 6 32UNC2B-TO ATTACH SIDE CUSHION TURNBUTTON STUD243,830	EA	
8	5	PAOZZ	2540-00-678-2965	8754948	19207	CUSHION ASSEMBLY FRONT COTTON DUCK	EA	
8	6	PAOZZ	2540-00-678-1804	8754900	19207	CUSHION SEAT FRONT SEAT COTTON DUCK	EA	
8	7	PAOZZ	2540-00-832-5665	10936840	19207	CUSHION SEAT INDIVIDUAL SEAT911,831	EA	
8	8	PAOZZ	2540-00-832-5664	10936838	19207	CUSHION SEAT BACK INDIVIDUAL SEAT911,831	EA	
8	9	PADZZ	5305-00-988-3784	MS35191-289	96906	SCREW MACHINE 1-4 28UNF2AX1-2IN-TO ATTACH REAR SIDE SEAT BACK 4 AND REAR SIDE SEAT 8911,831	EA	
8	10	PAOZZ	2540-00-678-2977	7345140	19207	CUSHION SEAT REAR SEAT COTTON DUCK	EA	
8	11	PAOZZ	2540-00-678-1805	7345149	19207	CUSHION ASSEMBLY BACK COTTON DUCK178,910,832	EA	
8	12	PAOZZ	2540-01-038-8295	11598950	19207	BAR, SA FETY PASSENGERS	EA	
8	13	PAOZZ	5310-00-809-4058	MS 27 18 3-10	96906	WASHER, FLAT PASSENGERS HAND RAIL	EA	
8	14	PAOZZ	5305-00-068-0506	MS90726-6	96906	BOLT, EYE PASSENGERS HAND RAIL	EA	
8	15	PAOZZ	5310-00-087-4652	MS 2036 5-428C	96906	NUT, SELF-LOCKING PASSEMGERS HAND RAIL	EA	
						193		

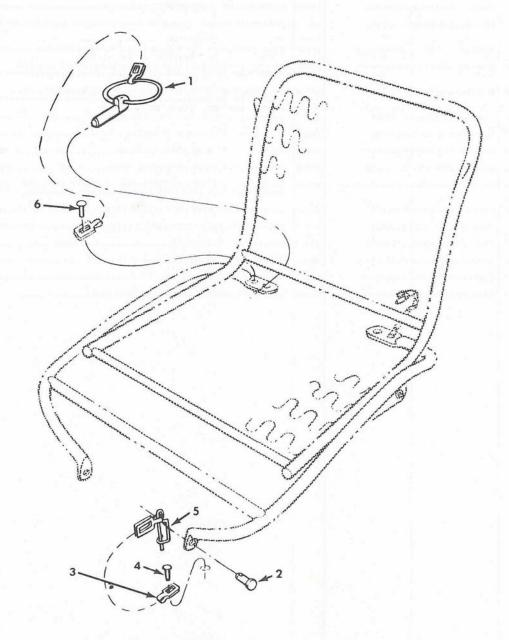


Figure 89. Front Seat Retaining Pins.

TA 078982

IG I	TION (b)	(2)	(3)	(4)	(5)	(6)	(7)	(8)
a) IG I							1 1	
0.	ITEM	SMR	FEDERAL STOCK	PART	5004	DESCRIPTION		INC
	NO.	CODE	NUMBER	NUMBER	FSCM	USABLE ON CODE	U/M	UNI
						GROUP 1806 CONTINUED		
	,	01077	5215 DO 415 5725	10006540	10207		EA	
89	1	PAOZZ	5315-00-815-5725	10885549	19207	CHAIN ASSEMBLY FRONT SEAT	LA	
89	2	PACZZ	5315-00-010-3496	431780	21450	PIN FRONT SEAT RETAINER	EA	
39	3	PAOZZ	4010-00-262-1551	42C14155-1	80244	CHAIN FRONT SEAT RETAINER,6 IN LG	EA	
39	4	PAOZZ	5305-00-253-5620	MS21318-29	96906	SCREW, CRIVE FRONT SEAT CHAIN RETAINER	EA	
89	5	PAOZZ	5315-00-871-3858	8754047	21450	CLIP LOCKING FRONT SEAT PIN	EA	
39	6	PAOZZ	5320-00-264-3282	MS16536-62	96906	RIVET FRONT SEAT CHAIN RETAINING	EA	
		1,6						
			THE LOUIS YES					
	. 3							
	-							
			1 (7, 1381)					
				3111111111111				
-								
					7			
	111		13-37-44.13-					
					12			
			Free Base					
					3			
	11					195		

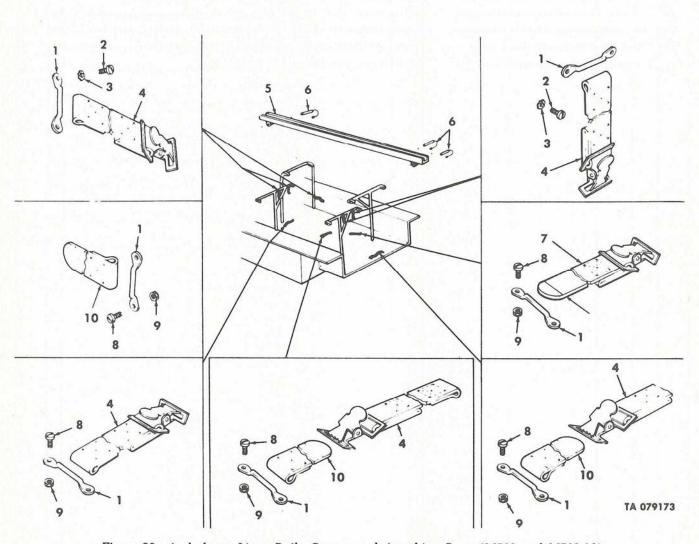


Figure 90. Ambulance Litter Rails, Straps, and Attaching Parts (M718 and M718A1).

(1)		(2)	(3)	(4)	(5)	TM9-2320-218-20P	(7)	(8)
	ATION		12224700000			DESCRIPTION		Q
G O.	(b) ITEM NO.	SMR CODE	FEDERAL STOCK NUMBER	PART NUMBER	FSCM	USABLE ON CODE	U/M	U
0	1	PAOZZ	5340-00-764-2334	MS51939-1	96906	GROUP 1808 AMBULANCE LITTER RAILS, STRAPS LOOP FOOTMAN STRAP MOUNTING	EA	1000
00	2	PAOZZ	5305-00-989-7434	MS35207-263	96906	SCREW MACHINE 10 32UNF2AX1-2IN-TO ATTACH LITTER RAIL STRAP	EA	
0	3	PAOZZ	5310-00-596-7691	MS35335-32	96906	WASHER LOCK-FOR 10 SCREW SIZE-TO ATTACH LITTER RAIL STRAP LOOP243,830	EA	
00	4	MFOZZ		10950890-1	19207	STRAP ASSEMBLY LITTER RAIL MFD,(14 IN )WEBBING 8305002632477 (1)BUCKFL 5340000576956243,830	EA	
0	4	MFOZZ		11630491-1	19207	STRAP ASSFMBLY, LITTER RAIL, MFD, (14 IN) WEBBING 8305002673009, (2) BUCKLES 5340000576956243,830	EA	
0	5	XBOZZ		10950950	19207	RAIL AND RETAINER AMBULANCE LITTER243,830	EA	
90	6	PAOZZ	5340-00-832-6044	11598847	19207	PIN ASSEMBLY LITTER RAIL BRACKET243,830	EA	
90	7	MFOZZ		11598966	19207	STRAP ASSEMBLY, LITTER RAIL, MFD, (20.51 IN) WEBBING, (1) BUCKLE 5340000576956, (1) CLIP 5340000787029243,830	EA	
90	7	MFOZZ		11630492	19207	STRAP ASSEMBLY, LITTER RAIL, MFD, (20.51 IN) WEBEING	EΑ	
0	8	PAUZZ	5305-00-989-7435	7521550	19207	SCPEW MACHINE 10 32UNF2AX5-8IN-TO ATTACH LITTER STRAP LOOPS. 243,830	EA	
90	9	PAOZZ	5310-00-877-5797	MS21044N3	96906	NUT SELF LOCKING HEXAGON 13 32UNF38-TO ATTACH LITTER STRAP LOOPS	EA	
90	10	MFOZZ	100	10950891-3	19207	STRAP ASSEMBLY, LITTER RAILS, MFD, (27 IN) WEBBING 8305002632477, (1) CLIP 5340000787029243,830	EA	
0	10	MFOZZ		11630490-3	19207	STPAP ASSEMBLY, LITTER RAIL, MFD, (27 IN) WEBBING 8305002673009, (1) CLIP 5340000787029243,830	EA	
					7.2			
			The Part of	With the same				
			一件 语 1 单 )					
			X - L A				-	

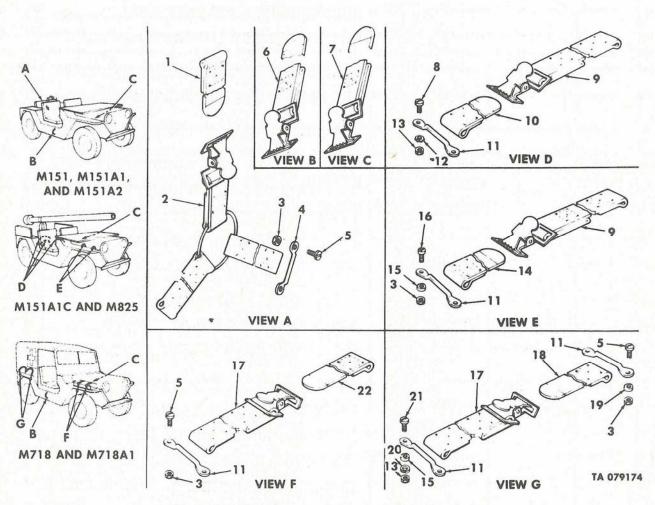


Figure 91. Miscellaneous Straps and Attaching Parts.

(1)		(2)	(3)	(4)	(5)	(6) TM9-2320-218-20P	(7)	(8)
LUSTR	1					DESCRIPTION		QT
(a) FIG NO.	(b) ITEM NO.	SMR CODE	FEDERAL STOCK NUMBER	PART NUMBER	FSCM	USABLE ON CODE	U/M	INC
						GROUP 1808 CONTINJED		
91	1	PAOZZ	5340-00-158-1433	7345194	19207	STRAP WEBBING GASOLINE CAN HOLD DOWN WITH END CLIP COTTON DUCK	EA	
91	1	PAOZZ	5340-00-158-1433	11630578	19207	STRAP WEBBING WITH END CLIP, NYLUN, GASOLINE CAN HOLD DOWN, OPTIONAL WITH 5340-00-158-1433	EA	
91	2	PAOZZ	5340-00-578-1417	7345189	19207	STRAP WEBBING GASOLINE CAN HOLD DOWN COTTON DUCK178,910 832	EA	
91	2	PACZZ	5340-01-026-0468	11630577	19207	STRAP, WEBBING NYLON, GASOLINE CAN HOLD DOWN, OPTIONAL WITH 5340-00-678-1417178,910,832	EA	
91	3	PAOZZ	5310-00-877-5797	MS21044N3	96906	NUT SELF LOCKING HEXAGON 10 32UNF3B, GASOLINE CAN STRAP LOOPS M151 M151A1, M151A2, 6, SHOVEL LOOPS M151A1C M825, 8, BLANKET LOOPS M718 AND M718A1, 4	EA	
91	4	PAOZZ	5340-00-916-6539	MS51939-2	96906	LOOP STRAP FASTENER-GASOLINE CAN STRAP MOUNTING178,910 832	EA	
91	5	PAOZZ	5305-00-989-7435	7521550	19207	SCREW MACHINE 10 32 UNF2AX-8IN-TO ATTACH GAS CAN STRAP LOOPS, 6, SPLINT SET LOOPS, 8, 4718A1, BLANKET LOOPS, 4, M718, M718A1 178, 243, 910, 911, 830, 832	EA	
91	6	MFOZZ		59 26 36	19207	STPAP ASSEMBLY ATTACH SHOVEL, MFD (20 IN) WEBBING 8305002632477, (1) BUCKEL 5340000576956, (1) CLIP 5340000787029 178,243,910,830,832	EA	
91	7	MFOZZ	5. 39. Miles	592635	24617	STRAP WEBBING ATTACH AXE, MFD, (16 IN) WEBBING 8305002632477, (1) BUCKEL 5340000576956, (1) CLIP 5340000787029	EA	
91	7	MFOZZ		11630463-3	19207	STRAP, WEBBING, NLON ATTACH 4XE, MFD, (16 IN) WEBBING 8305002673009, (1) BUCKEL 5340000576956, (1) CLIP 5340000787029	EA	
90	8	PAOZZ	5305-00-989-7434	MS35207-263	96906	SCREW MACHINE 10 32UNF2AX1-2IN TO ATTACH TUBE COVER STRAP,8, CLEANING SHAFT LOOPS,4243,911,830,831	EA	
91	9	MFOZZ		10944427	19207	STRAP ASSEMBLY TUBE COVER, SHOVEL AND CLEANING SHAFT, MFD (2 IN )WEBBING 8305002632477, (1) BUCKEL 5340000576956911,831	EΑ	
91	9	MFOZZ	7 1 -	11630493	19207	STRAP ASSEMBLY (2)SHOVEL, (1)CLEANING SHAFT, (1)LEFT TUBE CORER (1)RIGHT TUBE COVER, MFD, (2 IN ) WEBBING 8305002673009 (1) BUCKEL 5340000576956	EA	
91	10	MFOZZ		10945121-2	19207	STRAP WEBBING TUBE COVER AND CLEANING SHAFT, MFD, (14 IN )WEBBING 8305002632477, (1) CLIP 5340000787029911,831	EA	
91	10	MFOZZ		11630494-2	19207	STRAP, WEBBING, NYLON TUBE COVER, MFD 14 IN WEBBING 8305002673009,(1)CLIP 5340000787029911,831	EA	
91	11	PAOZZ	5340-00-764-2334	MS51939-1	96906	LOOP STRAP FASTENER TUBE COVER STRAP,2,CLEANING SHAFT STRP, 2,SHOVEL STRAP,4,SPLINT SET STRAP,M718,M718A1,4,BLANKET STRAP M718 M718A1,4,	EA	
91	12	PAOZZ	5310-00-596-7691	MS35335-32	96906	WASHER LOCK FOR SIZE 10 SCREW, TUBE COVER LOOPS, 8, CLEANING SHAFT STRAP LOOPS, 4,	EA	
91	13	PAOZZ	5310-00-934-9751	MS35650-302	96906	NUT PLAIN HEXAGON 10 32UNF2B TUBE COVER STRAP LOOPS,8, CLEANING SHAFT LOOPS,4,8LANKET LOOPS,4,243,911,830,831	EA	
91	14	MFOZZ		11630494-1	19207	STRAP, WEBBING ATTACH SHJVEL, (8 IN ) WEBBING 8305002673009, (1)CLIP 5340000787029911,831	EA	
91	14	MFOZZ		10945121-1	19207	STRAP ASSEMBLY TO ATTACH SHOVEL JFD FROM (8 IN) WEBBING COTTON 5305002632477 AND (1) CLIP 5340000787029911,B31	EA	
91	15	PAOZZ	5310-00-809-8546	MS27183-8	96906	WASHER FLAT FOR SIZE 10 SCREW, SHOVEL STRAP LOOPS, 8, BLANKET LOOPS, 4,243, 911, B30, B31	EA	
91	16	PAOZZ	5305-00-993-1848	MS35207-265	96906	SCREW MACHINE 10 32UNF2AX3-4IN-TO ATTACH SHOVEL STRAP LOOPS- 911,831	EA	
91	1	MFOZZ		11630491-2	19207	STRAP ASSEMBLY SPLINT SET (2) BLANKET SET (2), MFD, (20 IN) WEBBING 8305002673009, (1) BUCKLE 5340000576956243, B30	EA	
91	17	MFOZZ		10950890-2	19207	STRAP ASSEMBLY COTTON TO ATTACH SPLINT SET (2) BLANKET (2) MFD FROM (21 IN) WEBBING 8305002632477 AND (1) BUCKLE 5340000576956	EA	
						199		

(1)		SECTION (2)	(3)	(4)	(5)	(6) TM9-2320-218-20P	100	441
	ATION				(3)	(6)	(7)	(8)
a) IG	(b) ITEM NO.	SMR CODE	FEDERAL STOCK NUMBER	PART NUMBER	FSCM	DESCRIPTION		QTY INC IN
	-		Nomber	NOWBER	FSUM	USABLE ON CODE	U/M	UNI
91	18	MFOZZ		10950891-3	19207	STRAP ASSEMBLY, LITTER RAIL REAR MFD (27 IN)WEBBING 8305002632477,(1)CLIP 5340000787029243,830	EA	
)1	18	MFOZZ		11630490-3	19207	STRAP ASSEMBLY, BLANKET SET, MFD, (27 IN) WEBBING 8305002673009, (1) CLIP 5340000787029243, B30	EA	
1	19	PAOZZ	5310-00-823-8804	MS27183-9	96906	WASHER FL &T-FOR 10 SCREW SIZE-TO ATTACH AMBULANCE BLANKET STRAP LOOPS243,830	EA	
1	20	PAOZZ	5310-00-045-3296	MS 35338-43	96906	WASHER LOCK-FOR 10 SCREW SIZE-TO ATTACH AMBULANCE BLANKET STRAP LOOPS	EA	
91	21	PAOZZ	5305-00-995-3444	MS35207-266	96906	SCREW MACHINE 10 32UNFZAX7-8IN-TO ATTACH AMBULANCE BLANKET STRAP LOOPS243,830	EA	
							-	
			1					
			. Kori-ii					
						Frankling mand to State		
						200		

THIS PAGE INTENTIONALLY LEFT BLANK

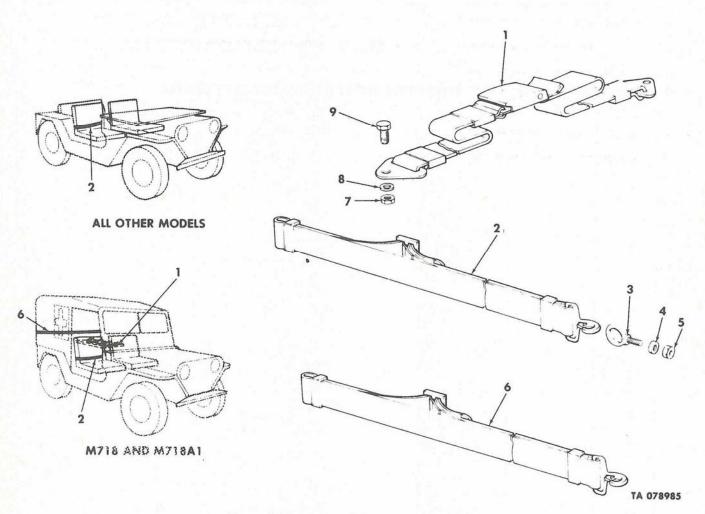


Figure 92. Driver and Passenger Seat Belts.

(1)		ECTION (2)	[3]	(4)	(5)	TH9-2320-218-20P	(7)	(8)
USTRA	-		2222200			DESCRIPTION		QTY
3.	(b) ITEM NO.	SMR CODE	FEDERAL STOCK NUMBER	PART NUMBER	FSCM	USABLE ON CODE	U/M	UN
						GROUP 1808 CONTINUED		
92	1	PAOZZ	2540-00-894-1274	JJ8185	81348	BELT AUTOMOBILE LAP SIDE SEAT243,830	EA	
2	2	PAOZZ	5340-00-591-3444	7071436	19207	STRAP WEBBING SAFETY BELT COTTON DUCK OPTIONAL WITH 5340-00-591-3444.	EA	
2	2	PAOZZ	5340-01-033-8541	11630579-1	19207	STRAP, WEBBING SAFETY, NYLON, OPTIONAL WITH 5340-00-591-3444	EA	
12	3	PACZZ	5306-00-168-3061	10950786	19207	BOLT EYE SAFETY BELT CO-DRIVER	EA	
2	4	PAOZZ	5310-00-809-4061	MS27183-15	96906	WASHER FLAT-FOR 3-8 SCREW SIZE-CO-DRIVER SAFETY BELT EYE RETAINING	EA	
92	5	PAUZZ	5310-00-087-4652	MS51922-17	96906	NUT SELF LOCKING HEXAGON 3-8 LOUNC CO-DRIVER SAFETY BELT EYE RETAINING	EA	
92	ó	PAOZZ	2540-00-832-6049	5601318-2	19207	STRAP, ASSEMBLY COTTON, SAFETY BELT, REAR	EA	
92	6	PAUZZ	5340-30-168-7112	11630579-2	19207	STRAP WERBING, NYLON SAFETY BELT REAR243,830	EA	
92		PAOZZ	5310-00-088-0552		96906	NUT SELF LOCKING HEXAGON 7-16 20UNF3B-TO ATTACH SAFETY BELT ASSEMBLY-SIDE SEAT	EA	
92	8	PAUZZ	5310-00-809-5997	MS27183-17	96906	WASHEP FLAT-FOR 7-16 SCREW SIZE-TO ATTACH SAFETY BELT ASSEMBLY-SIDESEAT	EA	
92	9	PAOZZ	5305-00-710-4190	MS90726-85	96906	SCREW CAP HEXAGON HEAD 7-16 20JNF2AX1IN-TO ATTACH SAFETY BELT ASSEMBLY-SIDE SEAT	EA	
	. The							
			W					
		Man						
				- 1 FW	14 m			
				The oracle				
			L. Aller					
			100					
		-	7 7 7 7		(V)			
	1		The state of		<b>27</b>			1
					77/			
				174 44				1
			In all a					
						203		

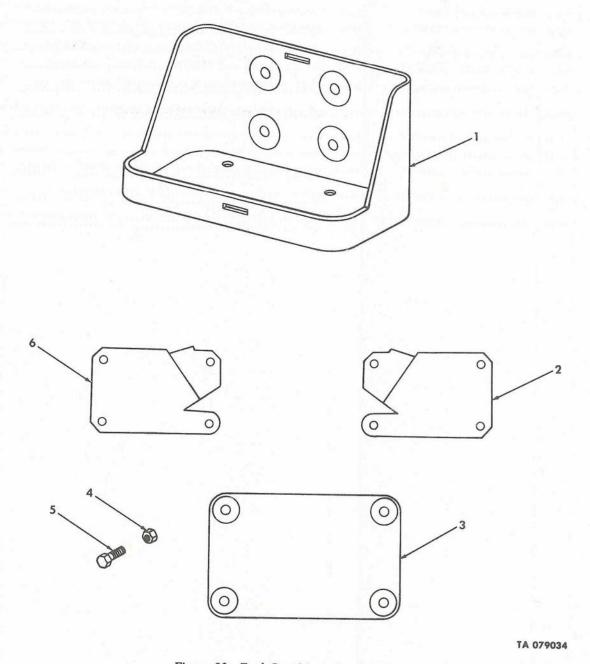


Figure 93. Fuel Can Mounting Bracket.

441	5	ECTION	11	(4)	(5)	TM9-2320-218-20P	(7)	(8)
(1) USTRA	TION	(2)	(3)	(4)	(0)	DESCRIPTION		QTY
a)	(b)	SMR	FEDERAL STOCK	PART			U/M	INC
0.	NO.	CODE	NUMBER	NUMBER	FSCM	USABLE ON CODE	0,	-
						GROUP 1808 CONTINUED	EA	
93		PAOZZ	2590-00-473-6331		19207	BRACKET DRUM FUEL CAN MOUNTING243,911,830,831 REINFORCEMENT FUEL CAN MOUNTING243,830	EA	
13		XBOZZ	- 516 117 1	11660470-2 10950870	19207	PLATE ASSEMBLY FUEL CAN MOUNTING BRACKET243,911,830,831	EA	
93		PAGZZ	5310-00-959-1488		96906	NUT, SELF LOCKING FUEL CAN MOUNTING BRACKET243,911,830	EA	-1
93		PAOZZ	5305-00-269-2807		96906	2/2 911 930	EA	
93	6	XBOZZ		11660470-1	19207	REINFORCEMENT FUEL CAN MOUNTING	EA	
		- 3						
					N. W.			
		1 0						
					J- 11			
			b) a single					
		- 1	1 1 2					
			1			A STATE OF THE STA		
	-			13.2		The second secon		
						205		

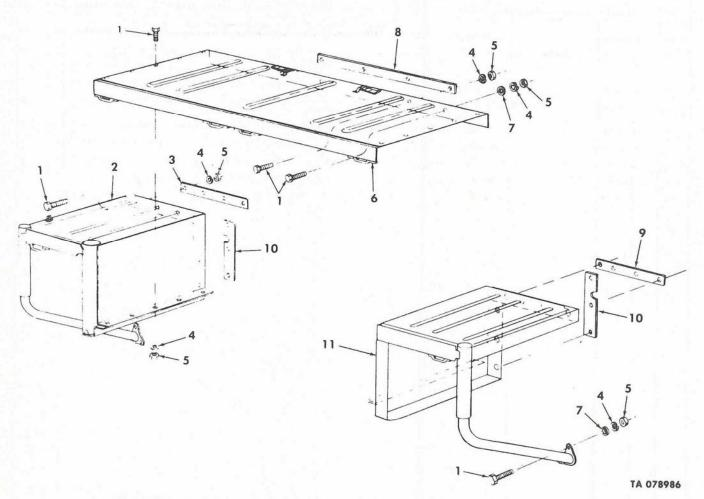


Figure 94. Ambulance Body Extensions and Related Parts (M718 and M718A1).

743		ECTION.	(3)	(4)	(5)	(6)	(7)	(8)
(1) USTRA	TION	(2)	(0)	(4)	(0)	DESCRIPTION		QTY
a)	(b)		FEDERAL			Second Hor		INC
IG O.	NO.	SMR CODE	STOCK NUMBER	PART NUMBER	FSCM	USABLE ON CODE	U/M	UNI
+								
						GROUP 1812 SPECIAL PURPOSE BODIES	EA	
94	1	PAOZZ	5306-00-225-9089	MS90726-34	96906	SCREW, CAP, HEXAGON TO ATTACH L AND R EXTENSION ASSYS TO BODY 18 CENTER EXTENSION ASSY TO BODY:6> CENTER EXTENSION TO L AND R EXTENSIONS 10		
94	2	XBOZZ		10950888	19207	EXTENSION ASSEMBLY BODY LEFT AMBULANCE243	EA	
94	2	XBOZZ		11660409	19207	EXTENSION ASSEMBLY BODY LEFT AMBULANCEB30	EA	
94	3	XBOZZ		10950884	19207	PLATE, BODY EXTENSION, UPPER LEFT243,830	EA	
94	4	PAOZZ	5310-00-407-9566	MS 35338-45	96906	WASHER, LOCK TO ATTACH L AND R EXTENSION ASSYS TO BODY 18 CENTER EXTENSION ASSY TO BODY:6> CENTER EXTENSION TO L AND R EXTENSIONS 10	EA	
94	5	PAOZZ	5310-30-880-7746	MS 51968-5	96906	NUT, PLAIN, HEXAGON TO ATTACH L AND R EXTENSION ASSYS TO BODY 18 CENTER EXTENSION ASSY TO BODY 6 CENTER EXTENSION TO L AND R EXTENSIONS 10	EA	
0,		XBOZZ		10950887	19207	EXTENSION ASSEMBLY BODY CENTER AMBULANCE243,830	EA	
94		PAOZZ	5310-00-081-4219		96906	WASHER, FLAT TO ATTACH CENTER EXTENSION ASSY TO BODY 2 L AND R EXTENSION BRACES TO BODY 4243,830	EA	
94	р	XBOZZ		10950886	19207	PLATE REINFORCEMENT BODY EXTENSION LOWER CENTER243,830	EA	
94	9		75.6	10950885	19207	PLATE, BODY EXTENSION, UPPER RIGHT243,830	EA	
200		XBOZZ		10950883	19207	PLATE, VERTICAL, BODY EXTENSION243,830	EA	
94	12000	XBOZZ	W	10950889	19207	EXTENSION ASSEMBLY BODY RIGHT AMBULANCE243	EA	
94		XBOZZ	to the will	11660407	19207	930	EA	
						170		1
			5.5		100	207		

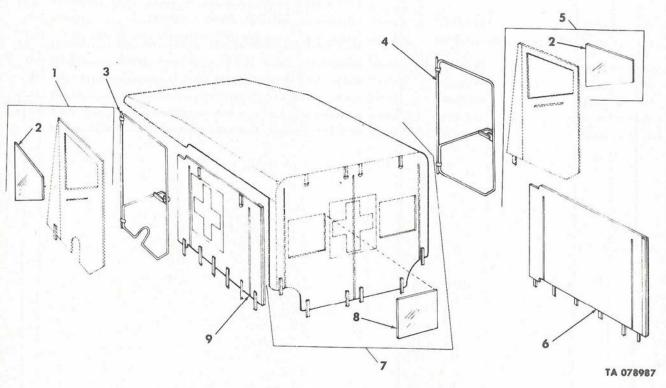


Figure 95. Ambulance Curtains (M718 and M718A1).

		ECTION	11			IM9-2320-218-20P	(7)	(8)
(1)		(2)	(3)	(4)	(5)	(6)	(0)	
LUSTR			FEDERAL			DESCRIPTION		INC
(a) FIG NO.	(b) ITEM NO.	SMR CODE	FEDERAL STOCK NUMBER	PART NUMBER	FSCM	USABLE ON CODE	<b>U/M</b>	IN UNIT
						GROUP 2201 CANVAS CURTAINS AND SUPPORTS		
95	1	PAOFF	2540-00-678-3083	7345100	19207	CURTAIN ASSEMBLY LEFT DOOR COTTON DUCK, OPTIONAL WITH CURTAIN NYLON 11630506243,830	EA	
95	1	PACEE	2540-00-472-1670	11630506	19207	CURTAIN ASSEMBLY LEFT DOOR NYLON243,830	EA	
95	2	PAOZZ	2510-00-789-0067	7331243	19207	DOOR FRAME ASSEMBLY LEFT HAND243,830	EA	
95		PAOFF	2540-00-248-1071		19207	CURTAIN ASSEMBLY BODY TOP AND REAR NYLON OPTIONAL WITH 11598850243,B30	EA	
95	3	PAOFF	2540-00-999-8862	11598850	19207	COVER FITTED BODY TOP AND REAR COTTON DUCK OPTIONAL WITH 11630530243,B30	EA	
95	4	PAOZZ	2510-00-789-0068	7331229	19207	DOOR FRAME ASSEMBLY RIGHT HAND VEHICULAR243,830	EA	
95	5	PAGEF	2540-00-472-1669	11630502	19207	CURTAIN ASSEMBLY RIGHT DOOR NYLON243,830	EA	
95		PAOFF	2540-00-678-3082		19207	CURTAIN ASSEMBLY RIGHT DOOR COTTON DUCK,OTIONAL WITH DOOR NYLON 2540-00-472-1669243,830	EA	
95		PAOFF	2540-00-945-9192	11598910	19207	CURTAIN VEHICULAR RIGHT SIDE COTTON DUCK	EA	
		PAOFF	2540-00-234-1172		19207	CURTAIN ASSEMBLY RIGHT SIDE NYLON243,830	EA	
95	1		2540-00-945-9193		19207	CURTAIN ASSEMBLY LEFT SIDEREAR COTTON DUCK243,830	EA	
95		PADFF		The Control of the Co	19207	CURTAIN ASSEMBLY VEHICULAR LEFT SIDE NYLON243,830	EA	
95	1	PAGEE	2540-00-248-1053	11630560	19201	CONTAIN ASSESSED		
						Party of the second of the sec		-
				100				
			1 1 1 1					
				1111				
								1
			1 . 4 .	100			1	
			1 7					
			No. of					
	-			)				1
				1000				
								1
				1000				1
							1	
			panaltil.	Care Interest.	100	Carolina (Giller Branchister B		1
			10000					
					×			
			4 1					
				/				
						209		

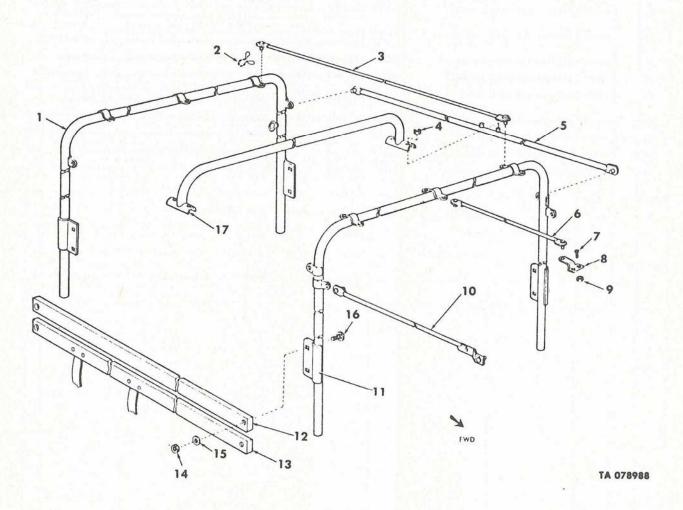


Figure 96. Ambulance Curtain Supporting Structure (M718 and M718A1).

	-	ECTION		(4)	(5)	(6)	(7)	(8)
(1)		(2)	(3)	(4)	(5)			QT
(a)	(b)	SMR	FEDERAL STOCK	PART		DESCRIPTION		INC
0.	NO.	CODE	NUMBER	NUMBER	FSCM	USABLE ON CODE	U/M	UNI
						GROUP 2201 CONTINUED		
96	1	PAOZZ	2540-00-004-6845	11598859	19207	BOW ASSEMBLY AMBULANCEREAR TOP243,830	EA	
96	2	PAUZZ	4010-00-484-3353	7331315	19207	RING AND CHAIN AMBULANCE ROD RETAINING243,830	EA	
96	3	PAOZZ	2540-00-006-1649	11598875-2	19207	ROD ASSEMBLY REAR VEHICULAR TOP243,830	EA	
96	4	PAOZZ	5310-00-984-3807	MS51922-13	96906	NUT SELF LOCKING HEXAGON 5-16 24UNF-TO ATTACH INTERMEDIATE BOW TO SUPPORT243,830	EA	
96	5	PAOZZ	2540-00-003-1020	11598999-1	19207	SUPPORT ASSEMBLY UPPER REAR LEFT243,830	EA	
96	5	PAGZZ	2540-00-003-1019	11598999-2	19207	SUPPORT ASSEMBLY UPPER REAR RIGHT243,830	EA	
96	8	PAOZZ	2540-00-003-3112	1	19207	ROD ASSEMBLY FRONT VEHICULAR TOP243,830	EA	
96		PAOZZ	5305-00-989-7435		19207	SCREW MACHINE 10 32UNF2AX5-8IN-TO ATTACH ROD BRACKET TO WINDSHIELD243,830	EA	
96		XBOZZ		11598915	19207	BRACKET ROD RETAINING WINDSHIELD243,B30	EA	
96		PAOZZ	5310-00-877-5797		96906	NUT SELF LOCKING HEXAGON 10 32UNF3B-TO ATTACH ROD BRACKET TO WINDSHIFLD243,830	EA	
96	10	PADZZ	2510-00-522-2622	11598914-1	19207	ROD VEHICULAR FRONT SIDE LEFT243,830	EA	1
	-	PAOZZ	2510-00-522-2621		19207	ROD VEHICULAR FRONT SIDE RIGHT243,830	EA	
96	81002		2540-00-003-8351	100	19207	BOW ASSEMBLY AMBULANCE TOP FORWARD243,830	EA	
96		PAOZZ	2540-00-003-0572	11598911	19207	SUPPORT ASSEMBLY LOWER REAR243,830	EA	
96	1000	XAOZZ		11598841	19207	SUPPORT ASSEMBLY LOWER RIGHT REAR243,B30	EA	
96	10000	XAOZZ			96906	NUT SELE LOCKING HEXAGON 5-16 ISUNC-TO ATTACH SUPPORTS TO	EA	-
96		PAOZZ	5310-00-984-3806		96906	BOWS	EA	
96	15	PAOZZ	5310-00-087-7493	M32/103-13	30700	2131030	EA	
96	16	PAOZZ	5306-00-721-5944	MS35751-41	96906	BOLT CARRIAGE SQUARE NECK 5-16 18UNCZAXIIN-TO ATTACH SUPPORTS TO BOWS	EA	
96	17	PAOZZ	2540-00-006-1650	11599000	19207	BOW ASSEMBLY AMBULANCE INTERMEDIATE243,830	CA	
				1.232				
		1 1						
			- 3					
			2					
	1				2			
				The Atlanta		A STATE OF THE PROPERTY OF THE PARTY OF THE		
			Total in	100		A Company of the Comp		
	-		111	100-1				
			174					
				I II				
			1. 1. 1. 1. 1. 1.					
							_	

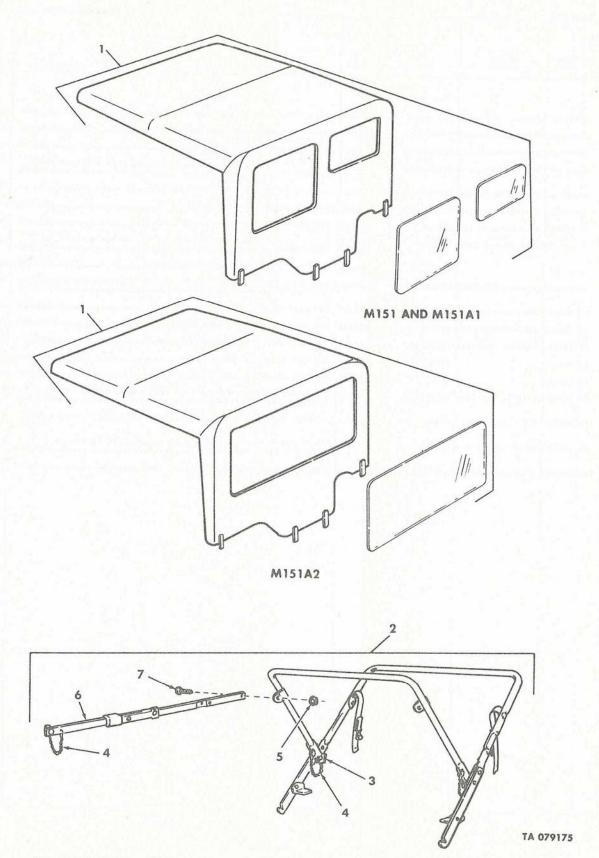


Figure 97. Folding Top — Canvas and Bow Assembly (M151, M151A1, and M151A2).

(1)		(2)	(3)	(4)	(5)	TM9-2320-218-20P (6)	(7)	(8)
(a) FIG	(b) ITEM NO.	SMR CODE	FEDERAL STOCK NUMBER	PART NUMBER	FSCM	DESCRIPTION  USABLE ON CODE	U/M	ING IN UNIT
	110.							
		1.7				GROUP 2201 CONTINUED  CURTAIN ASSEMBLY FOLDING TOP QUARTER AND BACK178,910,832	EA	
97		PAOFF	2540-00-064-6587 2540-01-020-2173		19207	COVER, FITTED FOLDING TOP, QUARTER AND BACK, NYLON, OPTIONAL WITH CURTAIN COTTON 2540-00-064-6587	EA	
in the						BOW VEHICULAR TOP FOLDING	EA	
97		PAOZZ	2540-00-165-4029 5305-00-165-8125		19207	SCREW WING BOW ASSEMBLY TOP	EA	
97		PAOZZ	4010-00-484-3353		19207	RING AND CHAIN BOW ROD RE TAINING178,910,832	EA	
97	- 54	PAOZZ	5310-00-159-1577		96906	NUT, SELF-LOCKING, 1-4 X20, ATTACH BAR ASSEMBLY178,910	EA	
0.7		D1077	2510-00-132-0919	11681738	19207	BAR ASSEMBLY TOP, ROOF BOW	EA	
97		PACZZ	5305-00-144-9929		19207	SCREW, SHOULDER TO ATTACH TOP BAR ASSEMBLY, ROOF BOW178	EA	
					-			
			110					
				1 118 100				
						- 105.0 · · · · · · · · · · · · · · · · · · ·		
					4			
					The same			
		[		A TOTAL CO.				
							1	
				1 P E 3				
					-			
			1 1	1 1			4	
					2			
					3 1			
			-					
				Jan N.	and the same	The state of the s		
			1000				S	
			The state of the s	1000				
			The second		U.			-
				Maria Milia		213		

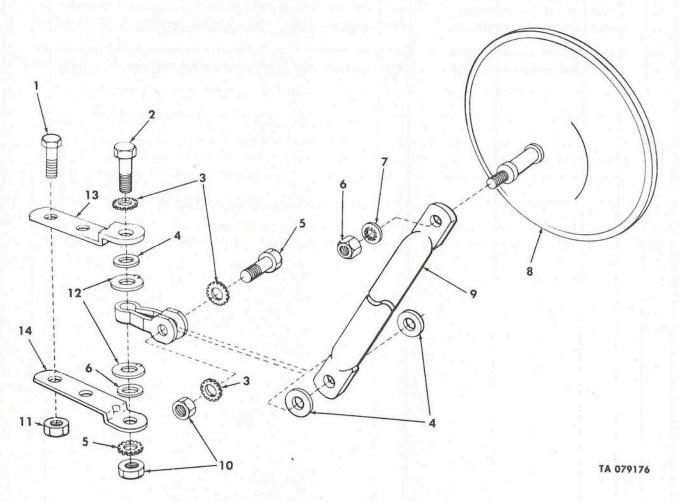


Figure 98. Rearview Mirror and Attaching Parts.

***		ECTION		(4)	(5)	TM9-2320-218-20P	(7)	(8
(1)	TION	(2)	(3)	(4)	(0)	DESCRIPTION		0
JSTR/	(b)		FEDERAL			DESCRIPTION		IN
3	ITEM	SMR	STOCK	PART	FSCM		и/м	U
). 	NO.	CODE	NUMBER	NUMBER	FSOM	USABLE ON CODE	+1	-
		1.				GROUP 2202 ACCESSORY ITEMS		
8	1	PAOZZ	5306-00-225-8500	MS90725-35	96906	SCREW, CAP, HEXAGON TO ATTACH MIRROR SUPPORT BRACKETS AND WINDSHIFLD HINGE TO BODY	EA	
8	2	PAOZZ	5340-00-177-7779	8754740	19207	BRACKET DOUBLE MIRROR SUPPORT UPPER	EA	
8	3	PAOZZ	5305-00-269-2807	MS 90726-64	96906	SCREW CAP HEXAGON HEAD 3-8 24UNF2AX1 1-2IN-TO ATTACH MIRROR BRACKET	EA	
8	4	PAOZZ	5310-00-595-7237	MS35333-42	96906	WASHER LOCK-FOR 3-8 SCREW SIZE-TO ATTACH MIRROR BRACKET TO BRACKETSZ-AND MIRROR ARM TO BRACKET Z	EA	
8	5	PAOZZ	5330-00-483-2408	7372705	19207	GASKET TO ATTACH MIRROR BRACKET TO BRACKET AND MIRROR ARM TO BRACKET	EA	
8	6	PAOZZ	5340-00-774-1403	7741403	19207	BRACKET MIRROR REAR VIEW	EA	
8	7	PAOZZ	5305-00-269-2805	MS90726-62	96906	SCREW CAP HEXAGON HEAD 3-8 24UNFZAX1 1-4IN-TO ATTACH MIRROR ARM TO BPACKET	EA	
8	8	PAOZZ	5310-00-971-7989	MS35691-5	96906	NUT PLAIN HEXAGON 1-4 28UNF2B-TO ATTACH OUTSIDE REAR VIEW MIRRORTO ARM.	EA	
8	9	PAOZZ	5310-00-550-1130	MS 35333-40	96906	WASHER LOCK-FOR 1-4 SCREW SIZE-TO ATTACH DUTSIDE REAR VIEW MIRROR TO ARM	EA	
8	10	PAOZZ	2540-00-884-1205	10950816	19207	MIRROR ASSEMBLY REAR VIEW DUTSIDE	EA	
8	11	PAOZZ	2540-00-165-4030	10950861	19207	ARM ASSEMBLY MIRROR REAR VIEW DUTSIDE	EA	
8	12	PAOZZ	5310-00-732-0559	MS51968-8	96906	NUT PLAIN HEXAGON 3-8 24UNF2B-TO ATTACH MIRROR BRACKET 1 AND MIRROR ARM 1	EA	
8	13	PAOZZ	5310-00-984-3806	MS51922-9	96906	NUT SELF LOCKING HEXAGON 5-16 LBUNG-TO ATTACH MIRROR SUPPORT BRACKETS AND WINDSHIELD HINGE TO BODY	EA	
98	14	PAOZZ	2540-00-177-9181	8754741	19207	BRACKET MOUNTING SUPPORT LOWER	EA	
98	15	PAOZZ	5310-00-832-5799	10950818	19207	WASHER KEY MIRROR BRACKETS TO BRACKETS	EA	
		11		Page 1				
				377-127				
			Maria 1971				1	
			1 11					
		1					-	
								1
							-	1
					Y			
				-1.				1
				100				1
			1 10	- 10 1 16				1
		1-2-1	1			the same of the sa	1	1
		100				Mary and Mary and the second s		1
				1-00 To 10				
		-		1		A CONTRACTOR OF THE STATE OF TH		
				N PRINCES	100	A STATE OF THE STA		
		- 17	11 1 1 1 1 1 1 1 1 1	1				
			1 - 1 - 1 - 1 - 1 - 1 - 1 - 1 - 1 - 1 -	The state of the s				
	-		11/2011	1000				
		1 - 7	The state of the state of		1			
		-	3 24 1	100 17 61				
			1			215	-	

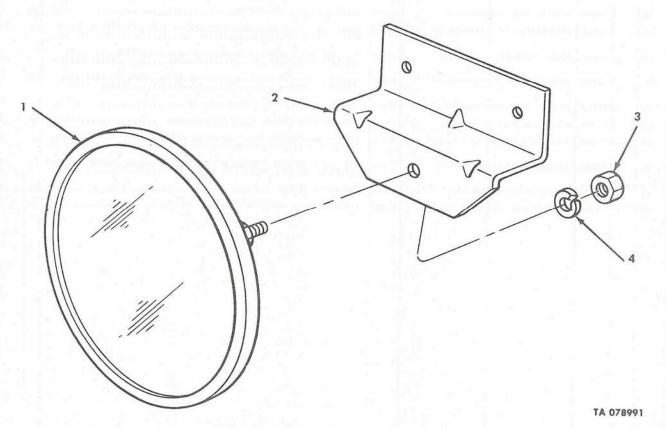


Figure 99. Rearview Mirror (on Windshield) and Attaching Parts (M151A2, M825, and M718A1).

(1)		(2)	(3)	(4)	(5)	(6)	(7)	(8) QTY
ustr a) iG	(b) ITEM	SMR	FEDERAL STOCK	PART		DESCRIPTION		INC
0.	NO.	CODE	NUMBER	NUMBER	FSCM	USABLE ON CODE	U/M	UNI
						GROUP 2202 CONTINUED		
99	1	PAOZZ	2540-00-884-1205	10950816	19207	MIRROR ASSEMBLYREAR CENTER OF WINDSHIELD830,831,832	EA	
99		XDOZZ	1 1 1 1 1	11644870	19207	BRACKET MOUNTING REAR VIEW MIRROR WINDSHIELD830,831,832	EA	
99	3	PAOZZ	5310-00-768-0319	MS 51 96 8-2	96906	NUT PLAIN HEXAGON 1-4 28UNF2B-TO ATTACH MIRROR830,831	EA	
99	4	PAOZZ	5310-00-582-5965	MS35338-44	96906	WASHER LOCK-FOR 1-4 SCREW SIZE-TO ATTACH MIRRORB30+B31 B32	EA	
	-							
		1		- 28				
	-							
			Walter V					
				200				ŀ
		1		1 7 1				
		31/2						
	, B		L 1 1/3 1/2					
		177				The second of th		
		10		1174		and the state of t		
						A Committee of the Comm		
		1						
			Maria de la Companya		- 1			
			The same					
			1.00					ì
				No.				
		-	huefi ' E					
		100				Converse and another processing or an April 1997 (1998) and the control of the co		
	11	1 1						
		- 1		7.44	7			
				1 - Y 11 - 13				
				1 7 6 30				
				170				
			1 - 15 - 6	The state of the s				
		- 2	The Tree of			217		

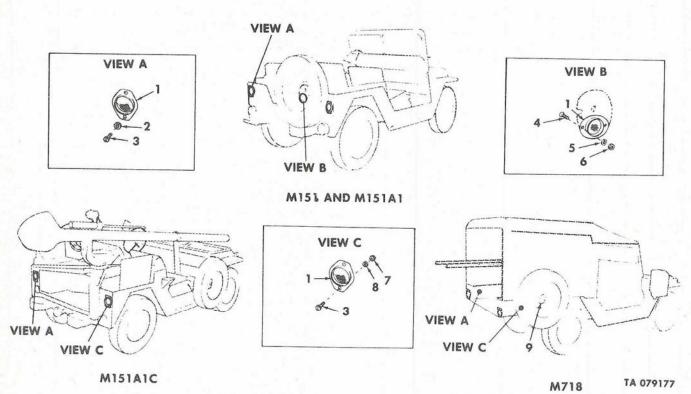


Figure 100. Reflectors and Attaching Parts (M151, M151A1, M151A1C, and M718).

(1)		(2)	(3)	(4)	(5)	TM9-2320-218-20P	(7)	(1
USTR	- 1	(~)	(3)	1.7		DESCRIPTION		Q.
(a)	(b)		FEDERAL			DESCRIPTION		11
IG IO.	NO.	SMR	STOCK NUMBER	PART NUMBER	FSCM	USABLE ON CODE	U/M	
						GROUP 2202 CONTINUED	-	
0	1	PAOZZ	9905-00-205-2795	6161059A	19207	REFLECTOR INDICATING-VEHICLE CLEARANCE178,243,910,911	EA	
00	2	PAOZZ	5310-00-143-6272	MS51858-10	96906	WASHER LOCK TO ATTACH REFLECTOR178,243,910,911	EA	
00	3	PAOZZ	5305-00-824-2279	MS35266-80	96906	SCREW, MACHINE 1-4 X28 X 5-8 LG TO ATTACH REFLECTORS(2)FOR M151 AND M151A1, (4)FOR M151A1C AND M718178,243,910,911	EA	
0	4	PACZZ	5305-00-957-6272	MS35190-269	96906	SCREW MACHINE 10 24UNC2A X3-8IN-TO ATTACH REFLECTOR TO SPARE TIRE CLAMP	EA	
00	5	PAUZZ	5310-00-596-7691	MS35335-32	96906	WASHER LOCK-FOR 10 SCREW SIZE-TO ATTACH REFLECTOR TO SPARE TIRE CLAMP	EA	
00	6	PAOZZ	5310-00-934-9758	MS 35649-202	96906	NUT PLAIN HEXAGON 10 24UNC2B-TO ATTACH REFLECTOR TO SPARE TIRE CLAMP	EA	
10	7	PAOZZ	5310-00-768-0319	MS51968-2	96906	NUT PLAIN HEXAGON 1-4 28UNF28-TO ATTACH REFLECTOR911	EA	
00		PAUZZ	5310-00-582-5965	A TOTAL DESCRIPTION OF THE PARTY OF THE PART	96906	WASHER LOCK-FOR 1-4 SCREW SIZE-TO ATTACH REFLECTOR911	EA	
00		PAOZZ	9905-00-176-0485		19207	242 P20	EA	
,,	,	FAULL	7,00 00 110 0100	220.1000				
- 1								-
	7							
						Fire Magazine 1 1 1		
		161	3					1
		7			1-3			1
				177 41				
	-				-		1	1
							1	
				1				1
						Control of the contro		
						Carried and the second second second		
					101			
			1 11		4			
			1	10 PM E 174		700 15		
		1111		and the				
			V 19	Due Jul 1				
	1					SHIP A STATE OF THE STATE OF TH		
	1					219		1

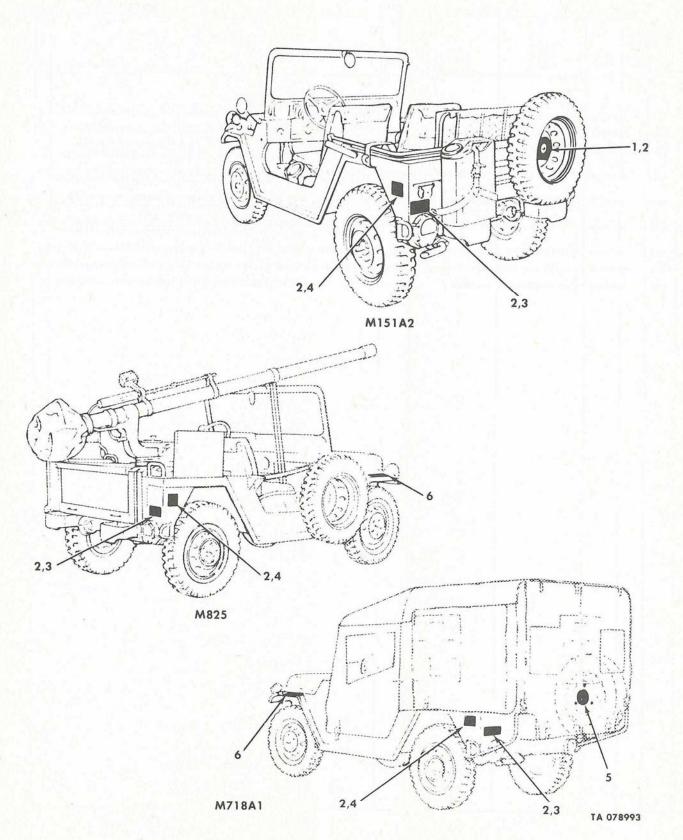


Figure 101. Reflector Tapes (M151A2, M825, and M718A1).

(1)		(2)	(3)	(4)	(5)	(6)	(7)	(8)
1	ATION (b)		FEDERAL			DESCRIPTION		QTY
(a) FIG NO.	ITEM NO.	SMR	STOCK NUMBER	PART NUMBER	FSCM	USABLE ON CODE	U/M	UNI
						GROUP 2202 CONTINUED		
101	1	PAOZZ	9390-00-176-0486	11644859	19207	REFLECTOR TAPE ADHESIVE BACKING RED SPARE TIRE CLAMP832	EA	
101	2	PAOZZ	8010-00-027-8378	11614197	19207	SEALER, SURFACE REFLECTOR TAPE	ΕA	
101	3	PAOZZ	9905-00-182-5043	11614174-4	19207	REFLECTOR TAPE ADHESIVE BACKING RED REAR	EA	
101	4	PAOZZ	9905-00-182-5041	11614174-1	19207	REFLECTOR TAPE ADHESIVE BACKING RED LEFT AND RIGHT SIDE B30,831,832	EA	
101	4	PAOZZ	9905-01-060-8527	11663067-1	19207	TAPE, REFLECTOR, RED 6.52 INCHES LONG LEFT AND RIGHT SIDE, REAR	EA	
101	5	PAOZZ	9905-00-176-0485	11644860	19207	REFLECTOR ADHESIVE BACKING RED SPARE TIRE SUPPORT243,B30	EA	
101	6	PAOZZ	9905-01-060-8528	11663067	19207	TAPE, REFLECTOR 6.52 INCHES LONG, LEFT AND RIGHT FRONT	EA	
						Acres de la Companya de la Companya de la Companya de la Companya de la Companya de la Companya de la Companya		
				A 100				b
				5-L	100			
				1,170				
						Plant of A. Salvini in		
				The second	1 -			
				10.10				
		-	V 18				1	
				1000				
		- 10						1
				100.07				
				. V				
				1 1 1 1 1 1 1 1 1	V.			
			2					
						per part of the period of the		
				12 × 2 ¥	1 -			1
			WITE COLUMN	ing and	94 - 11	My face to prompt a world for much of the filler of		-
		1			-			
						* * * * * * * * * * * * * * * * * * * *		
					-	5002		
			V V		11.		-	
						221		

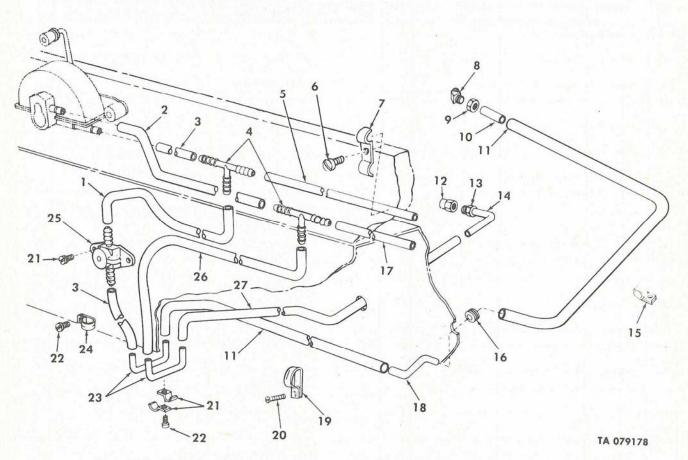


Figure 102. Windshield Wiper Vacuum Lines (M151, M151A1, M151A1C and M718).

LUSTR		(2)	(3)	(4)	(5)	(6)	(7)	(8)
1-1	ATION					DESCRIPTION		QT
(a) FIG NO.	(b) ITEM NO.	SMR CODE	FEDERAL STOCK NUMBER	PART NUMBER	FSCM	USABLE ON CODE	U/M	11
						GROUP 2202 CONTINUED		
02	1	MOOZZ		7345178	19207	HOSE, RUBBER TEE TO VALVE 15.75 IN LG, FABRICATE FROM 4720002032668	EA	
02	2	MOOZZ		7331423	19207	HOSE-RUBBER L.H MOTOR TO TEE 9.00 IN LG,FABRICATE FROM 4720002032668	EA	
02	3	SCOOM		7331422-2	19207	HOSE WINDSHIELD LH MOTOR TO VALVE TEE AND VALVE TO TUBE, FABRICATE FROM 6 IN HOSE, 4720002032668178, 243, 910, 911	EA	
02	4	PAOZZ	4730-00-483-0662	11598979	19207	TEE HOSE WINDSHIELD WIPER CONNECTING178,243,910,911	EA	
02	5	MOOZZ		7345176	19207	HOSE, RUBBER (1) HOSE, R. H MOTOR TO VALVE TEE 20.75 IN LG, FABRICATE FROM 4720002032668	EA	
02	6	PAOZZ	5305-00-527-5751	441375	21450	SCREW ASSEMBLED WINDSHIELD WIPER HOSE CLIPS TO WINDSHIELD PANEL	EA	
02	7	PAOZZ	5340-00-151-6977	11 5989 80	19207	STRAP RETAINING WINDSHIELD WIPER HOSES TO WINDSHIELD PANEL 243,910,911	EA	
02	8	PAOZZ	2910-00-934-1807	125859	21450	ELBOW VACUUM PUMP TUBE178,243,910,911	EA	
02	9	PAOZZ	4730-00-014-2432	142432	21450	INVERTED NUT TUBE FLARED TYPE 45 DEG SEAT VACUUM PUMP178 243,910,911	EA	
02	10	MDOZZ		8754591	19207	TUBE VACUUM PUMP, FABRICATE FROM TUBE COPPER 1.530 IN LONG, 4710002775525	EΑ	
02	11	MOOZZ		7345178	19207	HOSE WINDSHIELD TUBE TO VACUUM PUMP,28.00 IN. LG., FABRICATE FROM HOSE,NSN 4720-00-203-2668178,243,910,911	EA	
02	12	PAOZZ	4730-00-277-8769	7413827	19207	CONNECTOR WINDSHIELD WIPER VENT TUBE178,243,910,911	EA	
02	13	PAOZZ	4730-00-013-7397	5167154	19207	.NUT INVEPTED TUBE COUPLING	EA	
02	14	MFODZ		10950842	19207	TUBE ASSEMBLY WINDSHIELD WIPER VENT HOSE TO FUEL TANK VENT LINE, FABRICATE FROM 1 NUT 4730000137397 AND 4-46 IN COPPER TUBE 4710002775525178,243,910,911	EA	
02	15	PAOZZ	5340-00-088-6655	MS 21333-101	96906	CLAMP HOSE-VACUUM PUMP	EA	-
19	16	PAOZZ	5325-00-276-6205	117957	24617	GROMMET, RUBBER VACUUM PUMP TUBE	EA	-
02		MOOZZ		7345178	19207	HOSE, RUBBER R.H MOTOR TO TEE 21-75 IN LG, FABRICATE FROM 4720002032668	EA.	
02	18	MOOZZ		7345179	19207	TUBE WIPER VACUUM FABRICATE FROM 3.60 IN OF COPPER TUBE 4710002775525	EA	
02	19	PAOZZ	5340-00-926-544.9	MS21334-28	96906	CLAMP DOUBLE CABLE, WINDSHIELD WIPER HOSE 178,243,910,911	EA	
102	20	PAOZZ	5305-00-042-3545	423545	24617	SCREW AND WASHER WINDSHIELD WIPER HOSE CLAMP178,243,910	EA	
.02	21	PAOZZ	5340-00-126-3841	7331429	19207	STRAP RETAINING WINDSHIELD WIPER TUBE178,243,910,911	EA	
.02	22	PAOZZ	5305-00-022-8358	178466	21450	SCREW AND WASHER WINDSHIELD WIPER HOSE CLAMP AND CONTROL VALVE	EA	
02	23	MOOZZ		10921906	19207	TUBE WINDSHIELD, FABRICATE FROM 4.69 IN OF COPPER TUBING 4710002775525	EA	
102	24	PAOZZ	5340-00-689-9514	MS 21333-70	96906	CLAMP, LOOP HOSE-WINDSHIELD WIPER	EA	
102	25	PAOZZ	2540-00-578-1307	7017829	19207	VALVE ASSEMBLY WINDSHIELD WIPER CONTROL178,243,910,911	EA	
102	26	MOOZZ	10.748	7345178	19207	HOSE, RUBBER TEE TO TUBE 18.25 IN LG, FABRICATE FROM 4720002032668	EA	
102	27	Z COOM		7331419	19207	HOSE WINDSHIELD WIPER VENT, FABRICATE FROM 10.50 IN OF HOSE RUBBER 472 000 2032 668	ΞA	
	115	144			1 × 1			
			Total City Comme	Charles A		223	1	

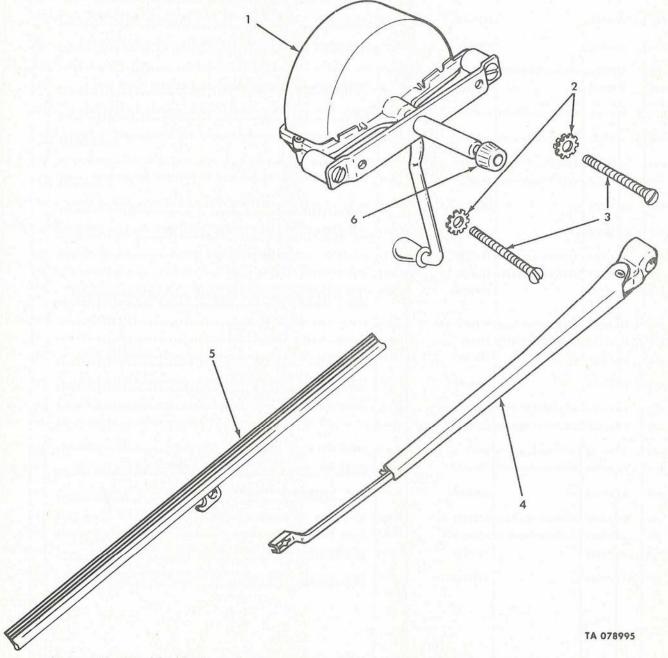


Figure 103. Windshield Wiper Motor and Related Parts (M151, M151A1, M151A1C, and M718).

SECTION, II TM9-2320-218-20P (6) (7) (8) (3) (1) (4) (5) ILLUSTRATION DESCRIPTION QTY (a) FIG NO. FEDERAL INC IN SMR ITEM STOCK PART NO. CODE NUMBER NUMBER FSCM U/M UNIT USABLE ON CODE GROUP 2202 CONTINUED 103 PADZZ 2540-00-578-1340 7017830 19207 MOTOR ASSEMBLY WINDSHIELD WIPER VACUUM ...... 178, 243, 910, 911 2 WASHER LOCK-FOR 10 SCREW SIZE-TO ATTACH WIPER MOTOR......178
243,910,911 103 PADZZ 5310-00-596-7691 MS35335-32 4 SCREW MACHINE 10 32UNF2AX1 3-4IN-TD ATTACH WIPER MOTOR...... 178,243,910,911 5305-00-995-3440 MS 35207-270 EA 4 96906 103 3 PAOZZ ARM WINDSHIELD WIPER-ADJUSTABLE 7 1-2IN CLOSED 12IN EXTENDED 178,243,910,911 2 103 PAOZZ 2540-00-050-0810 MS53049-1 96906 2540-00-050-0813 MS 53048-9 96906 2 5 PAOZZ 103 2 2540-00-737-2262 7372262 103 6 PAOZZ 19207 225

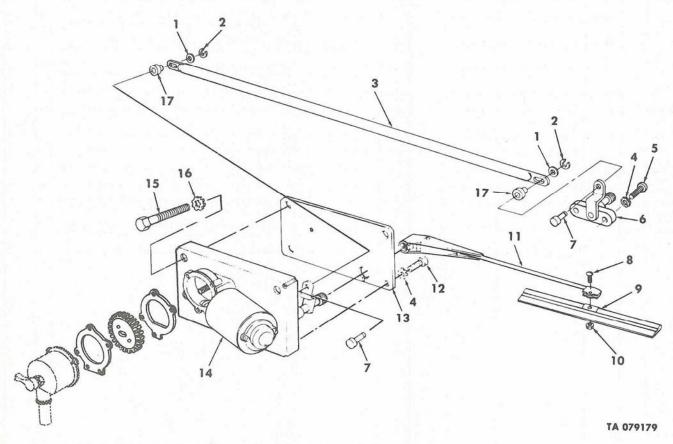


Figure 104. Windshield Wiper Motor and Related Parts (M151A2, M825, and M718A1).

/43	7	ECTION (2)	(3)	(4)	(5)	TM9-2320-218-20P	(7)	(8)
(1) USTRA	TION	(2)	(3)	(4)	(0)			
a)	(b)	SMR	FEDERAL STOCK	PART		DESCRIPTION		INC
0.	NO.	CODE	NUMBER	NUMBER	FSCM	USABLE ON CODE	U/M	UNI
		-				GROUP 2202 CONTINUED		
04	1	PAOZZ	5310-00-177-1312	11644875	19207	WASHER CONVEX SPRING WINDSHIELD WIPER CONNECTING LINK PETAIN ING	ΕA	
)4	2	PAOZZ	5365-00-627-3262	MS90707-4025	96906	RING RETAINING-WINDSHIELD WIPER CONNECTING LINK830+831	EA	
04	3	PAGZZ	3040-00-688-0732	11644880	19207	LINK, CONNECTING WINDSHIELD WIPER LEVER	EA	
)4	4	PAOZZ	5310-00-209-0786	MS35335-33	96906	WASHER LOCK-FOR 1-4 SCREW SIZE-TO ATTACH WINDSHIELD WIPER MOTOR 2 TO ATTACH IDLER ARM AND PIVOT SHAFT ASSEMBLY 2B30 B31,832	EA	
04	5	PAOZZ	5305-00-988-1724	MS 35206-280	96906	SCREW MACHINE 1-4 20UNCZAX5-8IN-TO ATTACH WINDSHIELD WIPER IDLER AFM AND PIVOT SHAFT ASSEMBLY	EA	
)4	6	PAOZZ	2540-00-176-9402	11644913	19207	ARM AND PIVOT SHAFT IVOT WINDSHIELD WIPER ARM 830,831,832	EA	
)4	7	PAOZZ	5315-00-177-1333	11644914	19207	PIN GROOVED HEADED WINDSHIELD WIPER CONNECTING LINK B30,831,832	EA	
)4	8	PAUZZ	5305-00-301-8153	9407529	19207	SCREW MACHINE WINDSHIELD WIPER ARM	EA	
14	9	PAUZZ	2540-00-176-9405	11641115	19207	BLADE ASSEMBLY WINDSHIELD WIPER830,831,832	EA	
04	10	PAOZZ	5310-00-050-3622	503622	19207	NUT SELF LOCKING TO ATTACH WINDSHIELD WIPER BLADEB30.B31	EA	
14	11	PAGZZ	2540-00-176-9376	11641116	19207	ARM ASSEMBLY WINDSHIELD WIPER830,831,832	EA	
4	12	PAOZZ	5305-00-068-0502	MS90725-6	96906	SCREW CAP HEXAGON HEAD 1/4-20UNC-2A X 3/4 IN LGB30,B31,B32	EA	
)4	13	PAOZZ	5330-00-401-1508	11644889	19207	GASKET WINDSHIELD WIPER MOTOR BRACKET	EA	
04	200	PAOFF	2540-00-176-9464		19207	MOTOR AND BRACKET WINDSHIELD WIPER	EA	
04		PAOZZ	5306-00-225-8506		96906	BOLT MACHINE 5-16 18UNC2AX2 1-21N-TO ATTACH WINDSHIELD WIPER MOTOR	EA	
)4	16	PAOZZ	5310-00-728-2044	MS45904-73	96906	WASHER LOCK-FOR 5-16 SCREW SIZE-TO ATTACH WINDSHIELD WIPER MOTOR	EA	
)4	17	PAOZZ	3120-00-133-6561	11644876	19207	BUSHING SLEEVE FLANGED PIVOT ARM WINDSHIELD WIPERB30,831	EA	
								9
		771						
			Y . 3					
		. 1						
	871							
1				13.3%				
	13.7			U.S 5.55		The state of the s		

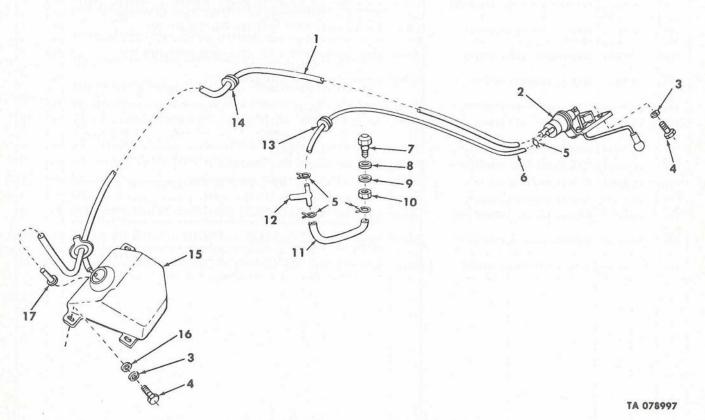
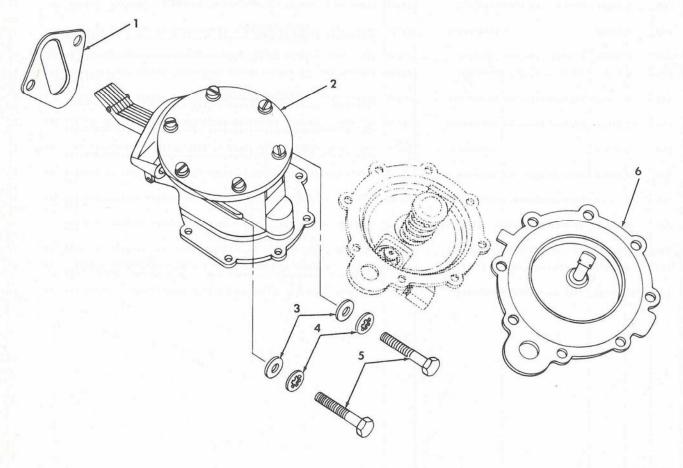


Figure 105. Windshield Washer (M151A2, M718A1, and M825).

(1)	1	ECTION (2)	(3)	(4)	(5)	TM9-2320-218-20P	(7)	(8
USTRA	ATION	,-,	(5)		,5,	DESCRIPTION	V207/	QT
a) IG	(b) ITEM NO.	SMR CODE	FEDERAL STOCK NUMBER	PART NUMBER	FSCM		U/M	IN
		0002				USABLE ON CODE		
05	1	мооэо		11639682-1	19207	GROUP 2202 CONTINUED  HOSE PUMP TO RESERVOIR, FABRICATE FROM 65.00 IN OF HOSE	EA	
			2540.00.451.2725		19207	RUBBER 4720001829121	EA	B
05		PAOZZ	2540-00-451-3735 5310-00-582-5965		96906	WASHER LOCK-FOR 1-4 SCREW SIZE-TO ATTACH WINDSHIELD WASHER	EA	
05	4	PAOZZ	5305-00-068-0501	MS90725-5	96906	PUMP 1 TO ATTACH RESERVOIR 3	EΑ	50
05	5	PAOZZ	4730-00-150-6118	11663000	19207	CLAMP HOSE TENSION FLAT WINDSHIELD WASHER HOSEB30, B31	EA	
05	6	MOOZZ		11644861-1	19207	HOSE WINDSHIELD WASHER PUMP TO VALVE, FABRICATE FROM 19 IN OF HOSERU BBER 4720003568351	EA	
05	7	PAOZZ	2540-01-023-2730	11639595	19207	JET DOUBLE WASHER WINDSHIELD	EA	
05	8	PAOZZ	5310-00-615-8886	11668295	19207	WASHER, FLAT TO ATTACH DOUBLE WINDSHIELD WASHER JET830 831,832	EA	
05	9	PAOZZ	5310-00-081-4219	MS 27183-12	96906	MASHER FLAT TO ATTACH WINDSHIELD DOUBLE WASHER JET TO HOOD ASSEMBLY	EΑ	
05	10	PAOZZ	5310-00-853-9335	MS35691-13	96906	NUT PLAIN HEXAGON TO ATTACH WINDSHIELD DOUBLE WASHER JET TO HOOD ASSEMBLY	EΑ	
05	-11	MOOZZ		11644861-2	19207	HOSE WINDSHIELD WASHER VALVE TO JET, FABRICATE FROM 9.00 IN HOSE RUBBER 4720003568351	EA	
)5	12	PAOZZ	4820-00-006-7468	11644864	19207	VALVE ASSEMBLY WINDSHIELD WASHER PRESSURE RELIEFB30,B31	EA	
)5	13	PAOZZ	5325-00-836-8320	MS35490-9	96906	GROMMET RUBBER-WINDSHIELD WASHER PUMP OUTLET HOSEB30,B31 B32	EA	
05	14	PAOZZ	5325-00-276-6100	MS35489-14	96906	GROMMET RUBBER-WINDSHIELD WASHER PUMP INLET HOSE830,831	EA	
05	15	PAOZZ	2540-00-003-8346	11644865	19207	RESFRUCIR ASSEMBLY WINDSHIELD WASHER	EA	
05	16	PAOZZ	5310-00-809-4058	MS27183-10	96906	WASHER FLAT-FOR 1-4 SCREW SIZE-TO ATTACH WINDSHIELD WASHER RESERVOIR	EA	
05	17	PBOZZ	2540-00-264-8812	11640666	19207	STRAINER ASSEMBLY WINDSHIELD WASHER SOLVENT830,831,832	EA	
		79-						
	-0				Harris .			
			A CONTRACTOR OF THE PARTY OF TH	Man San				
				Ly re-				
						229		



TA 078998

Figure 106. Vacuum Pump and Related Parts (M151, M151A1, M151A1C, and M718).

(1)		SECTION (2)	(3)	(4)	(5)	TM9-2320-218-20P	(7)	(8)
USTRA		(-)	(4)	147	(0)		107	
a)	(b)		FEDERAL			DESCRIPTION		QT
IG O.	NO.	SMR CODE	STOCK NUMBER	PART NUMBER	FSCM		U/M	II UN
-	110.	CODE	Nomben	NOMBER	room	USABLE ON CODE	Orisi	OI.
						GROUP 2202 CONTINUED		
06	1	PAOZZ	5330-00-700-6868	7006868	19207	GASKET VACUUM PUMP PART OF KIT 5704841178,243,910,911	EA	
06		PAOZZ	2540-00-832-6050		19207	PUMP ASSEMBLY WIPER BOOSTER178,243,910,911	EA	
06		PAOZZ	5310-00-081-4219		96906	WASHER FLAT-FOR 5-16 SCREW SIZE-TO ATTACH VACUUM PUMP178 243,910,911	EA	
06		PAOZZ	5310-00-167-0721		96906	243,910,911	EA	
06		PAOZZ	5306-00-225-8502		96906	178,243,910,911	EA	
)6	6	KFOZZ		11669083		PULL ROD AND DIAPHRAM VACUUM PUMP	EA	
06	1	PAGZZ	2540-01-040-7613	5704841	19207	PARTS KIT, VACUUM USED TO REPAIR PUMP, VACUUM, 11599015178 243,910,911 GASK ET	EA	
06	6					GASKE	EA	
			- 3					
1			9 17 2					
	- /							
		, 1						
					e [7]			
	7							
			142					
	H							
			Marie Marie		4 1			
1								
					-	231		

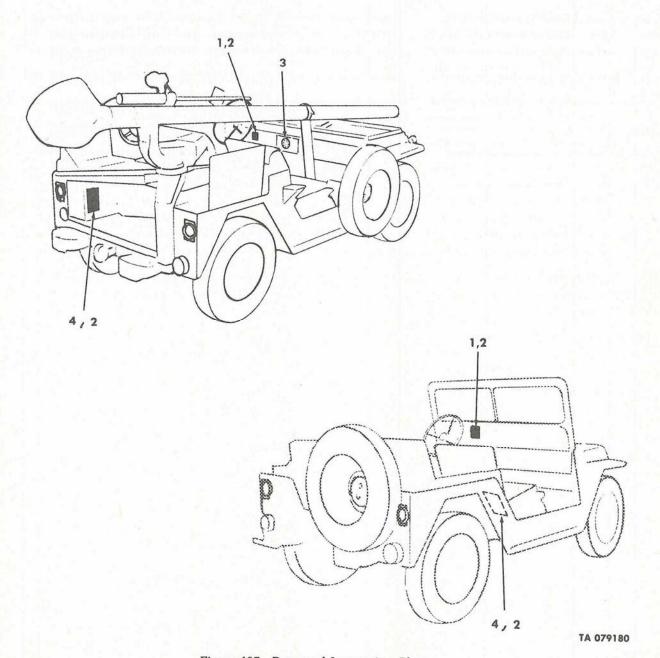


Figure 107. Data and Instruction Plates.

(1)		SECTION (2)	(3)	(4)	(5)	TM9-2320-218-20P	(7)	(8
USTR	ATION					DESCRIPTION		Q
G O.	(b) ITEM NO.	SMR CODE	FEDERAL STOCK NUMBER	PART NUMBER	FSCM	USABLE ON CODE	U/M	U
1						GROUP 2210 DATA AND INSTRUCTION PLATES		
07	1	PAOZZ	9905-00-678-9025	7331414	19207	PLATE IDENTIFICATION AND OPERATING INSTRUCTIONS910	EA	
07		PAOZZ	9905-00-832-5656		19207	PLATE IDENTIFICATION AND OPERATING INSTRUCTIONS	EA	
07		PAOZZ	9905-00-176-0484		19207	PLATE IDENTIFICATION AND OPERATING INSTRUCTIONSB32	EA	
07		PAOZZ	9905-30-832-5663		19207	PLATE IDENTIFICATION AND OPERATING INSTRUCTIONS911	EA	
07		PAOZZ	9905-00-176-0481		19207	PLATE IDENTIFICATION AND OPERATING INSTRUCTIONS	EA	
07		PADZZ	9905-00-832-5666		19207	PLATE IDENTIFICATION AND OPERATING INSTRUCTIONS243	EA	
07		PAOZZ	9905-00-176-0480		19207	PLATE INSTRUCTION IDENTIFICATION AND OPERATING INSTRUCTIONS. 830	EA	
07	2	PAOZZ	5305-00-851-9414	MS 24617-30	96906	SCREW, TAPPING TO ATTACH IDENIFICATION PLATES(4)AND DATA PLATES(4)	EA	
07	3	PAOZZ	7690-00-800-1200	10950985	19207	DECAL CAUTION INSTRUMENT	EA	
07	4	PAOZZ	9905-00-678-9024	7331413	19207	PLATE WEIGHT DIMENSIONAL SERVICING AND KIT DATA910	EA	
07	4	PAOZZ	9905-00-832-5657	10950822	19207	PLATE WEIGHT DIMENSIONAL AND SERVICING DATA	EA	
07	4	PACZZ	9905-00-176-0559	11 660443	19207	PLATE WEIGHT DIMENSIONAL AND SERVICING	EA	
07	4	PAGZZ	9905-00-832-5662	10936882	19207	PLATE WEIGHT DIMENSIONAL AND SERVICING DATA911	EA	
07	4	PAOZZ	9905-00-176-0482	11660419	19207	PLATE INSTRUCTION WEIGHT DIMENSIONAL AND SERVICING DATA	EA	
07	4	PAOZZ	9905-00-832-5667	11598922	19207	PLATE WEIGHT DIMENSIONAL AND SERVICING DATA243	EA	
07	4	PAOZZ	9905-00-176-0483	11660423	19207	PLATE INSTRUCTION WEIGHT DIMENSIONAL AND SERVICING DATA	EA	

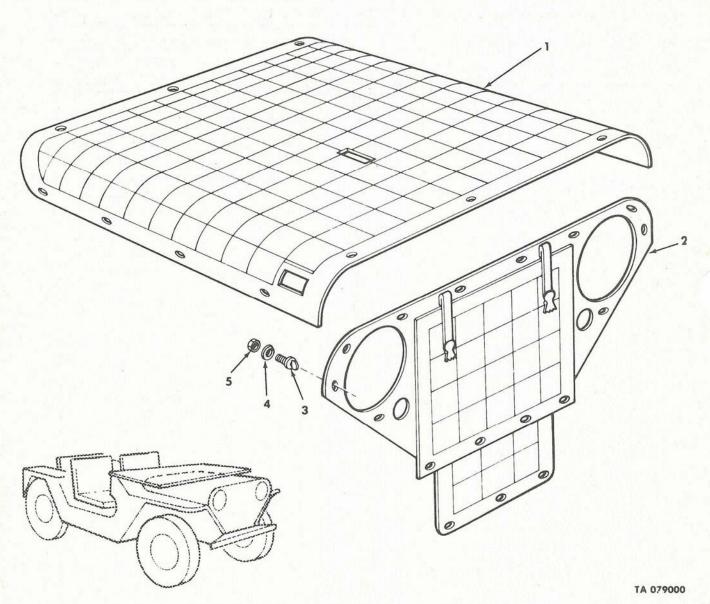


Figure 108. Hood and Brush Guard Cover (-65° F Winterization Kit) (M151, M151A1 and M151A2).

141		ECTION			(6)	TM9-2320-218-20P	171	/01
(1)		(2)	(3)	(4)	(5)	(6)	(7)	(8)
ustr a) IG	(b)	SMR	FEDERAL STOCK	PART		DESCRIPTION		QT INC
0.	NO.	CODE	NUMBER	NUMBER	FSCM	USABLE ON CODE	U/M	UN
08	1	PAOZZ	2540-00-051-3840	10921821	19207	GROUP 3303 WINTERIZATION KITS  COVER ASSEMBLY HOOD COTTON DUCK OPTIONAL WITH 11644830, PART	EA	
08		PAOZZ	2540-00-493-8931		19207	OF KIT 8712420178,910,832	EA	
8		PAOZZ	2540-00-857-1411		19207	8712420178,910,832	EA	
8					19207	11630414, PART OF KIT 8712420	EA	
8		PAOZZ	2540-00-472-1657 5325-00-907-0704		19207	STUD TURNBUTTON TO ATTACH HOOD AND BRUSHGUARD COVERS, PART OF KIT 8712420	EA	
8	4	PAOZZ	5310-00-209-0788	MS 35335-30	96906	WASHER LOCK-FOR 6 SCREW SIZE-TO ATTACH HOOD AND BRUSH GUARD COVERS	EA	
8	5	PAOZZ	5310-00-934-9747	MS35649-262	96906		EA	
		in T				LOYERS		
							September 1	
No.								
No.								
100000000000000000000000000000000000000								
The same of the sa								
1000								
						235		

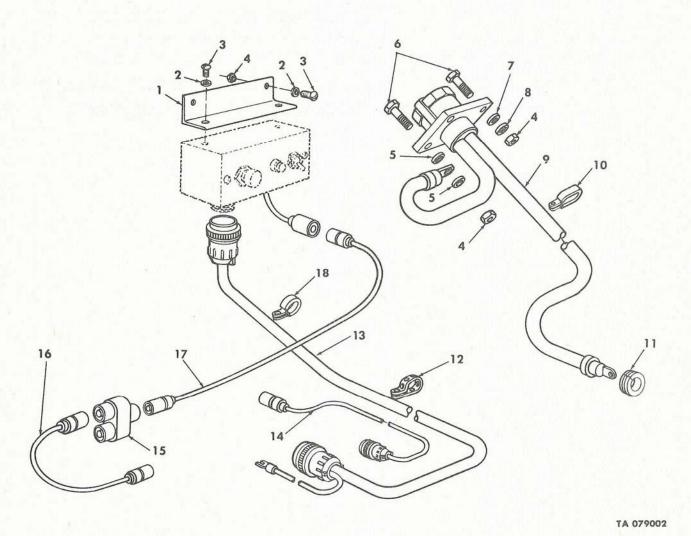


Figure 109. Electrical Leads, Cables, and Related Parts (-65° F Winterization Kit) (M151, M151A1, and M151A2).

(1)		SECTION (2)	(3)	(4)	(5)	TM9-2320-218-20P	(7)	(
ustr a) iG	(b)	SMR	FEDERAL STOCK	PART		DESCRIPTION		0
0.	NO.	CODE	NUMBER	NUMBER	FSCM	USABLE ON CODE	U/M	
					R	GROUP 3303 CONTINUED		
09	1	KFOZZ		7986254	19207		EA	
09		PAOZZ	5310-00-550-1130		96906	WASHER LOCK-FOR 1-4 SCREW SIZE-TO ATTACH HEATER CONTROL BOX	EA	
556						TO BRACKET 2 AND BRACKET TO DASH PANEL 2178,910,832		
09	3	PAOZZ	5305-00-988-1723	MS 35206-279	96906	SCREW MACHINE 1-4 20UNCZAXI 1-2IN-TO ATTACH HEATER CONTROL BOX TO BRACKET 2 AND BRACKET TO DASH PANEL 2178,910,832	EA	
09	4	PAOZZ	5310-00-761-6882	MS 51967-2	96906	NUT PLAIN HEXAGON 1-4 20UNC2B-TO ATTACH BRACKET TO DASH PANEL 2 TO ATTACH SLAVE CABLE ASSEMBLY 4	EA	
09	5	PAOZZ	5310-00-889-2528	MS45904-68	96906	WASHER LOCK-FOR 1-4 SCREW SIZE-TO ATTACH SLAVE CABLE ASSEMBLY	EA	
09	6	PAOZZ	5305-00-071-2241	MS 9 0 7 2 5 - 1 0	96906	SCREW CAP HEXAGON HEAD 1-4 20UNCZAX1 1-4IN-TO ATTACH SLAVE CABLE ASSEMBLY	EA	
09	7	PAOZZ	5310-00-809-4058	MS27183-10	96906	WASHER FLAT-FOR 1-4 SCREW SIZE-TO ATTACH SLAVE CABLE ASSEMBLY	EA	
09	8	PAOZZ	5310-00-821-6269	MS35334-19	96906	WASHER LOCK-FOR 1-4 SCREW SIZE-TO ATTACH SLAVE CABLE ASSEMBLY. 178,910,832	EA	
09	9	PAOZZ	2590-00-786-6182	8707574	19207	LEAD ASSEMBLY SLAVE RECEPTACLE	EA	
09	10	PAOZZ	5340-00-106-0617	7728831	19207	CLAMP LOOP SLAVE RECEPTACLE CABLE	EA	
09	11	PAOZZ	5325-00-281-1557	MS35490-17	96906	GROMMET RUBBER RUBBER-SLAVE RECEPTACLE CABLE TO BATTERY 178,910,832	EA	
09	12	PAOZZ	5975-00-483-5756	8724501	19207	STRAP RETAINING HEATER CONTROL BOX TO HEATER CABLE178	EA	
09	13	PAOZZ	2590-00-759-8038	10939535	19207		EΑ	
09	14	PAOZZ	2590-00-788-3008	7012848	19207	LEAD ELECTRICAL HEATER TO FUEL PUMP178,910,832	EA	
09	15	PAOZZ	5935-00-900-6281	MS27147-1	96906	ADAPTER CONNECTOR CABLE178,910,832	EA	
09	16	PAOZZ	2590-00-785-9090	8710635	19207	LEAD, ELECTRICAL, CONNECTOR TO IGNITION SWITCH	EA	
09	17	PAOZZ	2590-00-786-0135	8710637	19207	LEAD ELECTRICAL CONTROL BOX CONNECTOR	EA	
09	18	PAOZZ	5340-00-057-3037	MS21333-111	96906	CLAMP LOOP-HEATER CONTROL BOX TO HEATER CABLE178,910,832	EA	
								-
		o mu						
			V2 30 11 11					
			The American			237		

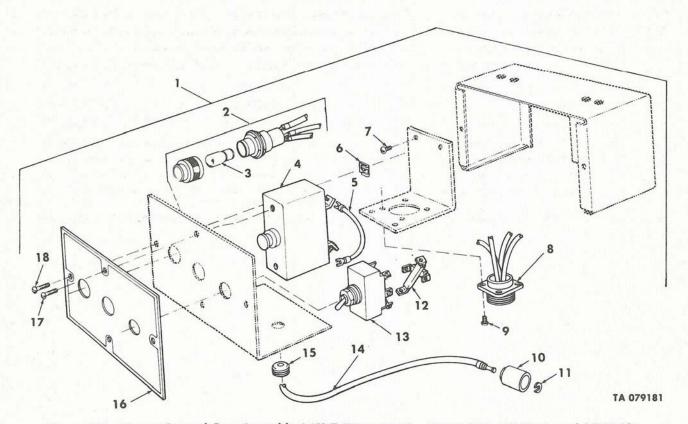


Figure 110. Heater Control Box Assembly (-65° F Winterization Kit) (M151, M151A1, and M151A2).

(1)		(2)	(3)	(4)	(5)	TM9-2320-218-20P	(7)	(
	ATION					DESCRIPTION		0
a)	(b)		FEDERAL			DESCRIPTION		1
G O.	NO.	CODE	STOCK NUMBER	PART NUMBER	FSCM	USABLE ON CODE	U/M	L
		-				OSIBLE ON COOK	-	
9						GROUP 3303 CONTINUED		
10	1	PAOZZ	2590-00-993-4717	8720449	19207	BOX ASSEMBLY HEATER CONTROL178,910,832	EA	
10	2	PAOZZ	6210-00-828-3680	7986170	19207	.LIGHT INDICATOR HEATER CONTROL BOX178,910,832	EA	
10	3	PAOZZ	6240-00-155-8714	MS 25 231-313	96906	LAMP INCANDESCENT-HEATER CONTROL BOX178,910,832	EA	
10	4	PAOZZ	5925-00-271-8659	MS 2501 7-20	96906	CIRCUIT BREAKER HEATER CONTROL BOX178,910,832	EA	
0	5	PAOZZ	6150-00-039-8256	7951734	19207	LEAD ELECTRICAL HEATER CONTROL BOX	EA	
0	6	PAOZZ	5310-00-800-0076	7951753	19207	NUT SHEET SPRING HEATER CONTROL BOX178,910,832	EA	
10	7	PAOZZ	5305-00-879-5904	7971262	18876	SCREW ASSEMBLED HEATER CONTROL BOX	EA	
0	. 8	PAOZZ	2590-00-815-6126	7986168	19207	LEAD ASSEMBLY ELECTRICAL-HEATER CONTROL BOX178,910,832	EA	
10	9	PAOZZ	5305-00-828-3682	7971263	19207	SCREW TAPPING HEATER CONTROL BOX	EA	
0	100	PAOZZ	5935-00-695-9077		19207	SHELL ELECTRICAL CONNECTOR HEATER CONTROL BOX178,910, B32	EA	
0		PAOZZ	5310-00-595-7044		19207	WASHER SLOTTED ELECTRICAL CONNECTOR, HEATER CONTROL BOX		
							EA	
							EA	
0	12	PBOZZ	2540-00-039-8258	7951737	19207	JUMPER ASSEMBLY HEATER CONTROL BOX178,910,832	EA	
0	13	PAOZZ	5930-00-615-9376	MS35059-21	96906	.SWITCH TOGGLE-HEATER CONTROL BOX178,910,832	EA	
0	14	PAOZZ	2540-00-916-2095	7986167	19207	LEAD ELECTRICAL HEATER CONTROL BOX178,910,832	EA	
0	15	PAOZZ	5325-00-276-4993	905	75543	GROMMET RUBBER HEATER CONTROL BOX	EA	
0	16	PBOZZ	9905-00-179-3410	8707498	19207	PANEL CONTROL BOX HEATER 178,910,832	EA	
10	17	PAOZZ	5305-00-984-4988	MS 35206-228	96906	SCREW MACHINE 6 32UNC2AX3-8IN-TO ATTACH HEATER CONTROL BOX CIRCUITBREAKER	EA	
10	18	PAOZZ	5305-00-057-9611	MS 24621-28	96906	SCREW TAPPING 8 18 THREADS PER INX5-16IN-HEATER CONTROL BOX. 178,910,832	EA	
			1					
	- 1							
	R							
							1	
							1	1
				No. 1				
				Mark Sales				
			10 11 N 0 X				1	
				-864	1 200			
			Y-1, 171 14.					
			88 170 = 0.03					
			modici huch	all The state				
						239		

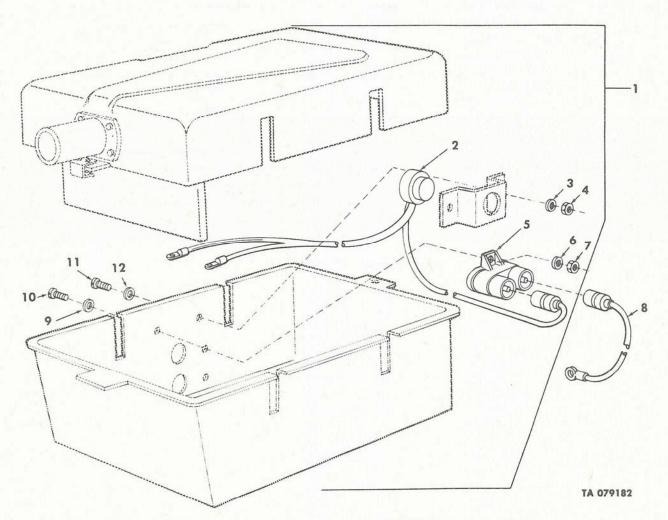


Figure 111. Battery Box and Cover Assembly (-65° F Winterization Kit) (M151, M151A1, and M151A2).

(1)		(2)	(3)	(4)	(5)	(6)	(7)	(8
(a) FIG NO.	(b) ITEM NO.	SMR CODE	FEDERAL STOCK NUMBER	PART NUMBER	FSCM	DESCRIPTION  USABLE ON CODE	U/M	IN III
		*				GROUP 3303 CONTINUED		
11		PBOZZ	2540-00-005-7693	7535958	19207	COVER AND BOX BATTERY HEATING	EA	
11		PAOZZ	2590-00-857-1408		19207	SWITCH ASSEMBLY THERMAL-CIRCUIT BREAKER TO ACTUATOR178	EA	A
11	3	PACZZ	5310-00-579-0079	MS35333-37	96906	WASHER LOCK-FOR 6 SCREW SIZE-TO ATTACH THERMAL SWITCH BRACKET. 178,910,832	EA	
11	4	PAGZZ	5310-30-934-9747	MS35649-262	96906	NUT PLAIN HEXAGON 6 32UNC2B-TO ATTACH THERMAL SWITCH BRACKET 178,910,832	EA	
11	5	PAOZZ	5925-00-803-4424	MS39062-2	81349	CIRCUIT BREAKER THERMAL SWITCH178,910,832	EA	
11		PAUZZ	5310-00-559-0070	MS35333-38	96906	WASHER LOCK-FOR 8 SCREW SIZE-TO ATTACH CIRCUIT BREAKER 178,910,832	EA	
11	7	PAOZZ	5310-00-934-9757	MS35649-282	96906	NUT PLAIN HEXAGON 8 32UNC28-TO ATTACH CIRCUIT BREAKER176 910,832	EA	
11	8	PADZZ	2590-00-857-1412	10921812	19207	LEAD FLECTRICAL BATTERY TO CIRCUIT BREAKER178,910,832	EA	
11	9	PAOZZ	5310-00-809-8544	MS27183-7	96906	WASHER FLAT-FOR 8 SCREW SIZE-TO ATTACH CIRCUIT BREAKER 178,910,832	EA	
11.	10	PAOZZ	5305-00-984-6195	MS35206-247	96906	SCREW MACHINE 8 32UNC 2AX3-4IN-TO ATTACH CIRCUIT BREAKER 178,910,832	EA	
11	11	PAOZZ	5305-30-889-3000	MS 35206-230	96906	SCREW MACHINE 6 32UNC2AX1-ZIN-TO ATTACH THERMAL SWITCH BRACKET	EA	
11	12	PAGZZ	5310-00-983-8483	MS 27183~5	96906	WASHER FLAT-FOR 6 SCREW SIZE-TO ATTACH THERMAL SWITCH BRACKET	EA	
			75.			241		

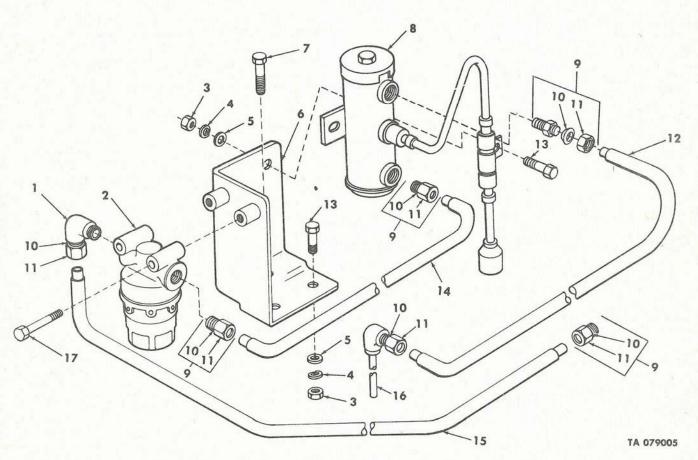


Figure 112. Fuel Pump, Filter and Lines (-65° F Winterization Kit) (M151, M151A1, and M151A2).

(1		(2)	(3)	(4)	(5)	TM9-2320-218-20P	(7)	(8)
USTR	RATION					DESCRIPTION		QT
ia) iG iO.	(b) ITEM NO.	SMR CODE	FEDERAL STOCK NUMBER	PART NUMBER	FSCM	USABLE ON CODE	U/M	IN IN UN
						GROUP 3303 CONTINUED		
12	1	PAOZZ	4730-00-528-3520	MS39171-2	96906	FLBCW, PIPE TO TUBE FILTER TO HEATER178,910,832	EA	
12	2	PAOZZ	1660-00-025-3493	MS 51085-1	96906	FILTER FLUID PRESSURE-FUEL-PERSONNEL HEATER178,910,832	EA	
12	3	PAOZZ	5310-30-761-6882	MS51967-2	96906	NUT PLAIN HEXAGON TO ATTACH FUEL PUMP 2 TO ATTACH BRACKET 3. 178,910,832	EA	
12	4	PAOZZ	5310-30-582-5965	MS 35338-44	96906	WASHER LOCK-FOR 1-4 SCREW SIZE-TO ATTACH FUEL PUMP 2 TO ATTACH BRACKET 3	EA	
12	5	PAOZZ	5310-00-809-4058	MS 27183-10	96906	WASHER FLAT-FOR 1-4 SCREW SIZE-TO ATTACH FUEL PUMP 2 TO ATTACH BRACKET 3	EA	
12	6	XBOZZ	N N N	10885551	19237	BRACKET FUEL PUMP AND FILTER MOUNTING	EA	
12	7	PAOZZ	5305-00-071-2242	MS 90725-9	96906	SCPEW CAP HEXAGON HEAD 1-4 ZOUNCZAXI 1-8IN-TO ATTACH HEATER FUEL PUMP BRACKET	EA	
12	8	PAGZZ	2910-00-710-6054	MS51321-1	96906	PUMP FUEL ELECTRICAL PERSONNEL HEATER178,910,832	EA	
2	9	XDOZZ		MS 39169-12	96906	ADAPTER, STRAIGHT FUEL PUMP TO TANK (1) FUEL PUMP TO FILTER (2) FUEL PUMP TO HEATER (1)	EA	
12	10	PAOZZ	4730-00-701-7737	MS39177-2	96906	SLEEVE, TUBE ELBOW 1, A DAPTERS 4, WINTERIZATION KIT178,910 B32	EA	
12	11	PAOZZ	4730-00-043-3750	MS39176-2	96906	NUT, TUBE COUPLING ELBOW 1, ADAPTERS 4, WINTERIZATION KIT 178,910,832	EA	
12	12	PAOZZ	4710-00-277-5524	86 89205	19207	TUBE COPPER FUEL PUMP TO TANK,3/1600 X 13INCHES LONG178 910,832	EA	
. 2	12	PAOZZ	5975-01-010-8919	17C18035-40	80244	TUBING FLEXIBLE NON FUEL PUMP TO TANK TUBE .1875 ID APPROX 11 1-2 IN LG	EA	
12	13	PAOZZ	5305-00-068-0501	MS 90725-5	96906	SCREW CAP HEXAGON HEAD 1-4 20UNC2AX5-8IN-TO ATTACH FUEL PUMP 2 TO ATTACH BRACKET 2	EA	
12	14	PAOZZ	4710-00-277-5524	7036787	19207	TUBF CCPPER 3-16 OD 0-035 WALL THKX8 IN FUEL PUMP TO FILTER. 178,910,832	EA	
12	14	PADZZ	5975-01-010-8919	17C18035-40	80244	TUBING FLEXIBLE NON FUEL PUMP TO FILTER TUBE .1875 ID APPROX 6 1-2 IN LG	EA	
12	15	PAOZZ	4710-00-277-5524	70 3678 7	19207	TUBE COPPER 3-160D 0-035 WALL THK X 43 IN FUEL FILTER TO HEATER	EA	
12	15	PAOZZ	5975-01-010-8919	17C18035-40	80244	TUBING FLEXIBLE NON FUEL FILTER TO HEATER TUBE -1875 ID APPROX 41 1-2 IN LG	EA	
12	16	PBUZZ	4710-30-171-0509	7535950	19207	FLBOW AND TUBE	EA	
12	17	PAOZZ	5305-00-042-5575	425575	21450	SCREW, ASSEMBLED FUEL FILTER BRACKET178,910,832	EA	
				April 18				
			117 3/5/9	w wife				
							1 6	
			198 1 1 1			243		

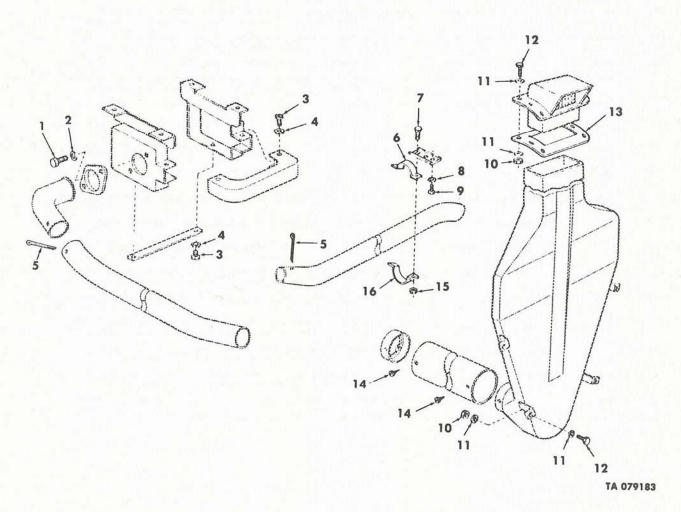


Figure 113. Heater Intake and Exhaust Pipes (-65° F Winterization Kit) (M151, M151A1, and M151A2).

(1)		ECTION (2)	(3)	(4)	(5)	TM9-2320-218-20P	(7)	(8
USTRA	55,02380	(2)	(3)	(4)	(0)	DESCRIPTION	100	QT
a) IG	(b) ITEM NO.	SMR CODE	FEDERAL STOCK NUMBER	PART NUMBER	FSCM	USABLE ON CODE	и/м	IN:
		1						
.3	1	PAOZZ	5305-00-068-0501	MS 90725-5	96906	SCREW CAP HEXAGON HEAD 1-4 20UNC2AX5-8IN-TO ATTACH FLANGE TO OIL PAN SHROUD	EA	
13	2	PAOZZ	5310-00-582-5965	MS35338-44	96906	WASHER LOCK-FOR 1-4 SCREW SIZE-TO ATTACH FLANGE TO OIL PAN SHROUD	EA	
13	3	PAOZZ	5305-00-988-1721	MS 35206-277	96906	SCREW MACHINE 1-4 20UNC2AX3-8IN-TO ATTACH DUCT AND STRAP TO OIL PAN SHROUDS	EA	
3	4	PAOZZ	5310-00-209-0786	MS35335-33	96906	WASHER LOCK-FOR 1-4 SCREW SIZE-TO ATTACH DUCT AND STRAP TO DIL PAN SHROUDS	EA	
3	5	PAOZZ	5315-00-298-1498	MS24665-362	96906	PIN COTTER-HEATER PIPE RETAINING	EA	
13	6	PAOZZ	5340-00-178-1379	10884989	19207	CLAMP EXHAUST PIPE HEATER178,910,832	EA	
13	7	PAOZZ	5306-00-721-5944	MS 35751-41	96906	BOLT CARPIAGE SQUARE NECK 5-16 18UNCZAXIIN-TO ATTACH HEATER EXHAUST PIPE CLAMPS	EA	
13	8	PAOZZ	5310-30-596-7691	MS35335-32	96906	WASHER LOCK-FOR 10 SCREW SIZE-TO ATTACH HEATER EXHAUST PIPE BRACKET	EA	
.3	9	PAOZZ	5305-00-855-0956	MS 24629-47	96906	SCREW TAPPING TO ATTACH HEATER EXHAUST PIPE BRACKET178 910,832	EA	
13	10	PAOZZ	5310-00-959-7600	MS51922-5	96906	NUT SELF LOCKING HEXAGON 1-4 28UNF-TO ATTACH AIR INTAKE DUCT ANDHOOD	EA	
13		PAOZZ	5310-00-809-4058		96906	WASHER FLAT-FOR 1-4 SCREW SIZE-TO ATTACH AIR INTAKE DUCT AND HODD(USFO WITH HARDTOP KIT JNLY)	EA	
L3	12	PAOZZ	5305-00-068-0506	MS90726-6	96906	SCREW CAP HEXAGON HEAD 1/4 - 28 UNF-2A x 3/4 IN LG TO ATTACH AIR INTAKE DUCT AND HOOD (HARDTOP KIT ONLY)178,910,B32	EA	
1.3	13	PAOZZ	5330-00-007-6151	10939576	19207	GASKET PUBBER AIR INTAKE DUCT HOODQUSED WITH HARDTOP KIT ONLY)	EA	
13	14	PAOZZ	5305-00-754-4452	MS 24622-30	96906	SCREW TAPPING 8 18 THREADS PER INX1-2IN-TO ATTACH INTAKE PIPE(USED WITH HARDTOP KIT ONLY)	EA	
13		PAOZZ	5310-00-984-3806		96906	NUT SELF LOCKING HEXAGON 5-16 18UNG-TO ATTACH HEATER EXHAUST PIPE CLAMPS	EA	
13	16	PAOZZ	5340-00-178-1378	10884990	19207	CLAMP PIPE HEATER EXHAUST	EA	
	0							
			0 to 13 to	ii ti				
				1112			100	
	1					245		

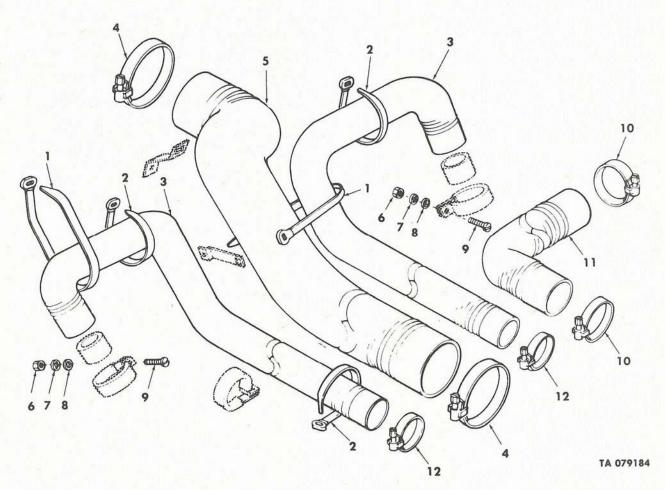


Figure 114. Heater Hoses and Related Parts (-65° F Winterization Kit) (M151, M151A1, and M151A2).

(1)		(2)	(3)	(4)	(5)	TM9-2320-218-20P	(7)	(8)
(a) FIG	(b) ITEM	SMR	FEDERAL STOCK	PART	FSCM	DESCRIPTION	<b>U/M</b>	IN: IN: UN
10.	NO.	CODE	NUMBER	NUMBER	FSCM	USABLE ON CODE	0,111	-
						GROUP 3303 CONTINUED		
14	. 1	PAOZZ	5975-00-899-4606	MS3367-2-0	96906	STRAP TIEDOWN-HEATER HOSE RETAINING178,910,832	EA	
14	2	PAOZZ	5975-00-984-6582	MS3367-1-0	96906	STRAP TIEDOWN HEATER HOSE RETAINING178,910,832	EΑ	
14	3	MOOZZ		10939569	19207	HOSE A IR DUCT CAB HEATER I 1-2 IN IDX51 IN FABRICATE FROM 7986297178,910,832	EA	
14	4	PFOZZ	4730-00-908-5292	MS35842-14	96906	CLAMP HOSE, HEATER DIVERTER TO DEFROSTER DIVERTER, REPAIR PART FORWINTERIZATION KIT, FOR FIELD SERVICE ONLY178,910 832	EA	
14	5	PAOZZ	4720-00-014-7063	10885015-1	19207	HOSE AIF DUCT HEATER DIVERTER TO DEFROSTER DIVERTER 3 IN IDX36 1-2 IN FABRICATE FROM 7986299178,910,832	EA	
14	6	PAOZZ	5310-00-768-0319	MS 51968-2	96906	NUT PLAIN HEXAGON 1-4 28UNF2B-TO ATTACH CAB HEATER HOSE CLAMP	EA	
14	7	PAOZZ	5310-00-550-1130	MS35333-40	96906	WASHER LOCK-FOR 1-4 SCREW SIZE-TO ATTACH CAB HEATER HOSE CLAMP	EA	
14	8	PAOZZ	5310-00-809-4058	MS 27 18 3-10	96906	WASHEP FLAT-FOR 1-4 SCREW SIZE-TO ATTACH CAB HEATER HOSE CLAMP	EA	
14	9	PAOZZ	5305-00-993-2461	MS35207-281	96906	SCREW MACHINE 1-4 28UNF24X3-4IN-TO ATTACH CAB HEATER HOSE CLAMP	EA	
14	10	PFOZZ	4730-00-909-8627	MS35842-13	9,6906	CLAMP HEATER DIVERTER TO BATTERY BOX HOSE, REPAIR PART FOR WINTERIZATION KIT, FOR FIELD SERVICE ONLY178,910,832	EA	
14	11	MOOZZ		10884969-1	19207	HOSE AIR DUCT BATTERY BOX HEATER 2 IN IDX14 IN FABRICATE FROM 4720007869232178,910,832	EA	
14	12	PAOZZ	4730-00-908-3193	MS35842-12	96906	CLAMP HOSE, CAB HEATER HOSE, REPAIR PART FOR WINTERIZATION KIT, FOR FIELD SERVICE DNLY	EA	
								k
				1				
			11 718		100			
					The second			
			7.4					
					1 7			
			le the section	Britaria V.				
				Pilitae	To gi			
			1 10 V 10 W					
					I me			
			1 - P = 101	- 1				
						247	1	

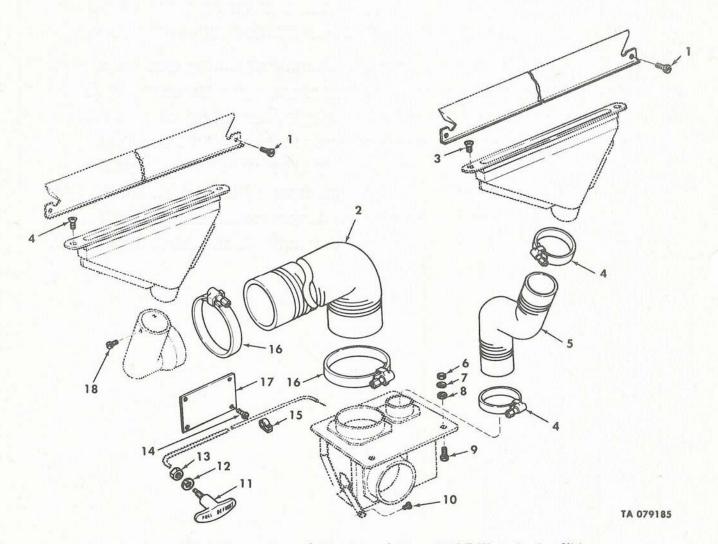


Figure 115. Defroster Control Diverter and Hoses (-65° F Winterization Kit) (M151, M151A1, and M151A2).

	S	ECTION		(4)	(5)	TM9-2320-218-20P	(7)	(8)
(1) USTRA	TION	(2)	(3)	(4)	(5)	DESCRIPTION		QTY
a)	(b)		FEDERAL			DESCRIPTION		INC
iG 0.	ITEM NO.	SMR	STOCK NUMBER	PART NUMBER	FSCM	USABLE ON CODE	и/м	UNI
						GROUP 3303 CONTINUED		
15	1	PAOZZ	5305-00-067-9907	MS 24622-42	96906	SCREW TAPPING 10 16 THREADS PER INX3-BIN-TO ATTACH DEFROSTER DEFLECTOR178,910,832	EA	
15	2	PAOZZ	4720-00-014-7064	10939570	19207	HOSE AIR DUCT DIVERTER TO ELBOW DRIVER SIDE178,910,832	EA	
15	3	PAOZ Z	5305-00-954-3487	MS35190-271	96906	SCREW MACHINE 10 24UNC24X1-2IN-TO ATTACH NOZZLE AND FLANGE ASSEMBLY	EA	
15	4	PFOZZ	4730-00-909-8627	MS35842-13	96906	CLAMP HOSE, DIVERTER TO NOZZLE, PASSENGER SIDE, REPAIR PART FOR WINTERIZATION KIT, FOR FIELD SERVICE ONLY MS35842-13 178,910,832	EA	
15	5	MOOZZ		10884970	19207	HOSE AIR DUCT DIVERTER TO NOZZLE HOSE, PASSENGER SIDE FAB FROM (7.5 IN) HOSE 4720007869232 (2) NUTS 5310007616882178,910, B32	EA	
.5	6	PAOZZ	5310-00-761-6882	MS51967-2	96906	NUT PLAIN HEXAGON 1-4 20UNC28-TO ATTACH DEFROSTER DIVERTER 178,910,832	EA	
.5	7	PAOZZ	5310-00-582-5965	MS 35338-44	96906	WASHER LOCK-FOR 1-4 SCREW SIZE-TJ ATTACH DEFROSTER DIVERTER. 178,910,832	EA	
15	8	PAOZZ	5310-00-809-4058	MS27183-10	96906	WASHER FLAT-FOR 1-4 SCREW SIZE-TO ATTACH DEFROSTER DIVERTER. 178,910,832	EA	
1.5	9	PAOZZ	5305-00-068-0500	MS90725-3	96906	SCREW, CAP HEXAGON HEAD 1/4 - 20 UNC-2A x 1/2 IN LG TO ATTACH DEFROSTER DIVERTER	EA	
15	10	PAUZZ	5305-00-045-3183	MS 24622-29	96906	SCREW TAPPING 8 18 THREADS PER INX3-8IN-TO ATTACH DEFROSTER DIVERTER	EA	
1.5	11	PAOZZ	2540-00-051-3841	10939551-2	19207	CONTROL ASSEMBLY PUSH PULLDEFROSTER178,910,832	EA	
15	12	PAOZZ	5310-00-616-7998	MS35334-21	96906	WASHER LOCK-FOR 3-8 SCREW SIZE-TO ATTACH DEFROSTER CONTROL CABLE	EA	
15	13	PAOZZ	5310-00-975-2075	MS35691-21	96906	NUT PLAIN HEXAGON 3-8 24UNF2B-TO ATTACH DEFROSTER CONTROL CABLE	EA	
15	14	PAOZZ	5305-00-058-2088	MS24622-3	96906	SCREW TAPPING NO 2-32 X 1/4 IN LG	EA	
15	15	PAOZZ	5340-00-080-9853	MS21333-97	96906	CLAMP LOOP-TO RETAIN DEFROSTER CONTROL CABLE178,910,832	EA	
15	16	PFOZZ	4730-00-908-6292	MS 35842-14	96906	CLAMP HOSE, DIVERTER TO ELBOW, REPAIR PART FOR WINTERIZATION KIT, FOR FIELD SERVICE ONLY	EA	
15	17	PAOZZ	9905-00-702-5692	10950775	19207	PLATE INSTRUCTION CAUTION DEFROSTER	EA	
15	18	PAOZZ	5305-00-058-210	MS 24622-15	96906	SCREW TAPPING 6 20 THREADS PER INX1-4IN-TO ATTACH DEFROSTER	EA	
						249		

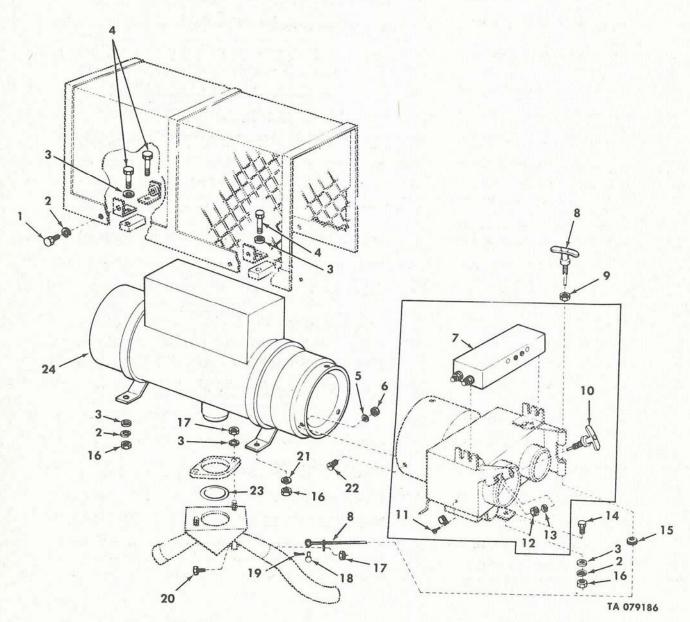


Figure 116. Heater Guard and Diverter Boxes (-65° F Winterization Kit) (M151, M151A1, and M151A2).

(1) LUSTRA (a) FIG NO.	ATION (b)	(2)	(3)	(4)	(5)			
(a) FIG						DESCRIPTION		QT
10.	ITEM NO.	SMR CODE	FEDERAL STOCK NUMBER	PART NUMBER	FSCM	USABLE ON CODE	и/м	INC
	NO.	CODE	NUMBER	HOMOEN	1	SABLE ON CODE		
					0,034	GROUP 3303 CONTINUED  SCREW CAP HEXAGON HEAD 1-4 20UNCZAX9-16IN-TO ATTACH HEATER	EA	
16	1	PAGZZ	5305-00-225-3838		96906	WASHER LOCK-FOR 1-4 SCREW SIZE-TO ATTACH HEATER GUARD 4	EA	
16	2	PAOZZ	5310-00-582-5965	MS35338-44	96906	DIVERT ER AND ACTUATOR ASSEMBLY 1 AND HEATER ASSEMBLY 3178		
16	3	PAOZZ	5310-00-809-4058	MS 27183-10	96906	WASHER FLAT-FOR 1-4 SCREW SIZE-TO ATTACH HEATER ASSEMBLY AND GUARD 5 DIVERTER AND ACTUATOR ASSEMBLY 1 AND EXHAUST DIVERTER ASSEMBLY	EA	
116	4	PAOZZ	5305-00-071-2240	MS90725-11	96906	SCREW CAP HEXAGON HEAD 1-4 20UNC2AX1 3-8IN-TO ATTACH HEATER ASSEMBLY AND GUARD	EA	
.16	5	PAOZZ	5310-00-559-0070	MS35338-38	96906	WASHER LOCK-FOR 8 SCREW SIZE-TO ATTACH DIVERTER AND ACTUATOR ASSEMBLY	EA	
116	6	PAOZZ	5310-00-934-9757	MS35649-282	96906	NUT PLAIN HEXAGON 8 32UNC28-TO ATTACH DIVERTER AND ACTUATOR ASSEMBLY178,910,832	EA	
116	7	PAOZZ	3010-00-574-3087	959-24	78385	ACTUATOR ASSEMBLY PERSONNEL HEATER178,910,832	EA	
116	8		2590-00-788-3009	The state of the s	19207	CONTROL ASSEMBLY PUSH PULL EXHAUST DIVERTER178,910,832	EA	
116	9	PAOZZ	5310-00-975-2075	MS35691-21	96906	NUT PLAIN HEXAGON 3-8 24UNF28-TO ATTACH EXHAUST DIVERTER CONTROLCABLE	EA	-
116	10	PAUZZ	2540-00-051-3842	10939551-1	19207	CONTROL ASSEMBLY PUSH PULL CAB DUCTS	EA	
116	11	PAOZZ	5305-00-995-3569	MS24629-22	96906	SCREW TAPPING 6 32 THREADS PER INX5-16IN-TO ATTACH CLIP TO CAB DUCT DIVERTER	EA	
116	12	PAOZZ	5310-00-975-2075	MS 35691-21	96906	NUT PLAIN HEXAGON 3-8 24UNF2B-TO ATTACH CAB DUCT CONTROL CABLE	EA	
116	13	PAOZZ	5310-00-616-7998	MS35334-21	96906	WASHER LOCK-FOR 3-8 SCREW SIZE-TJ ATTACH CAB DUCT CONTROL CABLE	EA	
116	14	PAOZZ	5305-00-068-050	MS90725-5	96906	SCREW CAP HEXAGON HEAD 1-4 20UNC2AX5-8IN-TO ATTACH DIVERTER AND ACTUATOR ASSEMBLY	EA	
116	15	PAOZZ	5325-00-184-984	MS35489-10	96906	GROMMET RUBBER-EXHAUST DIVERTER CONTROL CABLE178,910,832	EA	
116	16	PAOZZ	5310-00-761-688	MS51967-2	96906	NUT PLAIN HEXAGON 1-4 ZOUNCZB-TO ATTACH HEATER ASSEMBLY AND GUARD 4 AND DIVERTER AND ACTUATOR ASSEMBLY 1178,910,832	EA	
116	17	PAOZZ	5310-00-088-125	MS51922-1	96906	NUT SELF LOCKING HEXAGON 1-4 20UNC-TO ATTACH EXHAUST DIVERTER CONTROL CABLE I AND EXHAUST DIVERTER 2178,910 B32	EA	
116	1	BPAOZZ	5315-00-812-373	MS 20392-1C7	96906	PIN STRAIGHT HEADED-TO ATTACH EXHAUST DIVERTER CONTROL CABLE 178,910,832	EA	
116	1	9 PAUZZ	5315-00-839-232	MS 24665-132	96906	PIN COTTER TO ATTACH EXHAUST DIVERTER CONTROL CABLE178 910,832	EA	
116	2	0 PAOZZ	5305-00-068-050	0 MS90725-3	96906	SCREW CAP HEXAGON HEAD 1/4 - 20 UNC-2A X 1/2 IN LG TO ATTACH EXHAUST DIVERTER CONTROL CABLE	EA	
116	2	1 PAOZZ	5305-00-689-300	2 MS 35206-242	96906	SCREW MACHINE 8 32UNC2AX5-16IN-TO ATTACH DIVERTER AND ACTUATOR ASSEMBLY178,910,832	EA	
116	2	2 PAOZZ	5310-00-889-252	8 MS 45904-68	96906	WASHER LOCK-FOR 1-4 SCREW SIZE-TO ATTACH HEATER ASSEMBLY AND GUARD	EA	
116	2	3 PAOZZ	5330-00-770-024	2 7700242	19207	PACKING PREFORMED-EXHAUST DIVERTER178,910,832	EA	
116		4 PADEF			19207	HEATER ASSEMBLY OPTIONAL WITH 19207 10920608178,910,832	EA	
116	2	4 PAOF Z			19207	HEATER VEHICULAR COLDWEATHER (OPTIONAL WITH HEATER 8720193) 178,910,832	EA	1
								-
						251		

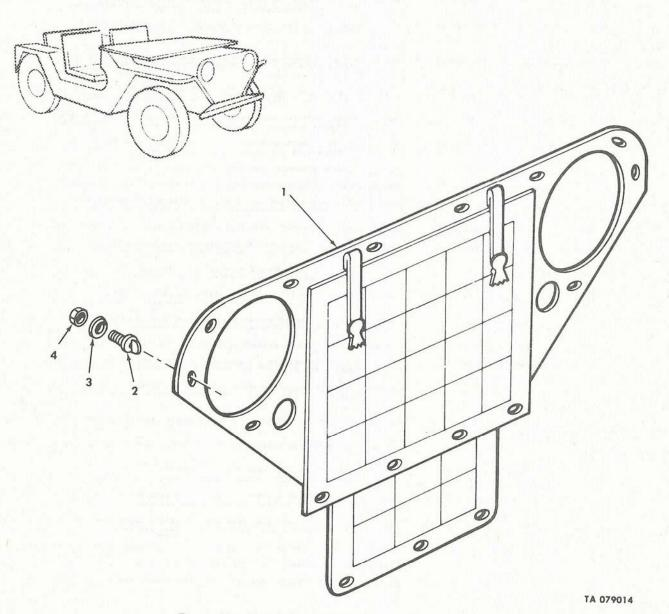


Figure 117. Brush Guard Cover (Hot Water Kit).

(1)		(2)	(3)	(4)	(5)	TM9-2320-218-20P	(7)	(8)
)	(b)	2222	FEDERAL			DESCRIPTION		INC
3 ).	NO.	CODE	STOCK NUMBER	PART NUMBER	FSCM	USABLE ON CODE	U/M	
						GROUP 3303 CONTINUED		
.7	1	PAOZZ	2540-00-857-1411	10885561	19207		EA	
7	1	PAOZZ	2540-00-472-1657	11630414	19207		EA	
7		PAOZZ	5325-00-907-0704		19207	STUD TURNBUTTON TO ATTACH BRUSH GUARD COVER	EA	
.7	3	PAOZZ	5310-00-209-0788	MS35335-30	96906	W4SHER LOCK-FOR 6 SCREW SIZE-TO ATTACH BRUSH GUARD COVER STUDS	EA	
7	4	PAOZZ	5310-00-934-9747	MS35649-262	96906	NUT PLAIN HEXAGON 6 32UNC2B-TD ATTACH BRUSH GUARD COVER STUDS	EA	
	y							
			1 23					
			R. British					
				1. 1. 1. 1.				
				X 1, 41	*			

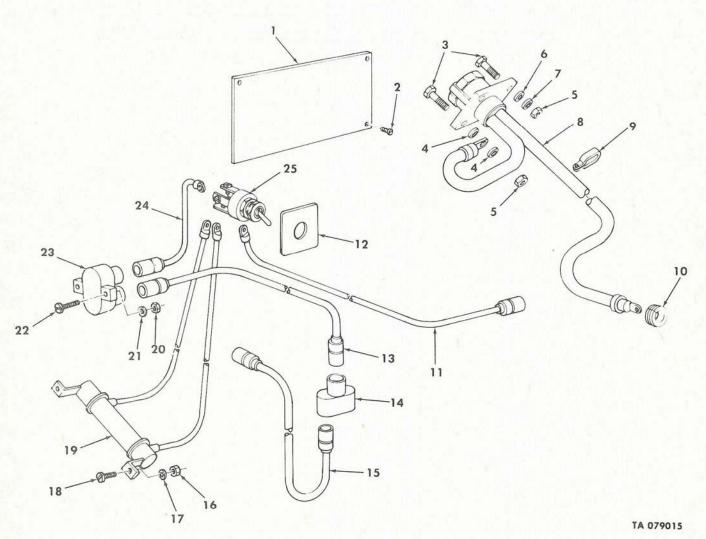


Figure 118. Electrical Cables, Switch, and Related Parts (Hot Water Heater Kit).

(1)	-5	ECTION (2)	(3)	(4)	(5)	(6) TM9-2320-21R-20P	(7)	(8)
LUSTRA	TION	\-/				DESCRIPTION		QT
(a)	(b)	3250000	FEDERAL					IN
FIG NO.	NO.	SMR	STOCK NUMBER	PART NUMBER	FSCM	USABLE ON CODE	U/M	UN
						GROUP 3303 CONTINUED		
18	1	PAOZZ	9905-00-901-8666	10939573	19207	PLATE HEATER OPERATING INSTRUCTIONS	EA	
118		PAOZZ	5305-00-058-2099		96906	SCREW TAPPING 4 24 THREADS PER INXL-4IN-TO ATTACH INDENT IFICATION PLATE	EA	
18	3	PAOZZ	5305-00-225-3839	MS90725-8	96906	SCREW CAP HEXAGON HEAD 1-4 ZOUNCZAXIIN-TO ATTACH SLAVE CABLE ASSEMBLY	EA	
118	4	PAOZZ	5310-00-889-2528	MS45904-68	96906	WASHER LOCK-FOR 1-4 SCREW SIZE-TO ATTACH SLAVE CABLE ASSEMBLY	EA	
118	5	PAOZZ	5310-00-761-6882	MS51967-2	96906	NUT PLAIN HEXAGON 1-4 20UNC2B-TO ATTACH SLAVE CABLE ASSEMBLY	EA	
118		PAOZZ	5310-00-809-4058		96906	WASHER FLAT-FOR 1-4 SCREW SIZE-TO ATTACH SLAVE CABLE ASSEMBLY.	EA	77
118	7	PAOZZ	5310-00-821-6269	MS35334-19	96906	WASHER LOCK-FOR 1-4 SCREW SIZE-TO ATTACH SLAVE CABLE ASSEMBLY	EA	
118	8	PAOZZ	2590-00-786-6182	8707574	19207	LEAD ASSEMBLY SLAVE RECEPTACLE	EA	
118	9	PAOZZ	2590-00-930-4085		19207	CLAMP WIRING SLAVE RECEPTACLE	EA	
118		PAOZZ	5325-00-281-1557		96906	GROMMET RUBBER RUBBER-SLAVE RECEPTACLE TO BATTERY CABLE	EΑ	
118		PAOZZ	2590-00-901-8126		19207	LEAD ELECTRICAL SWITCH TO HEATER	EA	
	1.57	PAOZZ	9905-00-763-7337		19207	PLATE INSTRUCTION HOT WATER HEATER	EA	
118		PAOZZ	2590-00-901-8125	SECTION OF THE PERSON OF THE P	19207	LEAD ELECTRICAL CONNECTOR TO HEATER CIRCUIT BREAKER	EA	
118			5935-00-900-6281	AND DESCRIPTION OF THE PROPERTY OF THE PROPERT	96906	ADAPTER CONNECTOR-HOT WATER HEATER KIT	EA	
118	Th. 175.53	PAOZZ	2590-00-785-9090		19207	LEAD ELECTRICAL HEATER IGNITION SWITCH TO CONNECTOR	EA	
118		PAOZZ	CANADA TAR STAR TAR		96906	NUT PLAIN HEXAGON 6 32UNC2B-TO ATTACH RESISTOR	EA	
118		PAOZZ	5310-00-934-9747	To the state of th	96906	WASHER LOCK-FOR 6 SCREW SIZE-TO ATTACH RESISTOR	EA	
118		PAOZZ	5310-00-579-0079		96906	SCREN MACHINE 6 32UNC 2AX5-16IN-TO ATTACH RESISTOR	EA	
118		PAOZZ	5305-00-984-4984			RESISTOR ASSEMBLY HEATER CIRCUIT	EA	
118		PAOZZ	5905-30-777-8491		19207	NUT PLAIN HEXAGON 8 32UNC2B-TO ATTACH CIRCUIT BREAKER	EA	
118		PAOZZ	5310-30-934-9757		96906	THE STATE OF THE S	EA	
118	21	PAOZZ	The second second		96906	TO ATTACH CIRCUIT SPEAKER	EA	
118	22	PAOZZ	The state of the s		96906		EA	
118	23	PAOZZ	A SALES AND A STORE OF THE SALES AND A SAL	And the second second second	81349		EA	
118	24	PADZZ	2590-00-777-676	8710670	19207		EA	
118	25	PAOZZ	5930-30-655-151	MS35058-21	96906	SWITCH TOGGLE-HEATER		
				- 8/4 - [				
		-						
		I y Z				255		1

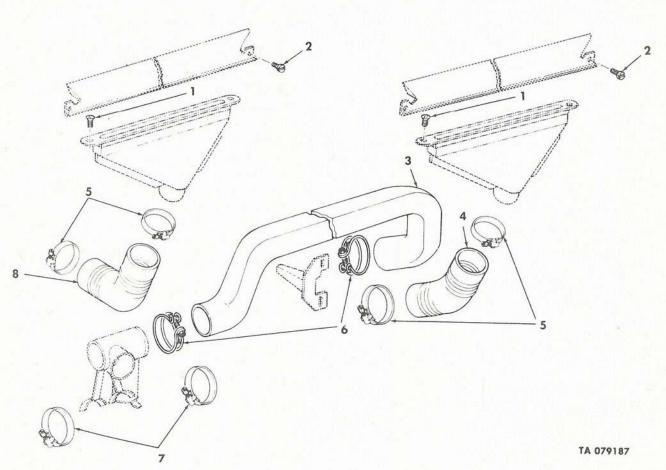


Figure 119. Defroster Hoses and Related Parts (Hot Water Heater Kit).

		ECTION	11		- march de la	TM9-2320-218-20P	1 400	
(1)	)	(2)	(3)	(4)	(5)	(6)	(7)	(8)
ustr a) ig	(b) ITEM	SMR	FEDERAL STOCK	PART		DESCRIPTION		INC IN
10.	NO.	CODE	NUMBER	NUMBER	FSCM	. USABLE ON CODE	U/M	UNIT
						GROUP 3303 CONTINUED		
19	1	PAOZZ	5305-00-954-3487	MS35190-271	96906	SCREW MACHINE 10 24UNC2AX1-2IN-TO ATTACH NOZZLE AND FLANGE	EA	
19	2	PAOZZ	5305-00-067-9907	MS24622-42	96906	SCREW TAPPING 10 16 THREADS PER INX3-81N-TO ATTACH DEFROSTER	EA	
9	3	PAOZZ	2540-00-869-0423	10939572	19207	HOSE DUCTING DEFROSTER HEATER TO DIVERTER	EA	
9	4	MOOZZ		10884971	19207	HOSE AIR DUCT HEATER TO NOZZLE(MANUFACTURE FROM)1 HOSE DUCT, 2IN ID,11/2IN LG,7986298(19207) 4730007869232	EA	
9	5	PFOZZ	4730-00-909-8627	MS35842-12	96906	CLAMP HOSE, HEATER TO NOZZLE :2> DIVERTER TO NOZZLE :2>, REPAIR PART FOR HOT WATER HEATER KIT FIELD SERVICE	EA	
9	6	PFOZZ	4730-00-909-8627	MS35842-13	96906	CLAMP HOSE, HEATER TO DIVERTER, REPAIR PART FOR HOT WATER HEATER KIT, FIELD SERVICE DNLY, USE MS35842-13	EA	
9	7	PFOZZ	4730-00-908-3193	MS35842-12	96906	CLAMP HOSE, TO ATTACH DIVERTER TO STEERING COLUMN, REPAIR PART FORHOT WATER HEATER KIT, FOR FIELD SERVICE ONLY, USE M535842-13	EA	
9	я	MOOZZ		10939599	19207	TO NOT THE PROPERTY OF THE PRO	EA	
		1						
		-						
		6-4	to gradient					
				N. 3.3				
			10000	100				
				100 N				
				la dia 1				
		1						
			3 1 1	Part VIV				
		-				257		

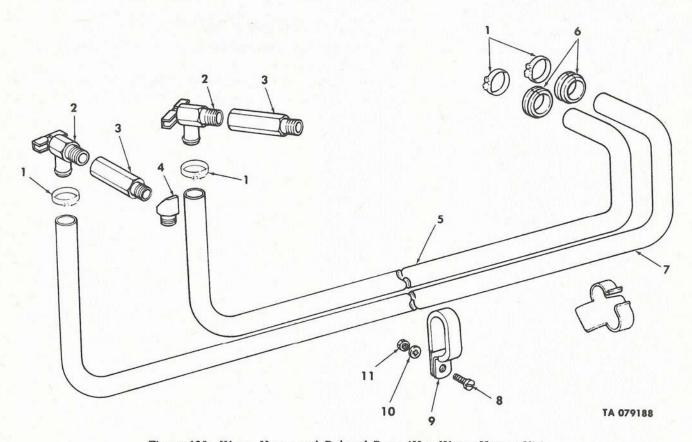


Figure 120. Water Hoses and Related Parts (Hot Water Heater Kit).

(1)		ECTION (2)	(3)	(4)	(5)	(6)	(7)	(8)
JSTRA	ATION					DESCRIPTION		QT
G O.	(b) ITEM NO.	SMR CODE	FEDERAL STOCK NUMBER	PART NUMBER	FSCM	USABLE ON CODE	<b>U/M</b>	11
				1		GROUP 3303 CONTINUED		
			4730 00 000 3104	M535942-11	96906	CLAMP HOSE-HEATER WATER HOSE	EA	
20		PAOZZ	4730-00-908-3194		19207	COCK DRAIN HEATER HOSE SHUT-OFF	EA	
20		PAOZZ	4820-00-026-8473		19207	COUPLING PIPE HEATER WATER HOSE COCK	EA	
20		PAOZZ	4730-00-901-8658		19207	ELBOW PIPE HEATER WATER HOSE COCK	EA	
20		MOOZZ	4730-00-901-8657	10939563-8	19207	HOSE, RUBBER HEATER WATER FABRICATE FROM HOSE FSN47200064007	EA	
20		PFOZZ	5325-00-276-6343	MS 35489-23	96906	GROMMET RUBBER, HEATER WATER HOSES	EA	
20		MOOZZ	, , , , ,	10939563-7	19207	HOSE RUBBER HEATER WATER 481N-LG.(FABRICATE FROM)1-HOSE RUBBER,0.621N-ID481N-LG.,TYPE 6,GRADE B-CLASS 2 ZZH428(81348)472000064007	EA	
20	8	PAUZZ	5305-00-988-1724	MS 3520 6-280	96906	SCREW MACHINE 1-4 20UNC2AX5-BIN-TO ATTACH HEATER HOSE CLAMP.	EA	
20	9	PAOZZ	5340-00-087-4662	7763325	19207		EA	
20	10	PAOZZ	5310-00-821-6269	MS35334-19	96906	The provided of the provided o	EA	
20	11	PAOZZ	5310-00-761-6882	MS51967-2	96906	NUT PLAIN HEXAGON 1-4 20UNC2B-TO ATTACH HEATER HOSE CLAMP	EA	
	72)							
				Saux a				
				47,5 m				
								1
						259		

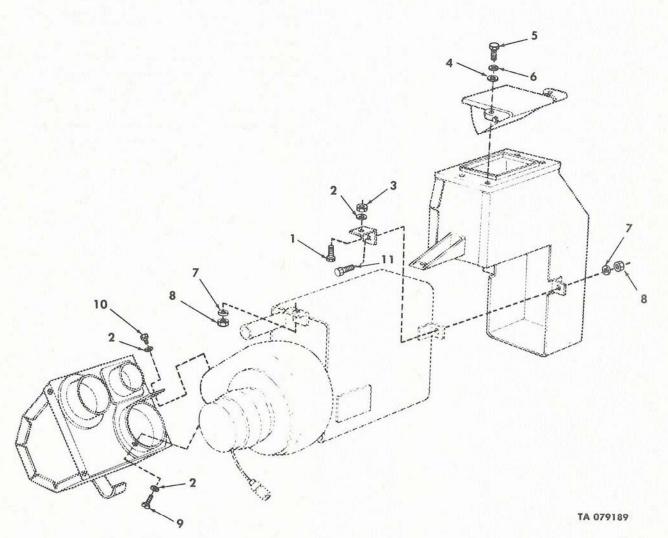


Figure 121. Heater Diverter Box and Intake Duct (Hot Water Heater Kit).

(4)		ECTION (2)	(3)	(4)	(5)	TM9-2320-218-20P	(7)	(8)
(1)		(2)	(9)	(4)	100	DESCRIPTION		QTY
a) IG	(b) ITEM	SMR	FEDERAL STOCK NUMBER	PART NUMBER	FSCM	USABLE ON CODE	U/M	INC IN UNIT
0.	NO.	CODE	NUMBER	NOMBER	10011	USABLE ON CODE		
21		PAOZZ	5305-00-988-1723	MS 35206-279	96906	GROUP 3303 CONTINUED  SCREW MACHINE 1-4 20UNC2AX1-2IN-TO ATTACH HEATER MOUNTING	EA	
		PAOZZ	5310-00-550-1130		96906	BRACKET TO DASH	EA	
1		PAOZZ	5310-00-761-6882		96906	NUT PLAIN HEXAGON 1-4 20UNC 28-TO ATTACH HEATER MOUNTING	EA	
			5310-00-809-4058		96906	BRACKET TO DASH	EA	
1		PAOZZ	5305-00-068-0502		96906	SCREW CAP HEXAGON HEAD 1/4 - 20 UNC-2A X 3/4 IN LG TO ATTACH	EA	
					96906	HEATER INTAKE DUCT COVER	EA	
1		PAOZZ	5310-00-821-6269			WASHER LOCK-FOR 5-16 SCREW SIZE-TO ATTACH INTAKE DUCT TO	EA	
21	7	PAOZZ	5310-00-167-0721	STORES WEST OF THE SEC.	96906	HEATER	EA	
1		PAOZZ	5310-00-880-7744		96906	NUT PLAIN HEXAGON 5-16 18UNC28-TO ATTACH INTAKE DUCT TO HEATER	EA	
21		PAOZZ	5305-00-734-7121		96906	SCREW TAPPING TO ATTACH DIVERTER TO HEATER HOUSING SCREW CAP HEXAGON HEAD 1-4 20UNC2AX3-8IN-TO ATTACH DIVERTER	EA	
21		PAOZZ	5305-00-068-0498	3 07 1	96906	BOLT MACHINE 5-16 18UNC2AX5-8IN-TO ATTACH INTAKE DUCT TO	EA	
21	11	PAOZZ	5306-00-225-8496	12390723-32	30,00	HEATER		
		m.	100		1-4			
		-						
		100	, v. ii <mark></mark>			[2] 그 바다는 그 시간 사이를 가게 하셨다.		
		1	<b>1 3</b>					
				6 Phaste				
		100						
			Land Villa					
			- Way un		The			
						261		

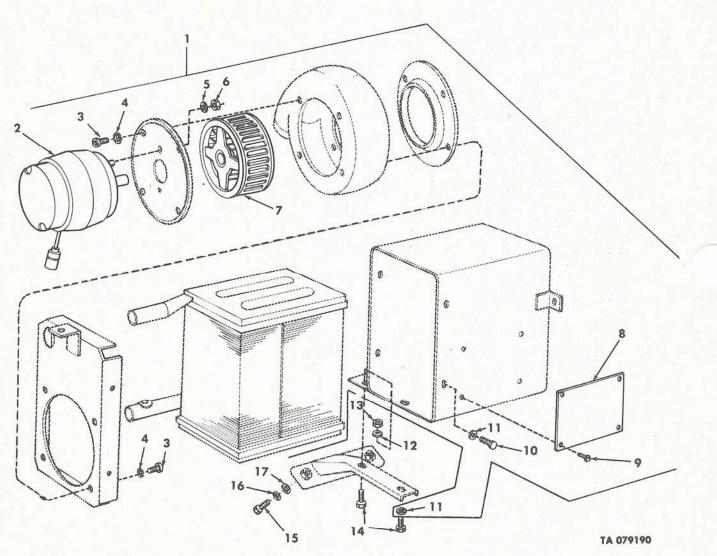


Figure 122. Heater Assembly (Hot Water Heater Kit).

(1)		ECTION (2)	(3)	(4)	(5)	TM9-2320-218-20P	(7)	(8)
	ATION					DESCRIPTION		QTY
a) IG O.	(b) ITEM NO.	SMR CODE	FEDERAL STOCK NUMBER	PART NUMBER	FSCM	USABLE ON CODE	U/M	IN
		F	1			GROUP 3303 CONTINUED		
22	1	PAODZ	2540-00-869-0424	8712418	19207	HEATER ASSEMBLY HOT WATER	EA	
22	2	PAOZZ	6105-00-512-9225	8720660	19207	.MOTOR DIRECT HOT WATER HEATER	EA	
22	. 3	PAOZZ	5305-00-988-1721	MS 35 20 6-277	96906	SCREW MACHINE 1-4 20UNC 2AX3-8IN-TO ATTACH FLANGES TO BLOWER HOUSING	EA	
22	4	PAOZZ	5310-00-209-0786	MS 35335-33	96906	-WASHER LOCK-FOR 1-4 SCREW SIZE-TO ATTACH FLANGES TO BLOWER HOUSING	EA	
22	5	PAOZZ	5310-00-559-0070	MS 35333-38	96906	-WASHER LOCK-FOR 8 SCREW SIZE-TO ATTACH BLOWER MOTOR TO FLANGE	EA	
22	6	PAOZZ	5310-00-934-9757	MS35649-282	96906	NUT PLAIN HEXAGON 8 32UNC2B-TO ATTACH BLOWER MOTOR TO FLANGE	EA	
22	7	PAOZZ	2540-00-318-0159	8719880	19207	.IMPELLER BLOWER HEATER	EA	
22	8	PADZZ	9905-00-626-0013	8711121	19207	.PLATE HOT WATER HEATER	EA	
22	9	PAOZZ	5305-00-058-2099		96906	SCREW TAPPING 4 24 THREADS PER INX1-41N-TO ATTACH PLATE TO HEATER JACKET	EA	
22	10	PAOZZ	5306-00-225-8494		96906	SCREW CAP HEXAGON HEAD 5-16 IBUNC2AX1-2IN-TO ATTACH HEATER CORE RETAINER	EA	
22		PAOZZ	5310-00-167-0721 5310-00-167-0721		96906	WASHER, LOCK 5-16 SCREW SIZE, HEATER CORE RETAINER	EA	
22	13	PAOZZ	5310-00-880-7744	MS51967-5	96906	.NUT PLAIN HEXAGON 5-16 18UNC2B-TO ATTACH HEATER ASSEMBLY TO MOUNTING BRACKET	EA	
22	14	PAOZZ	5306-00-225-8496	MS90725-31	96906	.BOLT MACHINE 5-16 18UNC2AX5-8IN-TO ATTACH HEATER ASSEMBLY TO MOUNTING BRACKET	EA	
22	15	PAOZZ	5305-00-068-0501	MS90725-5	96906	SCREW CAP HEXAGON HEAD 1-4 20UNC2AX5-8IN-TO ATTACH HEATER MOUNTINGBRACKET TO TOEBDARD.	EΔ	
22	16	PAOZZ	5310-00-821-6269	MS35334-19	96906	AND THE TO ATTACK HEATER MOUNTING	EA	
22	17	PAOZZ	5310-00-809-4058	MS27183-10	96906	-WASHER FLAT-FOR 1-4 SCREW SIZE-TO ATTACH HEATER MOUNTING BRACKET TOTOEBOARD	EA	
			*					
				1 1 1 1 1 1			, ,	
				2		263		

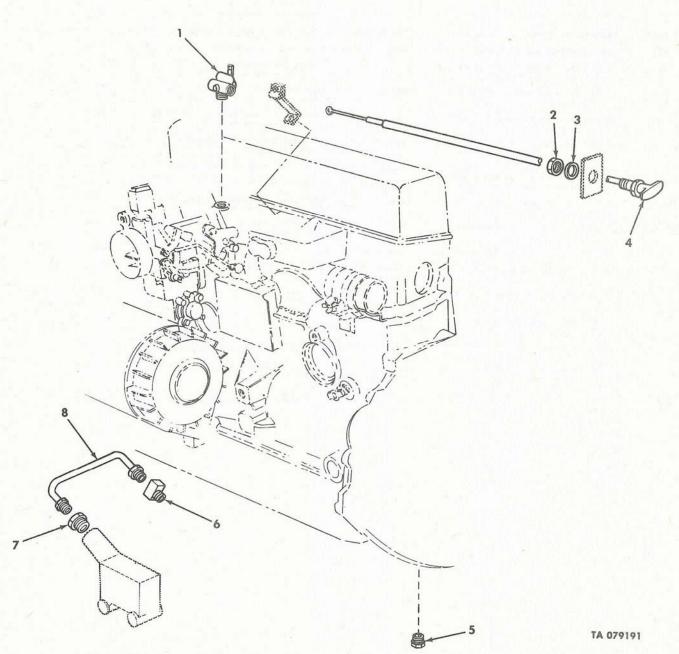


Figure 123. Control Assembly and Miscellaneous Fittings (Deep Water Fording Kit) (M151, M151A1, M151A2, M718, and M718A1).

(1)		(2)	(3)	(4)	(5)	(6)	(7)	(8)
JSTRA			FEDERAL			DESCRIPTION		QTY
G O.	(b) ITEM NO.	SMR CODE	FEDERAL STOCK NUMBER	PART NUMBER	FSCM	USABLE ON CODE	U/M	IN
					-	GROUP 3305 DEEP WATER FORDING KIT		
23	1	PAOZZ	2540-00-786-0198	7535978	19207	VALVE ASSEMBLY WATER FORDING178,243,910,830,832	EA	
23	2	PAOZZ	5310-00-975-2075	MS 35691-21	96906	NUT PLAIN HEXAGON 3-8 24UNF2B-TO ATTACH CONTROL ASSEMBLY 178,243,910,830,832	EA	
23	3	PAOZZ	5310-00-637-9541	MS35338-46	96906	WASHER LOCK-FOR 3-8 SCREW SIZE-TO ATTACH CONTROL ASSEMBLY 178,243,910,830,832	EΑ	
23	4	PAOZZ	2590-00-786-0197	7536127	19207	CONTROL ASSEMBLY DEEP WATER FORDING MANIFOLD VALVE178 243,910,830,832	EA	
23	5	PAOZZ	4730-00-221-2136	MS 2091 3-1 S	96906	PLUG,PIPE SQUARE HEAD,GALVANIZED,1/8 IN-,FLYWHEEL COVER DRAIN HOLF	EA	
23	6	PAOZZ	4730-00-816-5810	7536114	19207	CROSS PIPE TO TUBE MASTER CYLINDER VENT178,243,910,830	EA	
23	7	PAOZZ	2530-00-939-7109	10950854	19207	PLUG MASTER VENT178,243,910,830,832	EA	
23	8	MFOZZ		7536130	19207	TUBE ASSEMBLY VENT MASTER CYLINDER, FABRICATE FROM 2 NUTS 4730002889390 AND 12 INSTEEL TUBING 4710002898165178,243 910,830,832	EA	
			- 15 Y 1					
						265		

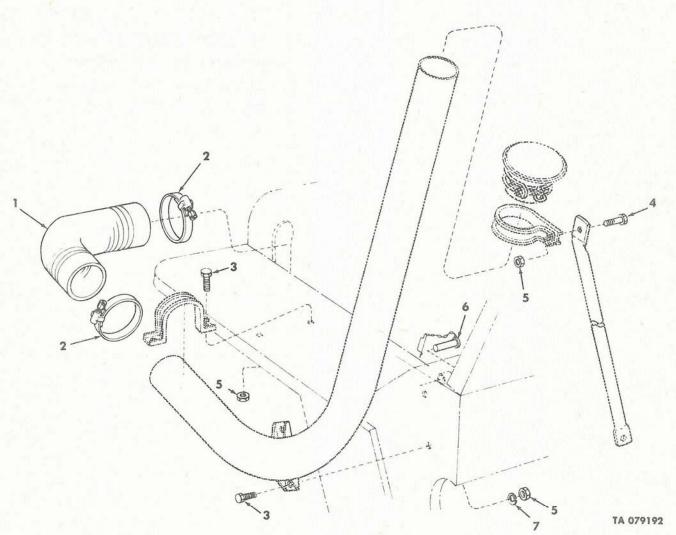


Figure 124. Air Intake Tube and Related Parts (Deep Water Fording Kit) (M151, M151A1, M151A2, M718, and M718A1).

(1)		ECTION (2)	(3)	(4)	(5)	TM9-2320-218-20P	(7)	(8)
	ATION	(4)	(5)	1.7		DESCRIPTION		QTY
a) IG O.	(b) ITEM NO.	SMR CODE	FEDERAL STOCK NUMBER	PART NUMBER	FSCM	USABLE ON CODE	U/M	INC IN UNI
	,,,,							
4		PAOZZ	4720-00-786-0196	10884934	19207	GROUP 3305 CONTINUED  HOSE AIR DUCT AIR CLEANER VENT178,243,910,830,832	EA	
4		PAOZZ	4730-00-908-6292		96906	CLAMP AIR CLEANER VENT HOSE, REPAIR PART FOR DEEP WATER FORDING KIT, FOR FIELD SERVICE ONLY	EA	
4	3	PAOZZ	5306-00-225-8497	MS90725-32	96906	BOLT MACHINE 5-16 18UNC2AX3-4IN-TO ATTACH AIR CLEANER VENT TUBE AND BRACKET	EA	
4	4	PAOZZ	5305-00-225-9081	MS 90725-36	96906	SCREW CAP HEXAGON HEAD 5-16 18UNCX1 1-41N-TO ATTACH AIR CLEANER VENT TUBE CLAMP TO SUPPORT178,243,910,830,832	EA	
4	5	PAOZZ	5310-00-176-6611	MS51988-5	96906	NUT SELF LOCKING FLANGED 5-16 18UNC-TO ATTACH AIR CLEANER VENT TUBE-BRACKET AND CLAMP	EA	
4	6	PAOZZ	2540-00-939-7110	10936812	19207	PIN CLEVIS WINDSHIELD HINGE LEFT178,243,910,830,832	EA	
4	2	PAOZZ	5310-00-081-4219		96906	WASHER FLAT-FOR 5-16 SCREW SIZE-TO ATTACH AIR CLEANER VENT TUBE	EA	
					184	1082		
			2 2 17					
		7 1						
			2/5/0		1 (1)			
				The second second				ľ
		i ai						ŀ
					100			
			The Control					
					37 187			
			1000	PET PORTERING				
			12 19 10 10					
				3 61				
					1	267		

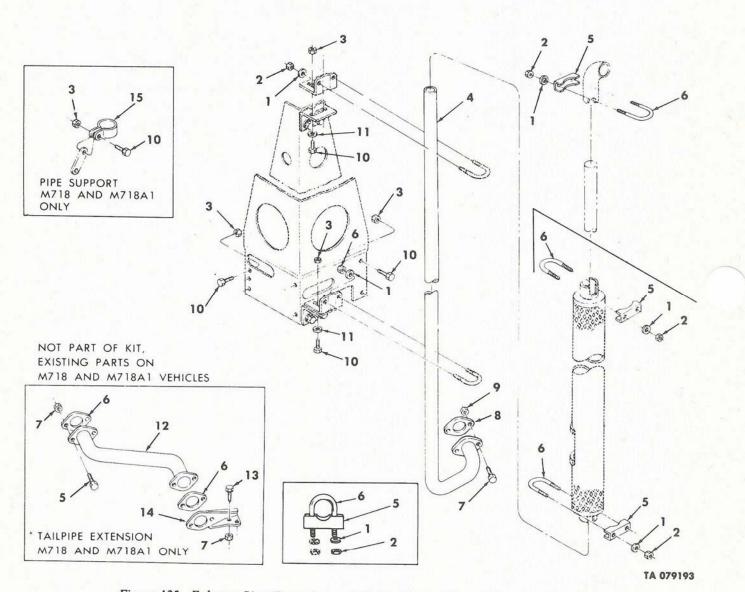


Figure 125. Exhaust Pipe Extension and Related Parts (Deep Water Fording Kit) (M151, M151A1, M151A2, M718, and M718A1).

(1)		(2)	(3)	(4)	(5)	(6)	(7)	(8)
ustr/	(b)		FEDERAL			DESCRIPTION		OTY
1G 10.	NO.	SMR	STOCK NUMBER	PART NUMBER	FSCM	USABLE ON CODE	U/M	UNI
						GROUP 3305 CONTINUED		
.25	1	PAOZZ	5310-00-209-0786	MS35335-33	96906	WASHER LOCK FOR 1-4 SCREW SIZE TO ATTACH EXHAUST PIPE U BOLT CLAMP	EA	
.25	2	PAOZZ	5310-00-761-6882	MS51967-2	96906	NUT PLAIN HEXAGON 1-4 20UNC2B-TO ATTACH EXHAUST PIPE U-BOLT CLAMP	EA	
.25	3	PAOZZ	5310-00-176-6611	MS51988-5	96906	NUT SELF LOCKING FLAMGED 5-16 18UNC-TO ATTACH EXHAUST PIPE SUPPORT AND VERTICAL EXHAUST PIPE CLAMPS178,243,910,830	EΑ	
25	4	PAOZZ	2990-00-717-6432	7536117	19207	PIPE EXHAUST DEEP WATER FORDING	EA	
25	5	KFOZZ		11630420	19207	CLAMP EXHAUST PIPE DEEP WATER FORDING178,243,910,830,832	EA	
25	6	KFOZZ		7536099	19207	U-BOLT EXHAUST PIPE DEEP WATER FORDING178,243,910,830	EA	
25	7	PAOZZ	5305-00-269-2802	MS90726-59	96906	SCREW CAP HEXAGON HEXAGON 3-8 24UNF2AX1IN-TO ATTACH EXHAUST PIPE	EA	
25	8	PAOZZ	5330-00-678-3239	7331368	19207	GASKET EXHAUST PIPE DEEP WATER FORDING178,243,910,830	EA	
25	9	PAOZZ	5310-00-959-1488	MS51922-21	96906	NUT SELF LOCKING HEXAGON 3-8 24UNF2B-TO ATTACH EXHAUST PIPE 178, 243,910,830,832	EA	
25	10	PAOZZ	5306-00-225-8497	MS90725-32	96906	BOLT MACHINE 5-16 18UNC2AX3-4IN-TO ATTACH EXHAUST PIPE SUPPORT AND VERTICAL EXHAUST PIPE CLAMPS178,243,910,830	EA	
25	11	PAOZZ	5310-00-809-3078	MS 27183-11	96906	WASHER FLAT-FOR 5-16 SCREW SIZE-TO ATTACH VERTICAL EXHAUST PIPE CLAMPS	EA	
25	12	PAOZZ	2990-00-945-9155	11598880	19207	PIPE ASSEMBLY EXHAUST EXTENSION, (NOT PART OF KIT, EXISTING PART OF M718 ANDM718A1 VEHICLES, SEE GROUP 0401)243,830	EA	
25	13	PAOZZ	5305-00-269-2805	MS 90726-62	96906	SCREW, CAP, HEXAGON 3-8 X 24,1 1-4 IN LG (NOT PART OF KIT, EXISTING PART OF M718 AND M718A1 VEHICLES, SEE GROUP 0401) 243,830	EA	
25	14	XBOZZ		11639705	19207	SUPPORT TAIL PIPE EXTENSION, (NOT PART OF KIT, EXISTING PART OF M718 AND M718A1 VEHICLES, SEE GROUP 0401)243,830	EA	
25	15	KFOZZ		7536103	19207	CLAMP PIPE SUPPORT DEEP WATER FORDING243,830	EA	
25 25 25 25 25 25	16 1 2 5 6	PAOZZ	2990-01-047-2487	5704853	19207	KIT, EXHAUST PIPE	EA EA EA EA	
*								
						269		

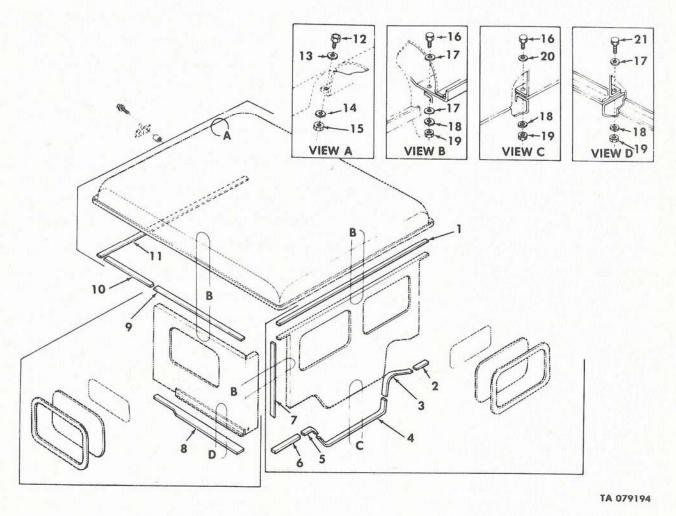
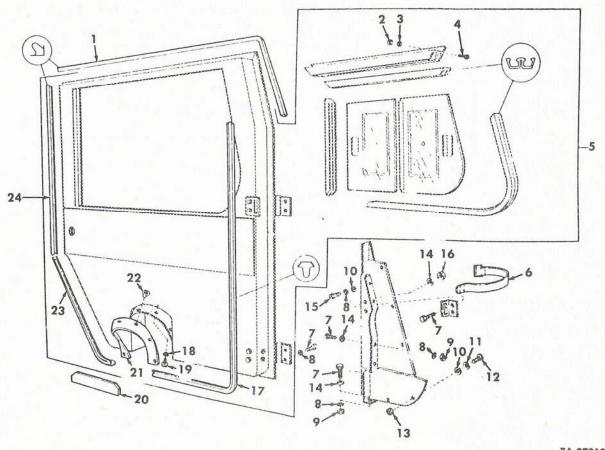


Figure 126. Top, Rear, and Rear Side Panels (Hardtop Kit) (M151, M151A1, and M151A2).

(1)		(2)	(3)	(4)	(5)	TM9-2320-218-20P	(7)	(8)
LUSTR						DESCRIPTION		QTY
(a) FIG NO.	(b) ITEM NO.	SMR CODE	FEDERAL STOCK NUMBER	PART NUMBER	FSCM	USABLE ON CODE	<b>U/M</b>	IN UNIT
			71.5			GROUP 3307 SPECIAL PURPOSE KITS	<b>5</b> 4	
126	1	MOOZZ		10885011	19207	WEATHERSTRIP SEAL ROOF TO REAR PANEL, FABRICATE FROM 57-22 IN RUBBER 9320008100999	EA	
126	2	MOOZZ		10885012	19207	WEATHERSTRIP SEAL REAR PANEL LOWER RIGHT OUTER, FABRICATE FROM 4.75 IN RUBBER 9320008101001178,910,832	EA	
126	3	MOOZZ		1'0885008	19207	WEATHERSTRIP SEAL REAR PANEL LOWER RIGHT INNER, FABRICATE FROM 17.12 IN RUBBER 9320008100999178,910,832	EA	
126	4	MOOZZ		7345299	19207	RUBBER STRIP USED TO FABRICATE WEATHERSTRIP, REAR PANEL LOWER CENTER 33.75IN.LG	FT	
126	5	PAOZZ	9320-00-810-0999	7345300	19207	RUBBER STRIP REAR LOWER LEFT, INNER, 6.80 IN. LONG178,910 832	FT	
126	6	MOOZZ		7345299	19207	RUBBER STRIP USED TO FABRICATE WEATHERSTRIP, REAR PANEL LOWER LEFT OUTER 8.00 IN-LG	FT	
126	7	MOOZZ		10885009	19207	WEATHERSTRIP SEAL REAR PANEL TO SIDE PANEL, FABRICATE FROM 26.77 IN RUBBER 9320008100999178,910,832	EA	
126	. 8	PAOZZ	2510-00-780-1973	7345316	19207	WEATHERSTRIP, RUBBER, SIDE PANEL178,910,832	EA	
126	9	MOOZZ		10885010	19207	WEATHERSTRIP, SIDE PANEL (RIGHT AND LEFT) TO ROOF FABRICATE FROM (35.30 IN) RUBBER 9320008100999	EA	
126	10	MOOZZ		10885003	19207	WEATHERSTRIP SEAL ROOF TO WINDSHIELD, FABRICATE, FROM RUBBER 64 IN LONG 9320007837219178,910,832	EA	
126	11	MOOZZ		10885014	19207	RUBBER STRIP 64IN ROOF TO WINDSHIELD HARDTOP, MANUFACTURE FROM (64 IN.) 9320009356184178,910,832	EA	
126	12	PAOZZ	5305-00-068-0501	MS 90725-5	96906	SCREW CAP HEXAGON HEAD 1-4. 20UNC2AX5-8IN-TD ATTACH ROOF TO WINDSHIELD FRAME	EA	
126	13	PAGZZ	5310-00-809-4058	MS 2718 3-10	96906	WASHER FLAT-FOR 1-4 SCREW SIZE-TO ATTACH ROUF TO WINDSHIELD FRAME	EA	
126	14	PAOZZ	5310-00-582-5965	11657469-3	19207	WASHER LOCK-FOR 1-4 SCREW SIZE-TO ATTACH ROOF TO WINDSHIELD FRAME	EA	
126	15	PAOZZ	5310-00-761-6882	MS51967-2	96906	NUT PLAIN HEXAGON 1-4 20UNC2B-TO ATTACH ROOF TO WINDSHIELD FRAME	E:A	
126	16	PAOZZ	5306-00-225-8497	MS90725-32	96906	BOLT MACHINE 5-16 18UNCZAX3-4IN-TO ATTACH ROOF TO REAR AND SIDE PANELS 16 AND REAR PANEL TO BODY 4178,910,832	EA	
126	17	PAOZZ	5310-00-081-4219	MS 2718 3-12	96906	WASHER FLAT-FOR 5-16 SCREW SIZE TO ATTACH ROOF TO REAR AND SIDE PANELS 32 AND SIDE PANELS TO BODY 10178,910,832	EA	
126	18	PAOZZ	5310-00-407-9566	MS35338-45	96906	WASHER LOCK-FOR 5-16 SCREW SIZE-TO ATTACH ROOF TO REAR AND SIDE PANELS 16-REAR PANEL TO BODY 4 AND SIDE PANELS TO BODY 10	EA	
126	19	PAOZZ	5310-00-880-7744	MS51967-5	96906	NUT PLAIN HEXAGON ROOF TO REAR AND SIDE PANELS(16)REAR PANEL TO BODY(4)SIDE PANELS TO BODY(10)	EA	
126	20	PAOZZ	5310-00-009-7682	7535871	19207	WASHER FLAT REAR PANEL TO BODY HARDTOP178,910,832	EA	
126	21	PAOZZ	5306-00-225-8499	MS 90725-34	96906	SCREW CAP HEXAGON HEAD 5-16 18UNC 2AX1IN-TO ATTACH SIDE PANELS TO BODY178,910,832	EA	
				And qual-				
						271		



TA 079195

Figure 127. Door Assembly and Shroud (Hardtop Kit) (M151, M151A1, and M151A2).

		ECTION		///	(6)	TM9-2320-218-20P	(7)	(8)
(1)		(2)	(3)	(4)	(5)		(")	
(a) FIG	(b)	SMR	FEDERAL STOCK	PART		DESCRIPTION		INC
NO.	NO.	CODE	NUMBER	NUMBER	FSCM	USABLE ON CODE	U/M	UN
						GROUP 3307 CONTINUED	-	- :
.27	1	MFOZZ	1	7345301-1	19207	.WEATHERSTRIP SEAL DOOR UPPER RIGHT AND LEFT, FABRICATE FROM, 8.50 IN RUBBER 9320007837219	EA	
27	2	PAOZZ	5310-00-934-9751	MS 35650-302	96906	NUT PLAIN HEXAGON 10 32UNF28-TO ATTACH TOP DOOR WINDOW FRAME-LEFT	EA	
27	3	PADZZ	5310-00-596-7691	MS35335-32	96906	WASHER LOCK-FOR 10 SCREW SIZE-TO ATTACH TOP DOOR WINDOW FRAME-LEFT	EA	
27	4	PAOZZ	5305-00-990-6444	MS 35207-261	96906	SCREW MACHINE 10 32UNF2AX3-8IN-TO ATTACH TOP DOOR WINDOW FRAME-LEFT	EA	
27	5	PAOZZ	2510-00-177-7777	7345391	19207	DOOR AND GLASS HARDTOP	EA	
27	5	PAOZZ	2510-00-470-1569	7345392	19207	DOOR AND GLASS RIGHT, PART OF HARDTOP KIT	EA	
27	6	PAOZZ	5340-00-543-3560	86 90 50 9	19207	STRAP ASSEMBLY DOOR ANCHOR HARDTOP	EA	
		PAOZZ	5306-00-225-8497		96906	BOLT MACHINE 5-16 18UNC2AX3-4IN-DOOR ANCHOR TO PILLAR 4-	EA	
27		PAOZZ	5310-00-407-9566		96906	PILLAR TOBODY 8-000R HINGE TO BODY 8	EΔ	
	V		5310-00-880-7744		96906	TO BODYB	EA	
.27	9	PAOZZ	3310-00-880-7144	H331701-3	70700	178,910,832	-	
27	10	PAUZZ	5310-00-809-4058	MS 2718 3-10	96906	WASHER FLAT-FOR 1-4 SCREW SIZE-TO ATTACH PILLARS178,910 832	EA	
27	11	PAOZZ	5310-00-582-5965	MS 35 33 8-44	96906	WASHER LOCK-FOR 1-4 SCREW SIZE-TJ ATTACH PILLARS178,910 832	EA	
27	12	PAOZZ	5305-00-988-1724	MS 35 206-280	96906	SCREW MACHINE 1-4 20UNC2AX5-8IN-TO ATTACH PILLAR TO BODY 178,910,832	EA	
.27	13	PAOZZ	5310-00-761-6882	MS51967-2	96906	NUT PLAIN HEXAGON 1-4 20UNC2B-TO ATTACH PILLAR TO BODY	EA	
27	14	PADZZ	5310-00-081-4219	MS27183-12	96906	WASHER FLAT-FOR 5-16 SCREW SIZE-DOOR ANCHOR TO PILLAR 4- PILLAR TO BODY 8	EA	
27	15	PAUZZ	5305-00-052-6921	MS 24629-57	96906	SCPEW, TAPPING TO ATTACH PILLARS178,910,832	EA	
.27	. 16	PAOZZ	5310-00-984-3806	MS 51 92 2 - 9	96906	NUT SELF LOCKING 5-16 18UNC-TO ATTACH DOOR ANCHOR TO PILLAR. 178,910,832	EA	
127	17	MFOZZ		10885006	19207	-WEATHERSTRIP SEAL LEFT HAND FRONT DOOR, FABRICATE FROM 51.00 PUBBER 9390007838181	EA	
127	17	MFOZZ		10885007	19207	-WEATHERSTRIP SEAL RIGHT HAND FRONT AND BOTTOM DOOR, FABRICATE FROM, 85 IN RUBBER9390007838181	EA	
127	18	PAOZZ	5310-00-045-3296	MS 35338-43	96906	-WASHER LOCK-FOR 10 SCREW SIZE-GAS FILLER NECK SEAL178 910,832	EA	
127	19	PAOZZ	5305-00-984-6209	MS 35206-262	96906	*SCREW MACHINE 10 24UNC2AX7-16IN-GAS FILLER NECK SEAL****178	EA	
127	20	PAOZZ	5330-00-298-2955	10950839	19207	SEAL SPLASH GUAPD BODY LH DOOR HARDTOP178,910,832	EA	
127		PAOZZ	2510-00-832-6045		19207	-SEAL SPLASH GUARD GAS FILLER NECK LH DUDR HARDTOP178	EA	
127	22	PAOZZ	5310-00-492-6079	MS51941-5	96906	NUT PLAIN PLATE 10 24UNC-GAS FILLER NECK SEAL178,910	EA	
127	23	MFOZZ		10885005	19207	WEATHEPSTRIP SEAL DOOR LEFT HAND LOWER REAR, FABRICATE FROM 25 IN PUBBER 9390007838181	ΕA	
127	24	MFOZZ		10885004	19207	WEATHERSTRIP SEAL REAR DODR, RIGHT AND LEFT HAND, FABRICATE	EA	
						273		

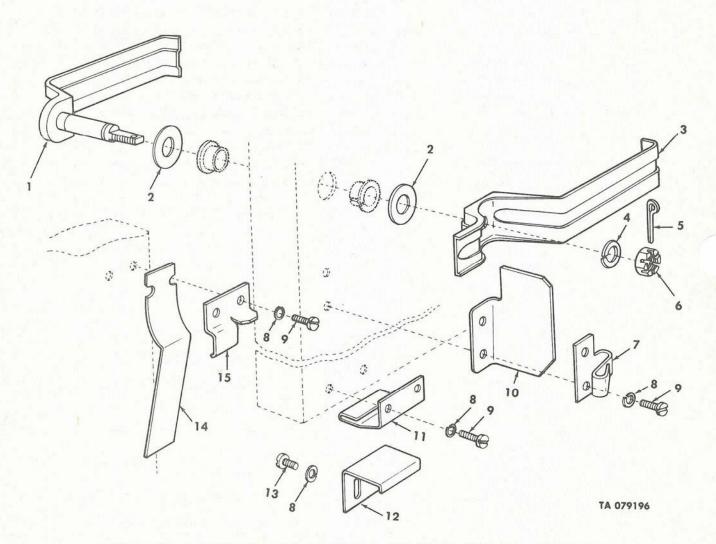


Figure 128. Door Handle and Latch (Hardtop Kit) (M151, M151A1, and M151A2).

JOI LINE	TION		200					_
a) G	(b) ITEM	SMR	FEDERAL STOCK	PART		DESCRIPTION		IN II
0.	NO.	CODE	NUMBER	NUMBER	FSCM	USABLE ON CODE	U/M	U
						GROUP 3307 CONTINUED		
8	1	KFOZZ	91 11 6	10921830	19207	.HANDLE DUTER DOOR HARDTOP178,910,832	EA	
828	2	PAOZZ	5310-00-809-5998	MS27183-18	96906	.WASHER FLAT-FOR 1-2 SCREW SIZE-DOOR HANDLE178,910,832	EA	
8	3	KFOZZ		10921833	19207	.HANDLE INNER DOOR HARDTOP178,910,832	EA	
8.	4	PAUZZ	5310-30-584-5272	MS35338-48	96906	.WASHER LOCK-FOR 1-2 SCREW SIZE-DOOR HANDLE178,910,832	EA	
28	5	PADZZ	5315-00-011-9120	MS24665-287	96906	.PIN COTTER DOOR HANDLE178,910,832	EA	
8	6	PAGZZ	5310-00-642-1490	MS35692-37	96906	.NUT SLOTTED HEXAGON 1-2 20UNF2B DOOR HANDLE178,910,832	EA	
8	7	KFOZZ		10921841	19207	SPRING DOOR LATCH HARDTOP178,910,832	EA	
8	8	PAOZZ	5310-00-582-5965	MS35338-44	96906	.WASHER LOCK FOR 1-4 SCREW SIZE DOOR LATCH178,910,832	EA	
28	9	PAGZZ	5305-00-993-2738	MS35207-280	96906	SCREW MACHINE 1-4 28UNF2AX5-8 IN DOOR LATCH178,910,832	EA	
28	10	KFOZZ		10939501	19207	.STOP DOOR LATCH LH	EA	
8	10	KFOZZ	PART OF THE	10939502	19207	.STOP DOOR LATCH RH	EA	
8	11	KFOZZ	o di la la la	10921849	19207	.SUPPORT DOOR HARDTOP178,910,832	EA	
8.	12	KFOZZ		10921848	19207	.PAD DOOR HARDTOP	EA	
8	13	PAOZZ	5305-00-052-6921	MS 24629-57	96906	.SCREW, TAPPING DOOR LATCH178,910,832	EA	
8	14	KFOZZ		10921834	19207	.SPRING DOOR LATCH HARDTOP178,910,832	EA	
28	15	KFOZZ		13921829	19207	.STOP DOOR LATCH HARDTOP178,910,832	EA	
			7 7					
		l r						
		1 8						
						275		

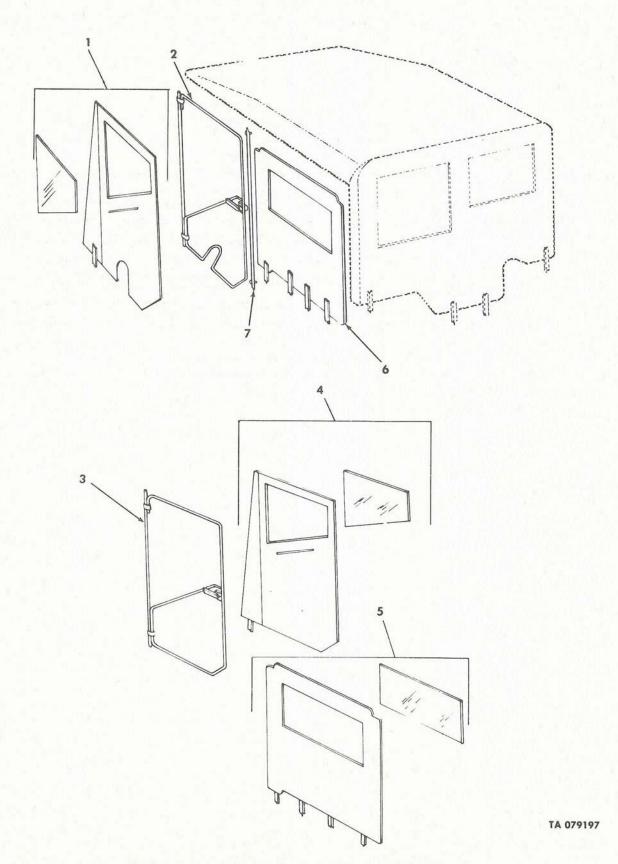


Figure 129. Door and Side Curtain Kit (M151, M151A1, and M151A2).

(1)		(2)	(3)	(4)	(5)	TM9-2320-218-20P	(7)	(8
	ATION (b)		FEDERAL			DESCRIPTION		QT
a) IG	(b)	SMR	STOCK	PART				IN II
0.	NO.	CODE	NUMBER	NUMBER	FSCM	USABLE ON CODE	U/M	UN
				0		GROUP 3307 CONTINUED		
29	1	PAOZF	2540-00-578-3083	7345100	19207	.CURTAIN VEHICULAR DOOR LH COTTON, DPTIONAL WITH 11630506	EA	
29	2	PAOZZ	2510-00-789-0067	7221242	19207	NYLON	E A	
29	3		2510-00-789-0068		19207	.DOOR ASSEMBLY FRAME LH	EA	
29		PAOFF	2540-00-472-1669		19207	CURTAIN, VEHICULAR DOOR, RIGHT, NYLON, OPTIONAL WITH DOOR	EA	
29	4	PAOFF	2540-00-678-3082	73.45.00.7	19207	7345097	EA	
29		PAOZF	2540-00-678-3084		19207	-CURTAIN VEHICULAR DOOR RH COTTON	EA	
9		PAOFF	2540-00-415-6285	NAME AND ADDRESS OF THE PARTY OF	19207	CURTAIN, VEHICULAR SIDE, RIGHT, NYLON, OPTIONAL WITH CURTAIN	EA	
						COTTON 2540-00-678-3084178,910,832		
29	6		2540-00-578-5362 2540-00-491-9624		19207	CURTAIN VEHICULAR SIDE LH COTTON	EA	
	3	PAULL	2,70 00 471-3024	11030431-1	1 7201	COTTON 2540-00-678-5362	LA	
9	7	PAOZZ	4010-00-484-3353	7331315	19207	RING AND CHAIN DOOR AND SIDE CURTAIN ROD178,910,832	EA	
					La fo			
					-			
	- 4		1 3 22 13					
	-51						H	
			0 10 11					
			I was all Miles					
				1 T				
			V	Lan II				
			Y III P					
						277		

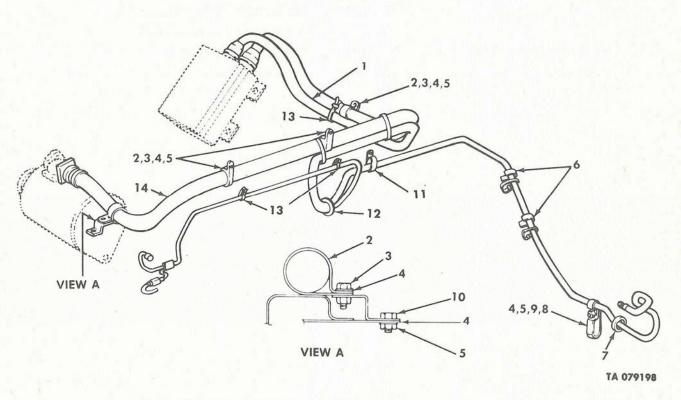


Figure 130. Electrical Cables — 100 Amp Generator (Alternator Kit).

(1)		SÉCTION (2)	(3)	(4)	(5)	(6)	(7)	3)
B)	(b)	SMR	FEDERAL STOCK	PART		DESCRIPTION		Q1 IN
0.	NO.	CODE	NUMBER	NUMBER	FSCM	USABLE ON CODE	U/M	
-						GROUP 3307 CONTINUED		
30	1	PAOZZ	2590-00-157-3127	11644836	19207	WIRING HARNESS REGULATOR TO BATTERY	EA	
30	2	PAOZZ	5340-00-865-7404	MS9025-20	96906	CLAMP LODP CABLE RETAINING	EA	
30	3	PAOZZ	5305-00-068-0501	MS 90725-5	96906	SCREW CAP HEXAGON 1-4 20UNC2AX5-8 IN TO ATTACH CABLE CLAMPS.	EA	
30	4	PAOZZ	5310-00-550-1130	MS35333-40	96906	WASHER LOCK 1-4 SCREW SIZE BRACKET TOPANEL, 1, CABLE CLAMPS, 5.	EA	
30	5	PAOZZ	5310-00-761-6882	MS 51 96 7-2	96906	NUT PLAIN HEXAGON CABLE CLAMP, 4, BRACKET TO PANEL, 1	EA	
30	6	PAOZZ	5975-00-899-4606	MS3367-2-0	96906	STRAP TIEDOWN CABLE ASSEMBLIES	EA	
30	7	PAOZZ	5325-00-276-6100	MS35489-14	96906	GROMMET RUBBER BATTERY CABLE	EA	
30	8	PAOZZ	5305-00-993-2463	MS 35207-279	96906	SCREW MACHINE 1-4 28UNF2AX1-2 IN TO ATTACH BATTERY CABLE CLAMP	EΑ	
30	9	PAGZZ	5340-00-984-8540	MS21333-102	96906	CLAMP LOOP TO ATTACH BATTERY CABLE	EA	
30	10	PAOZZ	5305-00-068-0500	MS90725-3	96906	SCREW CAP HEXAGON HEAD 1/4-20UNC-2A X 1/2 IN LG TO ATTACH BRACKET TO PANEL	EA	
30	11	PAOZZ	5340-00-106-0617	7728831	19207	CLAMP LOOP BATTERY CABLE 100 AMP	EA	
30	100	PAOZZ	5325-00-276-6091		96906	GROMMET RUBBER BATTERY CABLE	EA	
30	13	PAOZZ	5975-00-984-6582	MS3367-1-0	96906	STRAP, TIEDOWN TO ATTACH CABLES	EA	
30	14	PAOZZ	2590-00-157-3126	11644837	19207	LEAD AND CONDUIT REGULATOR TO ALTERNATOR	EA	
		724						
							1	

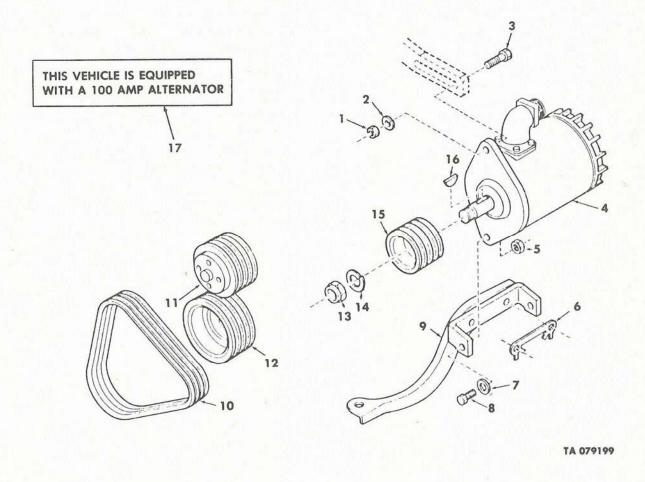


Figure 131. 100 Amp Generator (Alternator) and Related Parts.

(1)		(2)	(3)	(4)	(5)	(6)	(7)	(
(a)	(b)		FEDERAL		1	DESCRIPTION		C II
IG IO.	NO.	CODE	STOCK NUMBER	PART NUMBER	FSCM	USABLE ON CODE	U/M	
						GROUP 3307 CONTINUED		
31	1	PAOZZ	5310-20-732-0558	MS51967-8	96906	NUT PLAIN HEXAGON 3-8 16UNC2B TO ATTACH ALTERNATOR TO ARM	EA	
31	2	PADZZ	5310-00-913-3365	10884982	19207	WASHER FLAT TO ATTACH ALTERNATOR TO ARM	EA	
31	3	PAOZZ	5305-00-725-2317	MS 90728-64	96906	SCREW CAP HEXAGON 3-8 16UNC2AX1 1-2 IN TO ATTACH ALTERNATOR TO ARM	EA	
31	4	PAOFF	2920-00-413-4337	10947517-1	19207	GENERATOR ENGINE AC 100 AMP	EA	
31	4	PAOFF	2920-00-167-8549	11640180	19207	GENERATOR ENGINE AC 180 AMP	EA	
31	5	PAOZZ	5310-00-088-0552	MS21044N7	96906	NUT SELF LOCKING 7-16 20UNJF3B TO ATTACH ALTERNATOR TO MTG BRACKET	EA	
31	6	PACZZ	5340-00-819-7036	10885522	18876	LOCKING PLATE NUT TO ATTACH ALTERNATOR TO MOUNTING BRACKET	EA	
31	7	PAOZZ	5310-00-984-1259	10885110	19207	WASHER FLAT TO ATTACH ALTERNATOR TO MOUNTING BRACKET	EA	
31	8	PAOZZ	5305-00-709-8540	MS90727-90	96906	SCREW, CAP, HEXAGON	EA	
31	9	PAOZZ	2920-00-165-4018	11644844	19207	BRACKET ALTERNATOR MOUNTING	EA	
31	10	PAOZZ	3030-00-832-5671	11599020-1	19207	BELTS V MATCHED SET 100 AMP ALTERNATOR	SE	
31	11	PADZZ	3020-00-832-5660	11599021	19207	PULLEY GROOVE WATER PUMP	EA	
31	12	PAOZZ	3020-00-832-5659		19207	PULLEY GRODVE CRANKSHAFT	EA	
31	13	PAUZZ	5310-00-939-0783	MS21083N12	96906	NUT SELF LOCKING 3-4 16UNJF3B GENERATOR PULLEY	EA	
31	14	PAOZZ	5310-00-584-7799	MS15795-822	96906	WASHER FLAT FOR 13-16 SCREW SIZE TO ATTACH PULLEY TO ALTERNATOR	EA	
31	15	PAOZZ	3020-00-181-2877	11644838	19207	PULLEY GROOVED: 100 AMP ALTERNATOR	EA	
31	16	PAOZZ	5315-00-012-4553	MS35756-17	96906	KEY WOODRUFF PULLEY TO ALTERNATOR	EA	
	Ty.							
	100							
					1.77			
					4118			
			100					
				Telm Egy				
	1							
			IN IV			내내 [전 [시] [2] 이 [2] [2] [2] [2] [2] [2] [2] [2] [2] [2]		
			K h					
								1

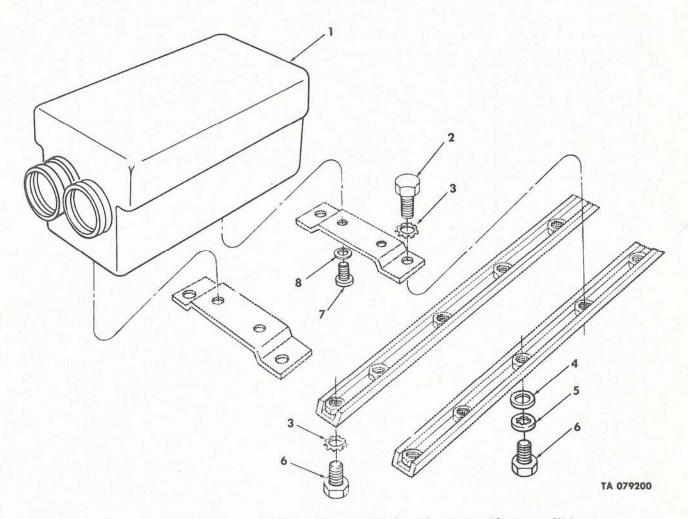


Figure 132. Regulator and Related Parts (100 Amp Generator-Alternator Kit).

(1)		SECTION (2)	[3]	(4)	(5)	TM9-2320-218-20P	(7)	(8)
	ATION	1-1				DESCRIPTION		QT
iG IO.	(b) ITEM NO.	SMR CODE	FEDERAL STOCK NUMBER	PART NUMBER	FSCM	USABLE ON CODE	U/M	IN
		1				OWNER OF THE PROPERTY OF THE P		
H						GROUP 3307 CONTINUED		
32	1	PAOFF	2920-00-900-7993	10947439	19207	REGULATOR VOLTAGE	EA	
32	1	PAOZZ	2920-00-167-8548	11640367	19207	REGULATOR 180 AMP SYSTEM	EA	
32	1	PAOZZ	5961-00-927-9393	COOLLILOCA	35510	RECTIFIER 180 AMP SYSTEM178,910,B32	EA	
32	2	PAOZZ	5306-00-225-8494	MS90725-29	96906	SCREW CAP HEXAGON 5-16 18UNC2AX1-2 IN TO ATTACH REGULATOR BRACKET TO MTG BRACKET	EA	
32	3	PAOZZ	5310-00-889-2527	MS45904-72	96906	WASHER LOCK INTERNAL AND EXTERNAL TOOTH, TO ATTACH REGULATOR BRACKETS TO MOUNTING BRACKET (4) TO ATTACH MOUNTING BRAKET TO PANEL(1)	EA	
32	4	PAGZZ	5310-00-407-9566	MS35338-45	96906	WASHER LOCK FOR 5-16 SCREW SIZE TO ATTACH REGULATOR MTG BRACKET TO PANEL	EA	
32	5	PAOZZ	5310-00-087-7493	MS27183-13	96906	WASHER FLAT 5-16 SCREW SIZE TO ATTACH REGULATOR MOUNTING BRACKET TO PANEL	EA	
32	6	PAOZZ	5306-00-225-8496	MS90725-31	96906	BOLT MACHINE 5-16 18UNC2AX5-8 IN TO ATTACH REGULATOR MTG BRACKET TO PANEL	EA	
32	7	PAOZZ	5305-00-989-7434	MS35207-263	96906	SCREW MACHINE 10 32UNF2AX1-2 IN TO ATTACH REGULATOR BRACKET TO REGULATOR.	EA	
32	8	PADZZ	5310-00-596-7691	MS35335-32	96906	WASHER LOCK FOR 10 SCREW SIZE TO ATTACH REGULATOR BRACKET TO REGULATOR	EA	,
		- 1		WAR HEALT				
ij								
			21 2					
		2.77						
		o aris						
								4
					1			
		1000						
	6		I Day I Day Je					
		177	7 W = 1 1 3 1					
			Des La 1					
	. 11	- 3				283	1	

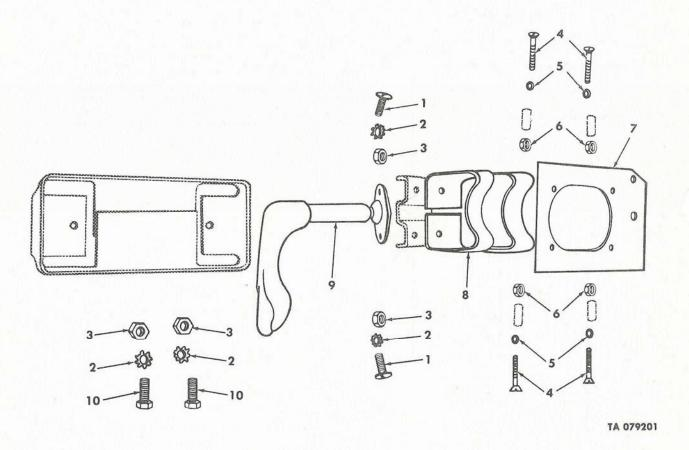


Figure 133. M16/14 Rifle Mounting Kit.

(1)	(2)	(3)	(4)	(5)	(6)	(7)	(8
ISTRATION	(2)	(3)	(4)	(0)	DESCRIPTION	1	QT
(b) G ITEM D. NO.	SMR CODE	FEDERAL STOCK NUMBER	PART NUMBER	FSCM	USABLE ON CODE	U/M	IN
	0002						
33 1	PAOZZ	5305-00-993-2457	MS 35207-284	96906	GROUP 3307 CONTINUED  SCREW MACHINE 1-4 28UNF2AX1 1-4 IN. TO ATTACH CATCH ASSEMBLY	EA	
		5010 00 000 070/	uc26225 22	04004	.WASHER LOCK ATTACH CATCH ASSEMBLY, 2, MOUNTING SUPPORT, 2	EA	
	PAOZZ	5310-00-209-0786 5310-00-768-0319	Section of the sectio	96906	NUT PLATH HEXAGON 1-4 28UNF2B TO ATTACH CATCH ASSEMBLY 2 TO	EA	
	PAOZZ	5305-00-995-3441		96906	SCREW MACHINE NO. 10 32UNF2AX1 1-2 IN. TO ATTACH	EA	
					REINFORCEMENT TO COML PANEL		
33 5	PAOZZ	5310-00-576-5752	MS35333-39	96906	.WASHER LOCK FOR NO.10 SCREW SIZE TO ATTACH REINFORCEMENT TO COML PANEL	EA	
33 6	PAOZZ	5310-00-934-9751	MS 3565 0-302	96906	NUT PLAIN HEXAGON NO.10 32UNF2B TO ATTACH REINFORCEMENT TO COWL PANEL	EA	
33 7	PAOZZ	2510-00-177-8083	8712410	19207	.REINFORCEMENT PANEL COWL	EA	
33 8	PAOZZ	1450-00-455-5899	11630581	19207	.BRACKET CATCH MOUNTING178,910,911,831,832	EA	
33 1	PAOZZ	2540-00-455-5903	10939520	18876	.CATCH ASSEMBLY RIFLE	EA	
33 10	PAOZZ	5305-00-068-0505	MS90726-5	96906	SCREW CAP HEXAGON 1-4 28UNF2AX5-8 IN. TO ATTACH MOUNTING SUPPORT	EA	
	2	2540-00-857-0782	5703300	19207	PARTS KIT DOOR HARDTOP	EA EA EA EA EA	
	3 5 5 6 7 7 8 8 8 8	2540-00-857-0781	5702259	19207	PARTS KIT DOOR HARDTOP	EA EA EA EA EA EA	
29 29 29 29 29 29 29 29 29	3	2590-00-788-6262	10950781	19207	KIT DOOR AND SIDE	EA EA EA EA EA	

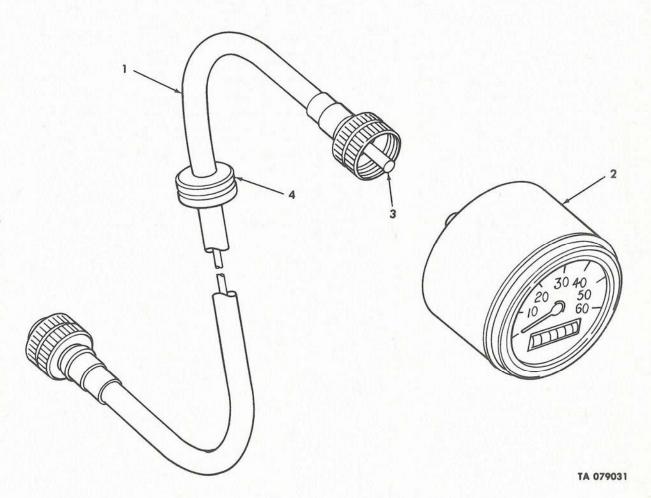


Figure 134. Speedometer and Related Parts.

(1)		(2)	(3)	(4)	(5)	TM9-2320-218-20P	(7)	(8)
a) G	(b) ITEM	SMR	FEDERAL STOCK	PART		DESCRIPTION		QT'
0.	NO.	CODE	NUMBER	NUMBER	FSCM	USABLE ON CODE	U/M	UNI
1						GROUP 4701 SPEEDDMETER AND RELATED PARTS		
34	1	PAOZZ	6680-00-973-4187	8712351	19207	SHAFT ASSEMBLY SPEEDOMETER	EA	
34	2	PAOZZ	6680-00-933-3599	MS39021-2	96906	SPEEDOMETER	EA	
34	100	PAOZZ	THE REPORT OF THE PARTY OF THE		19207	CORE FLEXIBLE SPEEDOMETER CABLE FOR FIELD SERVICE ONLY	EA	
34	4	PAOZZ	5325-00-276-6343	MS35489-23	96906	GROMMET RUBBER SPEEDOMETER CABLE	EA	
					1,00			
	61							
			10 Ch (be)			287		

THIS PAGE INTENTIONALLY LEFT BLANK

(1)	1	ECTION (2)	(3)	(4)	(5)	(6)	(7)	(
USTRA	TION	1-1	(5)	37	10,	DESCRIPTION	1.7	0
a)	(b)	WHO THE SAME	FEDERAL			DESCRIPTION		1
0.	NO.	CODE	STOCK NUMBER	PART NUMBER	FSCM	USABLE ON CODE	U/M	U
						GROUP 9501 BULK MATERIAL		
LK		PAOZZ	4720-00-006-4007	11588723-2	19207	HOSE RUBBER TYPE 6 GRADE B CLASS 2 0-62ID	FT	
K		PADZZ	4720-00-150-6088	8754585	19207	HOSE RUBBER GRADE SC515A1B1C1F2 0.156 IN ID	IN	
K		PAGZZ	5975-00-177-1930		19207	TUBING FLEXIBLE 0.3125 ID	IN	
K		PAOZZ	4720-00-182-9121	11639682	19207	HOSE, RUBBER	FT	
K		PAOZZ	4710-00-277-5524	7036787	19207	TUBING COPPER .188 OD X .030 WALL THK	EA	
K		PAOZZ	4710-00-277-5525	7704051	19207	TUBING, COPPER 1-4 IN OD 0.035 THICK WALL	IN	
K		PAOZZ	4710-00-277-5526	8689207	19207	TUBING COPPER 0.313 OD X 0.032 WALL THK	IN	
K		PAOZZ	4720-00-356-8351	11644861	19207	HOSE RUBBER	IN	
LK		PAOZZ	4720-00-403-0875	148-14593-4	14798	HOSE RUBBER TYPE 1,0.328 ID	FT	
K		PAOZZ	4720-00-629-3238	MILH13444TYPE1	81349	HOSE+RUBBER	FT	
K		PAOZZ	4720-00-678-9039	7986299	19207	HOSE, A IR DUCT	FT	
K		PAOZZ	4720-00-678-9040	7986297	19207	HOSE, DUCT	FT	
K		XDOZZ		7345301	19207	RUBBER WEATHERSTRIP	IN	
.ĸ		PAOZZ	9390-00-783-8181	7535885	19207	RUBBER WEATHERSTRIP LH DOOR LOWER REAR HARDTOP	EA	
K		PAOZZ	4720-00-786-9232	7986298	19207	HOSE AIR DUCT 2IDX4 1-2IN	EA	
K		PAOZZ	9320-00-810-0999	7345300	19207	RUBBER STRIP WEATHERSTRIP, SOLID FLAT	FT	
LK		PAOZZ	9320-00-810-1001	7345299	19207	RUBBER STRIP WEATHERSTRIP FLAT	FT	
.K		PADZZ	9390-00-810-4157	7345304	19207	RUBBER WEATHERSTRIP, SPECIAL SHAPED SECTION	FT	
_K		PAOZZ	9320-00-935-6184	7345298	19207	RUBBER WEATHERSTRIP	IN	
			1 110000					
			The state of the s				1 . 2	
			Market Mark	viji i Ne vila				
					11=4			
			0.00					
- 1							1	1

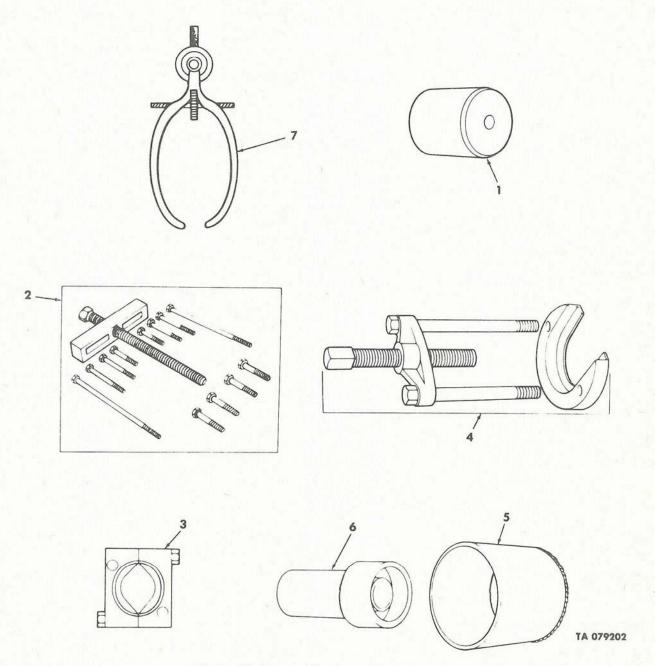


Figure 135. Special Tools and Equipment.

(1)		(2)	(3)	(4)	(5)	TH9-2320-218-20P	(7)	(8)
a)	(b)	0140	FEDERAL	0.07		DESCRIPTION		QT IN
o.	NO.	CODE	STOCK NUMBER	PART NUMBER	FSCM	USABLE ON CODE	U/M	UN
			- V			GROUP 2604 SPECIAL TOOLS		
35	1	PEOHZ	5120-00-627-7162	7345227	19207	PROTECTOR BLOCK, PULLER WHEEL BEARING REPLACEMENT USED WITH PULLER 5120006277161	EA	
35	. 2	PEOHZ	5120-00-707-6223	7076223	19207	PULLER WATER PUMP TO RENDVE CRANKSHAFT GEAR CAMSHAFT GEAR DR	EA	
35	3	PEOHZ	5120-00-567-2492	8712416	19207	WEDGE ASSEMBLY, BEARING PULLER USED WITH PULLER 5120006277161 TO REMOVE WHEEL SPINDLE BEARING	EA	
35	4	PEOHZ	5120-00-627-7161	7345234	19207	PULLER MECHANICAL TO REMOVE TRANSMISSION OUTPUT SHAFT BEARING-USE WITH JAW 7345235- AND WHEEL SPINDLE BEARING-USE WITH WEDGE ASSY 8712416	EA	
35	5	PEOHZ	5120-30-795-0152	79 50 152	19207	REPLACER DIL SEAL FRONT AND REAR WHEEL SEAL RETAINERS OR DIFFERENTIAL SEAL RETAINERS	EA	
35	6		5120-00-627-7181		19207	DRIVER BEARING AND SUSPENSION ARM BUSHING, FRONT	EA	
35	7	PEOHH	5120-00-229-3048	GGGC95	81348	CALIPER, TYPE 2 OUTSIDE, FIRM JOINT TYPE, BALL JOINT SOCKET ASSEMBLY WEAR TOLERANCE	EA	
35 35 35 35 35	1 3 4 5	PEOZZ	5180-00-627-7048	7365053	19207	TOOL SET,SPECIAL 2ND ECHELON SET A	EA EA EA EA	
35 35 35 35 35 35 35 35 35 35	1234567		5180-00-627-7049	7365054	19207	TOOL, SET SPECIAL 2ND ECHELON SET B PROTECTOR PULLER WEDGE PULLER REPLACER DRIVER CALIPER	EA EA EA EA EA EA	
35								
					- 1.7/5			
					0 188		III.	
			A 40 F 10					
	0=					291		

THIS PAGE INTENTIONALLY LEFT BLANK

## **SECTION IV. National Stock Number and Part Number Index**

National Stock Number Cross Referenced to Figure and Item Number

National stock No.	Figure No.	Item No.	National stock No.	Figure No.	Item No.
5305-00-001-8153	104	8	1660-00-025-3493	112	2
2540-00-003-1019	96	5	5925-00-026-4767	36	21
2540-00-003-1020	96	5	5925-00-026-4767	118	23
2540-00-003-3112	96	6	4820-00-026-8473	120	2
2540-00-003-8346	105	15	8010-00-027-8378	101	2
2540-00-003-8351	96	11	6150-00-039-8256	110	5
2540-00-003-8351	96	1	2540-00-039-8258	110	12
		27		21	33
4720-00-005-5008	19		5305-00-042-0463		
5330-00-005-6073	22	4	5305-00-042-0475	19	7
2540-00-005-7693	111	1	5305-00-042-3437	21	17
2540-00-006-1649	96	3	5305-00-042-3477	32	8
2540-00-006-1650	96	17	5305-00-042-3477	68	33
4730-00-006-4005	20	24	5305-00-042-3545	50	12
4730-00-006-4005	21	27	5305-00-042-3545	102	20
4720-00-006-4007	BULK		5306-00-042-4208	4	1
4820-00-006-7468	105	12	5306-00-042-4208	15	19
5305-00-006-8410	86	16	5306-00-042-4208	16	14
5305-00-007-3023	86	14	5306-00-042-4208	51	17
1730-00-007-4601	15	12	5306-00-042-4208	52	19
1730-00-007-4601	16	11	5306-00-042-4208	53	19
5330-00-007-6151	113	13	5305-00-042-4209	27	3
5340-00-007-6195	9	7	5305-00-042-4505	13	3
				67	28
5340-00-008-5831	86	21	5305-00-042-4633		
5310-00-009-7682	126	20	5305-00-042-4635	20	13
5315-00-010-3496	89	2	5305-00-042-4635	27	17
4730-00-011-8831	34	26	5305-00-042-4635	67	17
5315-00-011-9120	61	24	5306-00-042-5379	87	1
5315-00-011-9120	63	24	5306-00-042-5389	87	5
5315-00-011-9120	128	5	5305-00-042-5575	112	17
5315-00-012-0123	80	8	5305-00-042-5592	69	27
5306-00-012-0231	26	12	5306-00-042-5623	26	22
5315-00-012-4553	153	17	5306-00-042-5623	69	33
4730-00-013-7397	102	13	5306-00-042-5623	70	34
4730-00-013-7398	21	7	5306-00-042-5623	85	2
4730-00-014-2427	8		5306-00-042-5826	32	3
4730-00-014-2427	19	3	5306-00-042-5827	19	4
4730-00-014-2427	21	10	5306-00-042-5848	13	5
4730-00-014-2421	9	14	5306-00-042-5848	22	8
	19	21	2510-00-043-3742	87	۰
4730-00-014-2431					11
4730-00-014-2431	21	16	4730-00-043-3750	112	11
4730-00-014-2432	9	5	5305-00-044-4162	86	20
4730-00-014-2432	102	9	4730-00-044-4577	18	14
4730-00-014-3343	8	2	4730-00-044-4577	19	. 15
4720-00-014-7063	114	5	4730-00-044-4683	7	8
4720-00-014-7064	115	2	4730-00-044-4688	7	9
5307-00-017-8453	12	6	6240-00-044-6914	43	14
5307-00-017-8453	31	2	6240-00-044-6914	45	4
5306-00-017-8785	24	4	6240-00-044-6914	46	4
5306-00-018-7527	84	11	6240-00-044-6914	47	4
6240-00-019-0877	44	14	5305-00-045-1988	61	33
6240-00-019-0877	45	5	5305-00-045-3183	115	10
6240-00-019-0877	46	3	5310-00-045-3296	34	19
6240-00-019-0877	47	5	5310-00-045-3296	91	20
	13	16	5310-00-045-3296	127	18
5305-00-019-1245	A STATE OF THE PERSON NAMED IN			36	1
5305-00-019-1676	4	5	5310-00-045-3299	25538	1
5305-00-019-1676	64	15	5310-00-045-3299	38	3
5305-00-019-1677	26	9	5310-00-045-3299	46	12
5305-00-019-1677	85	12	5310-00-045-4007	34	38
6240-00-019-3093	45	3	5310-00-045-4007	88	3
6240-00-019-3093	47	3	5306-00-050-0346	2	1
5305-00-022-8358	21	12	2540-00-050-0810	103	4
5305-00-022-8358	102	22	2540-00-050-0813	103	5

Manufacturers Part Number Cross Referenced to Figure and Item Number - Continued

National stock No.	Figure No.	Item No.	National stock No.	Figure No.	Item No.
5305-00-050-1076	77	6	5305-00-071-1766	26	20
5310-00-050-3622	104	10	5305-00-071-2240	116	4
4730-00-050-4203	59	2	5305-00-071-2241	109	6
4730-00-050-4203	61	6	5305-00-071-2242	112	7
4730-00-050-4203	63	6	2530-00-073-5364	61	23
4730-00-050-4203	78	6	2530-00-073-5364	63	23
2540-00-051-3840	108			4.000	
		1	5310-00-080-6004	12	11
2540-00-051-3841	115	11	5310-00-080-6004	64	2
2540-00-051-3842	116	10	5310-00-080-6004	69	23
5305-00-052-6921	127	15	5310-00-080-6004	70	23
5305-00-052-6921	128	13	4720-00-080-8586	BULK	
5330-00-054-6880	34	4	5310-00-080-9786	40	11
6140-00-057-2553	50	20	5340-00-080-9853	115	15
5340-00-057-2891	19	8	5310-00-081-4219	14	3
5340-00-057-2904	55	8	5310-00-081-4219	25	6
5999-00-057-2929	56	5	5310-00-081-4219	30	3
5340-00-057-3037	109	18			
			5310-00-081-4219	94	7
5310-00-057-7080	83	15	5310-00-081-4219	105	9
5305-00-057-9611	110	18	5310-00-081-4219	106	3
5305-00-058-2088	115	14	5310-00-081-4219	124	7
5305-00-058-2099	118	2	5310-00-081-4219	126	17
5305-00-058-2099	122	9	5310-00-081-4219	127	14
5305-00-058-2101	115	18	5310-00-087-4652	88	15
5306-00-058-3708	50	4	5310-00-087-4652	92	5
2640-00-060-3550	74	6	5340-00-087-4662	120	9
5310-00-061-1258	42	11	5310-00-087-7493	26	7
5310-00-061-1258	45				
		6	5310-00-087-7493	84	10
5310-00-061-1258	47	6	5310-00-087-7493	96	15
5310-00-062-4954	83	8	5310-00-087-7493	132	5
2590-00-062-9840	49		5310-00-088-0552	29	6
2930-00-064-5979	26	1	5310-00-088-0552	77	9
2990-00-064-6312	25	14	5310-00-088-0552	80	12
2540-00-064-6587	97	1	5310-00-088-0552	92	7
5305-00-067-9907	115	1	5310-00-088-0552	131	5
5305-00-067-9907	119	2	5310-00-088-1251	84	5
5305-00-068-0498	121	11	5310-00-088-1251	116	17
5305-00-068-0500	54	8	5340-00-088-1254	51	11
5305-00-068-0500	21	12	5340-00-088-1254	52	13
5305-00-068-0500	115	9	5340-00-088-1255	51	18
5305-00-068-0500	116	20	5340-00-088-1255	52	20
5305-00-068-0501	68	18	5340-00-088-1255	53	16
5305-00-068-0501	70	36	5325-00-088-6147	41	8
5305-00-068-0501	105	4	5325-00-088-6147	42	9
5305-00-068-0501	112	13	5340-00-088-6655	102	15
5305-00-068-0501	113	1	4730-00-088-8665	2	5
5305-00-068-0501	116	14	5365-00-090-5426	56	9
5305-00-068-0501	122	15			
			5340-00-093-5789	86	2
5305-00-068-0501	126	12	2590-00-104-4573	50	18
5305-00-068-0501	130	3	5340-00-106-0617	54	12
5305-00-068-0502	52	23	5340-00-106-0617	55	16
5305-00-068-0502	84	2	5340-00-106-0617	109	10
5305-00-068-0502	104	12	5340-00-106-0617	152	12
5305-00-068-0502	113	12	2510-00-119-0846	71	25
5305-00-068-0502	121	5	5340-00-119-3900	36	6
5305-00-068-0502	32	4	5325-00-124-1396	18	18
5305-00-068-0505	39	1	5325-00-124-1396	20	17
				0.50304	
5305-00-068-0505	68	22	5325-00-124-1396	21	19
5305-00-068-0505	133	10	5340-00-125-3911	60	14
5305-00-068-0506	THE RESERVE OF THE PERSON OF T		5340-00-125-3911	62	13
5305-00-068-0506	in the		2530-00-125-8721	57	5
5305-00-068-0506	88	14	2530-00-125-8721	64	8
5305-00-068-7837	67	16	2520-00-125-8731	68	19
5305-00-068-7837	68	17	2520-00-125-8731	69	34
	77	6	11.	70	35

Manufacturers Part Number Cross Referenced to Figure and Item Number — Continued

National stock No.	Figure No.	Item No.	National stock No.	Figure No.	Item No.
5340-00-126-3841	102	21	2530-00-157-3335	63	
5310-00-126-3842	76	3	5340-00-158-1433	91	1
5930-00-130-5349	38	7	5340-00-158-1433	91	1
5325-00-131-6197	85	9	5310-00-159-1577	97	5
2510-00-132-0919	97	6	5330-00-159-3263	13	1
3120-00-133-6561	104	17	2910-00-162-1985	19	17
2530-00-135-8973	66	2	6230-00-165-4017	22	7
2530-00-136-1185	64	14	2920-00-165-4018	131	9
2920-00-136-8898	29	2	2540-00-165-4029	97	2
5310-00-143-6272	100	2	2540-00-165-4030	98	11
5330-00-143-7002	36	8	2540-00-165-4041	85	14
	86	19	2540-00-165-4041	86	9
5330-00-143-8710	7.66	18	9330-00-165-6006	54	11
4720-00-143-9368	9			55	13
4720-00-144-5447	16	5	9330-00-165-6006		
4720-00-144-5455	16	13	5330-00-165-6007	55	5
5305-00-144-9929	97	7	5305-00-165-8125	97	3
5305-00-145-0616	61	26	5310-00-167-0721	14	4
4720-00-150-6088	BULK		5310-00-167-0721	70	10
4720-00-150-6088	9	16	5310-00-167-0721	106	4
4730-00-150-6118	105	5	5310-00-167-0721	121	7
2920-00-150-7320	33	15	5310-00-167-0721	122	11
2920-00-150-7480	34	25	5310-00-167-0721	122	12
2540-00-150-7503	36	10	2920-00-167-8548	132	1
2590-00-150-7504	54	10	2920-00-167-8549	131	4
2590-00-150-7506	52	9	4710-00-168-2076	9	. 13
6140-00-150-7507	50	21	4710-00-168-2076	15	5
2930-00-150-7508	26	21	5310-00-168-2941	57 *	7
2940-00-150-7518	15	1	5310-00-168-2941	64	10
2940-00-150-7518	16	î	5306-00-168-3061	92	3
2940-00-150-7524	17	î	5306-00-168-3066	83	14
2940-00-150-7529	17	4	5340-00-168-7111	85	8
2940-00-150-7541	17	3	5340-00-168-7111	86	8
	51	7	5340-00-168-7112	92	6
2590-00-150-7621	51	5	5360-00-168-7163	34	16
2590-00-150-7684				34	33
2590-00-150-7684	52	6	5360-00-168-7164	54	3
2590-00-150-7684	53	5	5325-00-168-7173		3
2530-00-150-7832	74	2	5325-00-168-7173	55	3
2530-00-150-7834	65	8	5365-00-168-7176	51	
2530-00-150-7847	69	3	5365-00-168-7176	52	5
2510-00-150-7848	72	13	5365-00-168-7176	53	4
2530-00-150-7849	72	13	5340-00-168-7178	50	15
2530-00-150-7852	61	16	5340-00-168-7178	51	2
2530-00-150-7852	71	17	5340-00-168-7178	52	4
5365-00-150-7853	64	19	5340-00-168-7179	40	8
2530-00-150-7854	72	16	5340-00-168-7179	52	3
2530-00-150-7915	64	18	5340-00-168-7179	53	22
2530-00-150-7916	64	6	5340-00-168-7233	84	9
5330-00-151-3843	17	2	5365-00-168-7277	71	26
5330-00-151-4056	61	8	5365-00-168-9746	83	9
5330-00-151-4056	63	8	2510-00-168-9829	85	13
5306-00-151-5746	69	28	2590-00-169-2890	53	7
5306-00-151-5746	70	27	2590-00-169-2891	55	12
5340-00-151-6977	102	7	2990-00-169-2892	25	12
2920-00-152-2264	34		2990-00-169-2893	25	17
	34		4710-00-171-0509	112	16
2920-00-152-2265		0	4820-00-174-0340	26	17
4820-00-155-8276	19	9			5
6240-00-155-8714	110	3	5306-00-174-4312	61	5
2530-00-156-9422	61	16	5306-00-174-4312	63	1 22.70
2530-00-156-9422	71	17	2910-00-174-7676	19	14
2910-00-157-0651	19	26	5325-00-174-9038	52	1
2590-00-157-3126	130	14	5325-00-174-9038	53	1
2590-00-157-3127	130	1	5360-00-176-0445	. 73	7
2530-00-157-3335	61		5360-00-176-0445	82	5

Manufacturers Part Number Cross Referenced to Figure and Item Number — Continued

National stock No.	Figure No.	Item No.	National stock No.	Figure No.	Item No.
5340-00-176-0450	73	8	2920-00-177-7804	29	10
5340-00-176-0451	84	14	2510-00-177-7871	84	1
5365-00-176-0452	11	16	2510-00-177-7872	85	3
9905-00-176-0480	107	1	2805-00-177-7880	2	3
9905-00-176-0481	107	î	2530-00-177-7959	69	22
9905-00-176-0482	107	4	2530-00-177-7959	70	22
9905-00-176-0483	107	1	2530-00-177-7977	69	14
9905-00-176-0484	107	1	2530-00-177-7977	70	1000000
9905-00-176-0484	137.5500	7		1000	13
9905-00-176-0485	100	9	5315-00-177-7980	64	17
9390-00-176-0486	101	5	3040-00-177-7983	65	3
	101	1	2510-00-177-8083	133	7
9905-00-176-0485	100	9	5340-00-177-8114	85	5
9390-00-176-0486	101	1	5340-00-177-8114	86	4
9905-00-176-0559	107	4	2520-00-177-8237	11	13
5340-00-176-0935	11	19	2510-00-177-9177	42	15
2520-00-176-3331	61		2540-00-177-9181	98	14
2520-00-176-3331	63		3040-00-177-9293	65	6
2520-00-176-3333	61	30	5340-00-178-1378	25	16
2520-00-176-3333	63	29	5340-00-178-1378	113	16
2520-00-176-3334	61	29	5340-00-178-1379	25	11
2520-00-176-3334	63	28	5340-00-178-1379	113	6
2530-00-176-3337	61	19	9905-00-179-3410	110	16
2530-00-176-3337	63	19	6220-00-179-4324	47	10
2530-00-176-3337	66	5	6220-00-179-4325	2000	
2530-00-176-3343	71	10	2920-00-179-4524	45	1
2530-00-176-3344	71			38	6
		18	4730-00-180-6811	19	22
2530-00-176-3349	75	4	9390-00-180-7289	56	17
5310-00-176-6611	124	5	5306-00-181-0933	63	26
5310-00-176-6611	125	3	3020-00-181-2877	131	15
5310-00-176-6612	71	13	4720-00-181-8111	20	8
2910-00-176-8869	14	1	4720-00-181-8111	21	8
2910-00-176-8928	12	14	4720-00-181-8111	27	25
2910-00-176-8928	20	25	5340-00-181-8226	84	3
2910-00-176-8928	21	28	5340-00-182-3726	41	12
2520-00-176-8937	11	18	9905-00-182-5041	101	4
2530-00-176-8941	76	2	9905-00-182-5043	101	3
2530-00-176-8942	75	8	3120-00-182-8471	69	15
2510-00-176-9146	86	1	3120-00-182-8471	70	14
2540-00-176-9376	104	11	4720-00-182-9121		14
2540-00-176-9402	104			BULK	
2540-00-176-9402		6	5305-00-182-9317	80	4
	104	9	5306-00-182-9368	76	1
2540-00-176-9464	104	14	5340-00-182-9615	54	2
2540-00-176-9466	83	18	5340-00-182-9615	55	2
2530-00-176-9468	73	6	5340-00-182-9615	68	11
2530-00-176-9486	68	10	5325-00-184-9846	19	1
1730-00-176-9488	68	4	5325-00-184-9846	68	7
2530-00-176-9491	73	6	5325-00-184-9846	116	15
5310-00-177-1286	11	8	5330-00-185-9927	19	10
5310-00-177-1312	121	1	2940-00-187-4686	16	2
5310-00-177-1329	74	1	5315-00-187-9538	65	4
5310-00-177-1329	81	i	5310-00-194-1483	38	5
315-00-177-1333	104	7	5310-00-197-4508	36	5
5975-00-177-1930	BULK		5365-00-200-7415	34	
5306-00-177-5602	61	25	5305-00-200-7415		13
5306-00-177-5602		25		19	23
	63	25	4730-00-202-6063	19	16
2540-00-177-7235	74	7	5365-00-202-7638	34	1
3315-00-177-7565	34	24	4730-00-202-9039	15	10
2510-00-177-7777	127	5	5340-00-204-9916	21	18
2540-00-177-7778	84	13	9905-00-205-2795	100	1
340-00-177-7779	98	2	5307-00-206-2604	44	15
540-00-177-7781	69	30	5930-00-207-9422	70	39
2540-00-177-7781	70	29	5310-00-209-0786	4	4
2510-00-177-7787	85	. 11	5310-00-209-0786	40	10
5340-00-177-7803	9	. 7	5310-00-209-0786	53	12

Manufacturers Part Number Cross Referenced to Figure and Item Number — Continued

National stock No.	Figure No.	Item No.	National stock No.	Figure No.	Item No.
5310-00-209-0786	56	12	5305-00-225-9092	59	5
5310-00-209-0786	67	15	5306-00-225-9093	89	18
	68	16	2520-00-228-0873	11	9
5310-00-209-0786	10000		5330-00-230-3719	87	7
5310-00-209-0786	104	4		95	6
5310-00-209-0786	113	4	2540-00-234-1172		10
5310-00-209-0786	122	4	2990-00-234-1257	1	
5310-00-209-0786	125	1	2990-00-234-1259	1	3
5310-00-209-0786	133	2	5315-00-238-5663	65	13
5310-00-209-0788	108	4	5310-00-241-6921	41	6
5310-00-209-0788	117	3	2540-00-241-8576	88	1
	1	2	4720-00-244-0895	12	9
5310-00-209-0965		2	5305-00-246-6566	78	5
5310-00-209-0965	60		2540-00-248-1053	95	7
5310-00-209-0965	61	27			3
5310-00-209-0965	62	2	2540-00-248-1071	95	970
5310-00-209-0965	77	3	2540-00-248-1267	77	5
5310-00-209-0965	79	5	2805-00-248-1623	8	5
2910-00-214-2707	23	9	5330-00-248-3844	34	2
	9	12	5330-00-248-3846	34	28
5340-00-214-8225			5310-00-253-1205	29	13
4730-00-221-2136	4	2		89	4
4730-00-221-2136	15	20	5305-00-253-5620		7
4730-00-221-2136	18	13	5120-00-254-2342	135	
4730-00-221-2136	19	19	5310-00-255-4396	29	18
4730-00-221-2136	123	5	5306-00-255-6562	83	6
	2	6	5340-00-256-3460	52	7
4730-00-221-2138	A 1000	4	5340-00-256-3460	54	4
5330-00-222-9036	87		5340-00-256-3460	55	4
5305-00-225-3838	40	9	11		21
5305-00-225-3838	53	11	5306-00-256-5540	69	
5305-00-225-3838	116	1	5306-00-256-5540	70	21
5305-00-225-3839	33	10	4010-00-262-1551	7	2
5305-00-225-3839	118	3	4010-00-262-1551	26	2
		10	4010-00-262-1551	89	3
5306-00-225-8494	122		4730-00-263-2733	15	11
5306-00-225-8494	132	2		16	12
5306-00-225-8496	30	5	4730-00-263-2733		
5306-00-225-8496	70	19	4730-00-263-2752	15	3
5306-00-225-8496	121	9	4730-00-263-2757	9	8
5306-00-225-8496	122	14	5320-00-264-3282	89	6
	132	6	2540-00-264-8812	105	17
5306-00-225-8496	10 -0.00		6240-00-266-9940	36	9
5306-00-225-8497	11	10	5305-00-267-8973	67	21
5306-00-225-8497	85	16			24
5306-00-225-8497	124	3	5305-00-267-8973	68	24
5306-00-225-8497	125	10	5305-00-267-8974	64	4
5306-00-225-8497	126	16	5305-00-269-2802	25	13
5306-00-225-8497	127	7	5305-00-269-2802	125	7
	85	18	5305-00-269-2805	25	21
5306-00-225-8498	1000		5305-00-269-2805	98	7
5306-00-225-8498	86	11		125	13
5306-00-225-8499	126	21	5305-00-269-2805		5
5306-00-225-8500	86	12	5305-00-269-2807	93	0.00
5306-00-225-8500	98	1	5305-00-269-2807	98	3
5306-00-225-8502	14	5	5305-00-269-2813	69	12
	30	1	5305-00-269-2813	75	3
5306-00-225-8502		17	5305-00-269-3208	45	7
5306-00-225-8502	70	0.755	5305-00-269-3208	46	9
5306-00-225-8502	106	5		20020	8
5306-00-225-8503	27	7	5305-00-269-3208	47	
5306-00-225-8506	104	15	5305-00-269-3210	65	14
5306-00-225-8509	70	11	5305-00-269-3211	65	10
5305-00-225-9081	124	4	5305-00-269-3212	33	13
	43	15	5305-00-269-3212	80	9
5305-00-225-9082	0.00		5305-00-269-3212	75	9
5306-00-225-9084	42	17		71	
5306-00-225-9084	44	16	5305-00-269-3242	1555	-
5306-00-225-9084	50	25	5305-00-269-3245	72	9
5306-00-225-9088	18	10	5305-00-269-3247	72	1
5306-00-225-9088	19	11	2610-00-269-7332	74	4
5306-00-225-9089	28	1	5925-00-271-8659	110	4
3 41 ID-11 II - / / 3-9(1)(9	1 /0	. 1			

Manufacturers Part Number Cross Referenced to Figure and Item Number — Continued

National stock No.	Figure No.	Item No.	National stock No.	Figure No.	Item No.
5310-00-275-6635	70	5	5910-00-358-6918	34	32
5325-00-276-4993	110	15	5360-00-358-7826	34	17
5325-00-276-6089	51	1	5325-00-358-7900	34	29
5325-00-276-6091	50	5	6220-00-368-4945	46	7
5325-00-276-6091	53	8	5310-00-393-6685	56	
5325-00-276-6091	54	1	5940-00-399-6676	40	8
5325-00-276-6091	55	1	5365-00-400-7243	59000	1
5325-00-276-6091	130	12	5330-00-401-1508	71	24
5325-00-276-6100	119	14	4720-00-403-0875	104	13
5325-00-276-6100	130	7		BULK	
5325-00-276-6205	119	16	2910-00-405-0216	18	16
5325-00-276-6343	120		4710-00-405-1942	15	8
5325-00-276-6343	134	6	4730-00-406-6782	8	8
4710-00-277-5524	BULK	4	5310-00-407-9566	26	6
4710-00-277-5524			5310-00-407-9566	28	2
	112	12	5310-00-407-9566	30	2
4710-00-277-5524	112	14	5310-00-407-9566	59	6
4710-00-277-5524	112	15	5310-00-407-9566	61	
4710-00-277-5525	BULK		5310-00-407-9566	63	2 2
4710-00-277-5526	BULK		5310-00-407-9566	94	4
4730-00-277-8269	9	17	5310-00-407-9566	126	
1730-00-277-8764	20	20	5310-00-407-9566	127	18
1730-00-277-8764	21	23	5310-00-407-9566		8
1730-00-277-8769	102	12		132	4
5325-00-281-1557	109	11	2590-00-408-4674	24	3
5325-00-281-1557	118		2920-00-409-3994	33	1
340-00-282-7544	68	10	5310-00-410-5754	3	3
310-00-282-8866	34	32	5365-00-410-9797	71	24
3355-00-284-5671		42	2920-00-413-4337	131	4
를 보고 있다면 하는데 보고 있다면 보고 있다면 보고 있다면 하는데 보고 있다.	57	1	2540-00-415-6285	129	5
305-00-285-5275	39	3	5365-00-417-2855	65	12
2920-00-287-9135	33	5	6240-00-419-3185	40	6
2540-00-288-4963	116	24	2805-00-420-9012	6	4
730-00-288-9390	15	4	5340-00-421-7289	67	19
730-00-288-9953	8	4	4730-00-421-9087	70	9
920-00-293-4380	29	21	6220-00-433-5966	43	
910-00-295-9993	21	31	6220-00-433-5966		5
305-00-297-3273	34	43	5340-00-434-8898	44	5
305-00-297-3278	34	41		52	8
330-00-297-6329	36	13	5340-00-434-8898	52	11
330-00-297-7106	46		5340-00-434-8898	53	6
315-00-298-1498	113	14	5365-00-436-4807	71	24
330-00-298-2955		5	6220-00-443-0589	41	9
	127	20	2540-00-451-3735	105	2
210-00-299-5564	36	16	2920-00-451-3903	31	7
935-00-306-2072	34	30	2540-00-455-5830	24	i
590-00-307-8856	. 37	1	1450-00-455-5899	133	8
590-00-308-2781	40	4	2540-00-455-5903	133	9
540-00-318-0159	122	7	6220-00-456-6106	42	10
625-00-321-6365	36	3	4730-00-459-6504		
920-00-324-3686	34	15	5330-00-462-0907	8	6
340-00-331-4771	53	10	5330-00-463-0200	47	2
340-00-333-6078	20	27		45	2
340-00-333-6078	21	30	5310-00-463-0268	41	14
210-00-337-7345	36		2530-00-463-3840	65	17
310-00-350-2655	5000	20	5340-00-463-4605	85	1
	42	12	2540-00-467-2593	99	2
930-00-350-3871	32	7	2530-00-470-1525	58	3
530-00-350-8707	74	1	2530-00-470-1525	65	16
530-00-350-8707	81	1	2510-00-470-1569	127	5
530-00-352-9270	69	1	2540-00-472-1657	108	2
530-00-352-9270	70	1	2540-00-472-1657	117	
305-00-353-0969	41	5	2540-00-472-1669	95	1
920-00-353-7204	34	11	2540-00-472-1669		5
920-00-353-7206	34	5		129	4
920-00-353-7216	34	3	2540-00-472-1670	95	1
305-00-353-7510	34	9	2590-00-473-6331	93	1
	51	7	5365-00-476-1028	7	4

Manufacturers Part Number Cross Referenced to Figure and Item Number - Continued

National stock No.	Figure No.	Item No.	National stock No.	Figure No.	Item No.
365-00-476-1028	60	16	5310-00-559-0070	111	6
365-00-476-1028	62	14	5310-00-559-0070	116	5
905-00-477-3714	50	30	5310-00-559-0070	118	21
		29	5310-00-559-0070	122	5
905-00-477-3715	50		5120-00-567-2492	135	3
340-00-480-1224	29	2		41	18
120-00-480-2608	69	19	5935-00-572-9180	42	5
120-00-480-2608	70	18	5935-00-572-9180	1000	8
306-00-481-9487	64	21	5935-00-572-9180	45	
730-00-483-0662	102	4	5935-00-572-9180	46	11
330-00-483-2408	98	5	5935-00-572-9180	47	10
975-00-483-5756	109	12	5935-00-572-9180	56	4
010-00-484-3353	96	2	5935-00-572-9180	70	40
010-00-484-3353	97	4	3010-00-574-3087	116	7
010-00-484-3353	129	7	5310-00-576-5752	37	2
	20	21	5310-00-576-5752	55	
730-00-491-6436	District Control of the Control of t	24	5310-00-576-5752	133	
730-00-491-6436	21		5310-00-579-0079	111	
020-00-491-9622	28	3		118	1
540-00-491-9624	129	6	5310-00-579-0079	33	1
310-00-492-6079	127	22	5330-00-579-7911	33	
365-00-493-8125	11	15	5330-00-579-7914		
540-00-493-8931	108	1	5310-00-582-5965	20	
315-00-510-4220	65	7	5310-00-582-5965	21	
105-00-512-9225	122	2	5310-00-582-5965	25	2:
315-00-514-2660	7	3	5310-00-582-5965	32	
315-00-514-2660	26	3	5310-00-582-5965	33	1
310-00-514-6674	42	16	5310-00-582-5965	39	
	43	16	5310-00-582-5965	41	1
310-00-514-6674	44	16	5310-00-582-5965	50	1
310-00-514-6674		26	5310-00-582-5965	57	1
310-00-514-6674	50		5310-00-582-5965	67	2
5310-00-514-6674	69	17		68	2
5310-00-514-6674	70	16	5310-00-582-5965	84	-
730-00-516-7419	69	9	5310-00-582-5965		
1730-00-516-7419	70	7	5310-00-582-5965	99	-
2510-00-522-2621	96	10	5310-00-582-5965	100	
2520-00-522-2622	96	10	5310-00-582-5965	105	
5360-00-526-5530	41	13	5310-00-582-5965	112	
5305-00-527-5751	85	6	5310-00-582-5965	113	
5305-00-527-5751	86	5	5310-00-582-5965	115	
5305-00-527-5751	102	6	5310-00-582-5965	116	
	48	3	5310-00-582-5965	126	1
4730-00-529-1487	186.0	7	5310-00-582-5965	127	1
5305-00-531-0341	86		5310-00-582-5965	128	
4730-00-540-2612	9	6		71	1 3
4730-00-542-3205	18	17	5310-00-584-5272	78	1
4730-00-542-3205	20	18	5310-00-584-5272		
4730-00-542-3205	21	20	5310-00-584-5272	128	
5340-00-543-3560	127	6	5310-00-584-7799	131	
5940-00-549-6581	50	3	5975-00-588-0387	36	
5940-00-549-6583	50	2	5340-00-591-3444	92	
5310-00-550-1130	36	11	5310-00-595-7044	49	
	49	3	5310-00-595-7044	110	
5310-00-550-1130		9	5310-00-595-7237	69	
5310-00-550-1130	50	12	5310-00-595-7237	98	
5310-00-550-1130	51		5310-00-595-7486	80	The Automotive and
5310-00-550-1130	52 .	14		90	
5310-00-550-1130	53	15	5310-00-596-7691	91	
5310-00-550-1130	54	6	5310-00-596-7691		
5310-00-550-1130	55	15	5310-00-596-7691	100	Service Service
5310-00-550-1130	70	37	5310-00-596-7691	103	
5310-00-550-1130	98	9	5310-00-596-7691	113	En Transit
5310-00-550-1130	109	2	5310-00-596-7691	127	100
5310-00-550-1130	114	7	5310-00-596-7691	132	
	121	2	5340-00-613-7807	9	1
5310-00-550-1130		4	5340-00-613-7808	9	
5310-00-550-1130	130	14	5305-00-614-3423	38	

Manufacturers Part Number Cross Referenced to Figure and Item Number - Continued

National stock No.	Figure No.	Item No.	National stock No.	Figure No.	Item No.
5310-00-614-3505	29	14	2805-00-678-1378	6	2
5910-00-614-9135	34	. 36	2805-00-678-1386	7	1
5310-00-615-8886	105	8	5340-00-678-1396	25	18
5930-00-615-9376	110	13	2930-00-678-1397	26	14
5315-00-616-5526	29	16	5340-00-678-1403	18	6
5310-00-616-7998	115	12	5340-00-678-1403	20	14
5310-00-616-7998	116	13	5315-00-678-1405	79	THE COLUMN TWO IS NOT THE COLUMN TWO IS NOT
5340-00-617-7108	34	35	5315-00-678-1405	80	3
5325-00-623-0928	43	8	5306-00-678-1408	1 1 1 1 1 1 1 1 1 1 1 1 1 1 1 1 1 1 1 1	3
5325-00-623-0928	44	9		50	19
9905-00-626-0013	122	8	5306-00-678-1412	83	12
5310-00-627-6128	46	8	5340-00-678-1413	1	9
5310-00-627-6128	1		5340-00-678-1414	• 1	7
	65	9	5340-00-678-1417	91	2
5120-00-627-7161	135	4	5340-00-678-1424	5	1
5120-00-627-7181	135	6	5340-00-678-1431	11	6
4730-00-628-3520	112	1	5340-00-678-1431	69	25
4720-00-629-3238	BULK		5340-00-678-1431	70	25
5305-00-633-0785	43	9	2530-00-678-1753	67	2
5305-00-633-0785	44	10	2530-00-678-1753	68	2
5310-00-637-9541	12	12	2530-00-678-1789	65	2
5310-00-637-9541	23	4	2540-00-678-1804	88	6
5310-00-637-9541	25	2	2540-00-678-1805	88	11
5310-00-637-9541	31	3	5330-00-678-1821	6	11
5310-00-637-9541	33	14	5330-00-678-1822	5	
5310-00-637-9541	42	13	5330-00-678-1846		10
5310-00-637-9541	65	15		27	10
5310-00-637-9541	75	10	3020-00-678-1847	29	20
5310-00-637-9541			2930-00-678-1849	27	8
2920-00-640-7230	123	3	2920-00-678-1850	31	5
	34	6	5330-00-678-1854	31	1
6620-00-651-9523	27	4	5330-00-678-1855	13	4
5930-00-655-1513	118	25	5330-00-678-1855	22	6
5310-00-655-9538	75	5	3110-00-678-1862	61	15
5310-00-655-9541	60	12	3110-00-678-1862	63	15
5310-00-655-9541	62	11	4730-00-678-1878	69	6
5310-00-655-9542	83	11	4730-00-678-1878	70	6
5360-00-664-4499	34	14	4730-00-678-1879	67	5
5360-00-664-5344	66	8	4730-00-678-1879	68	5
6220-00-669-5623	46	1	4730-00-678-1880	67	11
6220-00-670-7692	44	1	5360-00-678-2963	72	11
6680-00-676-9242	13	2	5360-00-678-2963	82	4
2590-00-678-0769	24	2	2540-00-678-2965	88	
2930-00-678-0770	28	5			5
4720-00-678-0772	15	18	4820-00-678-2969	60	8
1720-00-678-0772	16		4820-00-678-2969	62	7
		6	2530-00-678-2971	65	1
720-00-678-0772	22	18	2540-00-678-2977	88	10
2520-00-678-1282	59	4	2540-00-678-2978	83	13
2520-00-678-1283	59	4	2520-00-678-2992	57	3
2530-00-678-1284	64	13	2520-00-678-2993	58	1
2530-00-678-1285	64	12	2540-00-678-2996	83	7
2530-00-678-1301	69	26	2520-00-678-3001	11	2
2530-00-678-1301	70	26	5360-00-678-3007	71	11
360-00-678-1306	69	20	5360-00-678-3007	82	6
360-00-678-1306	70	20	2530-00-678-3008	57	2
2540-00-678-1307	102	25	2530-00-678-3008	87	3
540-00-678-1340	103	1	2530-00-678-3053	64	
540-00-678-1342	79	2		3797	3
540-00-678-1342	80	2	2530-00-678-3070	71	19
2520-00-678-1352	2000		2530-00-678-3075	66	6
	11	3	2530-00-678-3077	69	4
2540-00-678-1353	23	8	2530-00-678-3077	70	4
360-00-678-1359	11	14	2540-00-678-3082	95	5
360-00-678-1360	11	1	2540-00-678-3082	129	4
610-00-678-1363	74	3	2540-00-678-3083	95	1
020-00-678-1365	3	1	2540-00-678-3083	129	1

Manufacturers Part Number Cross Referenced to Figure and Item Number - Continued

National stock No.	Figure No.	Item No.	National stock No.	Figure No.	Item No.
2540-00-678-3084	129	5	5305-00-696-5305	34	31
2590-00-678-3089	23	5	5930-00-699-9438	38	1
2510-00-678-3094	71	26	5340-00-700-1423	66	1
	71	26	5330-00-700-6868	14	2
2510-00-678-3095	67	26	5330-00-700-6868	106	1
4720-00-678-3101		29	4730-00-701-7737	112	10
4720-00-678-3101	68		9905-00-702-5692	115	17
2530-00-678-3102	67	9			6
2530-00-678-3102	68	9	5305-00-703-8037	31	
5360-00-678-3105	64	16	5970-00-705-6634	56	15
5360-00-678-3106	24	5	5940-00-705-6709	56	14
2520-00-678-3109	61	12	5120-00-707-6223	135	2
2520-00-678-3109	63	12	5305-00-709-8283	60	1
2530-00-678-3110	71	27	5305-00-709-8283	62	1
2520-00-678-3115	59		5305-00-709-8340	71	14
2530-00-678-3118	71	19	5305-00-709-8423	80	18
2530-00-678-3122	71	27	5305-00-709-8493	73	1
2520-00-678-3123	60	20	5305-00-709-8516	57	8
	62	19	5305-00-709-8516	64	11
2520-00-678-3123	72	17	5305-00-709-8516	80	23
5340-00-678-3126	26	18	5305-00-709-8516	80	19
2930-00-678-3234			5305-00-709-8540	29	9
2930-00-678-3234	29	11		131	8
2930-00-678-3235	27	9	5305-00-709-8540		9
5330-00-678-3236	12	5	5305-00-710-4190	92	9
5330-00-678-3236	18	5	5305-00-710-4193	1	4
5330-00-678-3237	25	10	5305-00-710-4195	62	6
5330-00-678-3238	27	5	5305-00-710-4199	77	6
5330-00-678-3239	25	1	5305-00-710-4200	77	7
5330-00-678-3239	147	12	5305-00-710-4200	80	1
2990-00-678-3240	25	4	5305-00-710-4202	60	9
2990-00-678-3241	25	8	5305-00-710-4204	77	2
2990-00-678-3242	25	12	5305-00-710-4204	79	1
	25	17	5305-00-710-4207	60	6
2990-00-678-3243	1	8	5305-00-710-4208	77	6
5340-00-678-3304		5	5305-00-710-4208	80	1
5340-00-678-3305	25			112	8
5340-00-678-3306	1	6	2910-00-710-6054	78	1
2940-00-678-4253	15	2	5305-00-716-8165		7
4720-00-678-4645	27	2	5305-00-716-8179	78	5
2540-00-678-5362	129	6	5305-00-716-8180	78	5
2530-00-678-6119	66	7	5305-00-716-8182	78	4
2590-00-678-6140	49	1	2990-00-717-6432	147	6
5330-00-678-7281	13	13	5305-00-719-5270	71	21
5330-00-678-7281	20	13	2930-00-720-2677	26	4
2910-00-678-7283			5310-00-720-8208	43	2
9905-00-678-9024	107	4	5310-00-720-8208	44	2
9905-00-678-9025	107	i	5330-00-721-5895	33	6
	BULK		5306-00-721-5944	25	9
4720-00-678-9039			5306-00-721-5944	96	16
4720-00-678-9040	BULK	1	5306-00-721-5944	113	7
6220-00-678-9045	41	1		3	2
6220-00-678-9046	42	1	5305-00-724-6768		1 2
5330-00-678-9047	44	11	5305-00-725-2317	29	3
5340-00-682-1518	51	6	5305-00-725-2317	131	100,0
5325-00-682-1614	55	11	3110-00-727-6901	61	14
5310-00-682-5514	26	15	3110-00-727-6901	63	14
5310-00-685-3194	70	33	5305-00-727-8818	83	17
5310-00-685-3228	64	20	5310-00-728-2044	104	16
6240-00-686-4168	41	3	5330-00-729-6632	35	7
6680-00-688-9965	7	7	5310-00-732-0558	29	12
4720-00-689-6089	15	9	5310-00-732-0558	42	14
	102	24	5310-00-732-0558	131	1
5340-00-689-9514	10 10 10 10 10 10 10 10 10 10 10 10 10 1	5	5310-00-732-0559	31	1
2590-00-693-3452	46		5310-00-732-0559	98	12
6620-00-693-4175	. 42	4		78	1 1
	42	2	5310-00-732-0560	/6	
6220-00-695-1107 5935-00-695-9077	49	5	5305-00-734-7121	121	10

Manufacturers Part Number Cross Referenced to Figure and Item Number — Continued

National stock No.	Figure No.	Item No.	National stock No.	Figure No.	Item No.
2540-00-736-8563	116	24	6145-00-772-0853	56	3
2540-00-737-1194	23	11	5935-00-773-1428	56	11
2540-00-737-2262	103	6	5340-00-774-1403	98	6
5365-00-737-3354	69	2	5330-00-774-6553	6	5
5365-00-737-3354	70	2	6220-00-775-2384	44	12
2920-00-738-6272	50	ĩ	5340-00-777-0037		
5355-00-741-1761	58	2		51	14
6250-00-741-5451	44	8	5340-00-777-0037	52	16
9905-00-752-4649	41		5310-00-777-0223	69	7
9905-00-752-4649	42	4	5310-00-777-0223	70	8
9905-00-752-4649	11 - 2000000	6	2590-00-777-6762	118	24
	56	2	5905-00-777-8491	118	19
6220-00-752-6020	46	2	5340-00-779-5620	21	11
5340-00-753-3740	85	8	5970-00-781-9861	43	3
5340-00-753-3740	86	8	5970-00-781-9861	44	3
5310-00-753-4160	60	7	5310-00-781-9862	43	6
5310-00-753-4160	62	18	5310-00-781-9862	44	6
5310-00-753-4160	71	12	9390-00-783-8181	BULK	0
5315-00-754-0848	65	19	2590-00-785-9090	118	15
5325-00-754-2240	67	10	2590-00-786-0135	109	17
2590-00-754-4114	56	1	4720-00-786-0196	124	
5305-00-754-4452	113	14	2590-00-786-0197	124	1
5930-00-755-0761	69	8		500000	4
2590-00-759-8038	109	13	2540-00-786-0198	123	1
5340-00-760-7488	9		2590-00-786-6182	109	9
5310-00-761-6882	10 Table 10	12	2590-00-786-6182	118	8
	20	3	4720-00-786-9232	BULK	
5310-00-761-6882	21	3	2590-00-788-3008	109	14
5310-00-761-6882	25	26	2590-00-788-3009	116	8
5310-00-761-6882	50	10	6220-00-788-5887	43	1
5310-00-761-6882	51	13	2590-00-788-6262	129	
5310-00-761-6882	52	15	2510-00-789-0067	95	2
5310-00-761-6882	54	5	2510-00-789-0067	129	2
5310-00-761-6882	55	14	2510-00-789-0068	95	4
5310-00-761-6882	56	16	2510-00-789-0068	129	3
5310-00-761-6882	109	4	5945-00-789-3706	40	
5310-00-761-6882	112	3	6220-00-792-8288		7
5310-00-761-6882	115	6		44	12
5310-00-761-6882	116		2530-00-792-8639	63	16
5310-00-761-6882	118	16	2530-00-792-8639	72	12
5310-00-761-6882	ACCURACY TO THE RESERVE OF THE PERSON OF THE	5	2530-00-792-8639	73	9
5310-00-761-6882	120	11	5120-00-795-0152	135	5
	121	3	5310-00-800-0076	110	6
5310-00-761-6882	125	2	7690-00-800-1200	107	3
5310-00-761-6882	126	15	2920-00-800-7218	30	4
5310-00-761-6882	127	13	2590-00-801-2355	39	5
5310-00-761-6882	130	5	5925-00-803-4424	111	5 .
9905-00-763-7337	118	12	5365-00-803-7301	78	7
5305-00-764-0070	44	13	5935-00-807-4109	41	7
5340-00-764-2334	85	7	5935-00-807-4109	42	8
5340-00-764-2334	86	6	6220-00-808-6072	42	100
5340-00-764-2334	91	11	5340-00-809-1492	140747	5
2910-00-765-4349	18	12	(LOSE 11 11 11 11 11 11 11 11 11 11 11 11 11	51	15
5310-00-768-0319	41		5340-00-809-1492	52	17
5310-00-768-0319	99	10	5310-00-809-3078	125	11
5310-00-768-0319	1 1 1 1 1 1 1 1 1 1 1 1 1 1 1 1 1 1 1 1	3	5310-00-809-4058	32	6
	100	7	5310-00-809-4058	33	12
5310-00-768-0319	114	6	5310-00-809-4058	50	17
310-00-768-0319	133	3	5310-00-809-4058	68	21
2530-00-769-7462	67	24	5310-00-809-4058	70	38
2530-00-769-7462	68	15	5310-00-809-4058	84	4
2510-00-769-7487	84	8	5310-00-809-4058	88	13
2520-00-769-7608	61	10	5310-00-809-4058	105	16
2520-00-769-7608	63	10	5310-00-809-4058	109	7
330-00-770-0242	116	23	5310-00-809-4058		100
2910-00-770-1643	18	4	5310-00-809-4058	112 113	5
	10	7	11 2210-00-809-4038	1114	11

Manufacturers Part Number Cross Referenced to Figure and Item Number - Continued

National stock No.	Figure No.	Item No.	National stock No.	Figure No.	Item No.
5310-00-809-4058	115	8 .	3020-00-832-5661	29	15
5310-00-809-4058	116	3	9905-00-832-5662	107	4
5310-00-809-4058	118	6	9905-00-832-5663	107	1
5310-00-809-4058	121	4	2540-00-832-5664	88	8
	122	17	2540-00-832-5665	88	7
5310-00-809-4058		13	9905-00-832-5666	107	1
5310-00-809-4058	126		9905-00-832-5667	107	4
5310-00-809-4058	127	10	4730-00-832-5670	12	2
5310-00-809-4061	92	4	에 보고 있는 사람들은 사람들이 되었다면 보고 있다면 보고 있다. 나는 사람들이 되었다면 보고 있다면	18	3
5310-00-809-4085	1	5	4730-00-832-5670	20	22
5310-00-809-4085	69	29	4730-00-832-5670	20 21	25
5310-00-809-4085	70	28	4730-00-832-5670	The state of the s	34
5310-00-809-4085	77	8	4730-00-832-5670	21	4
5310-00-809-4085	80	13	3030-00-832-5671	28	
5310-00-809-4085	80	20	3030-00-832-5671	131	10
5310-00-809-5997	92	8	5305-00-832-5743	41	19
5310-00-809-5998	29	19	5310-00-832-5799	98	15
5310-00-809-5998	38	2	5340-00-832-6044	90	6
5310-00-809-5998	128	2	2510-00-832-6045	127	21
5310-00-809-8544	111	9	2520-00-832-6046	11	4
5310-00-809-8546	32	2	2520-00-832-6047	60	11
5310-00-809-8546	91	15	2520-00-832-6047	62	10
	51	8	2540-00-832-6049	92	6
2920-00-809-9114	(SSD)	0	2540-00-832-6050	106	2
9320-00-810-0999	BULK		2530-00-832-6053	65	
9320-00-810-0999	126	5	2940-00-832-6054	7	6
9320-00-810-1001	BULK		4730-00-832-6057	9	8
9390-00-810-4157	BULK			9	11
2640-00-810-5861	74	5	4730-00-832-6057		1
5365-00-812-2035	26	13	5315-00-832-6145	64	13
5315-00-812-3734	116	18	5310-00-832-6185	60	
6620-00-814-4770	48	2	5310-00-832-6185	62	12
6685-00-814-5271	48	1	5306-00-832-6188	1	1
5315-00-815-5725	89	1	5306-00-832-6190	71	5
2590-00-815-6126	110	8	5310-00-832-6852	38	4
5315-00-816-1794	72	6	5325-00-832-7445	67	7
5315-00-816-1794	73	12	3030-00-833-1297	28	4
4730-00-816-5810	123	6	5340-00-833-8476	47	7
5306-00-816-5991	61	31	5935-00-833-8561	40	3
	29	7	5970-00-833-8562	40	
5305-00-816-8915	42	3	5310-00-833-8567	41	17
6220-00-819-7028		19	5310-00-833-8567	42	
5340-00-819-7036	26		5310-00-833-8567	45	
5340-00-819-7036	29	8	5310-00-833-8567	46	10
5340-00-819-7036	131	6		47	1
5310-00-821-6269	41	11	5310-00-833-8567	56	
5310-00-821-6269	68	20	5310-00-833-8567	A 10-7 (Sec. )	4
5310-00-821-6269	109	8	5310-00-833-8567	70	
5310-00-821-6269	118	7	5330-00-834-2912	7	
5310-00-821-6269	120	10	5330-00-834-2912	57	
5310-00-821-6269	121	6	5330-00-834-2912	60	1
5310-00-821-6269	122	16	5330-00-834-2912	62	1
5310-00-823-8804	91	19	2540-00-835-9039	78	
5305-00-824-2279	100	3	5325-00-836-8320	105	1
5365-00-827-3262	104	2	5315-00-839-2325	116	1
6210-00-828-3680	110	2	5315-00-839-2326	65	1 100
5305-00-828-3682	110	9	5315-00-839-5821	64	100
		2	5315-00-839-5822	71	1
5365-00-832-5650	41	22	5315-00-839-5822	75	
2540-00-832-5654	50		5305-00-840-6694	86	1
2510-00-832-5655	26	8		50	1
9905-00-832-5656	107	1	5310-00-842-1218	75	1
9905-00-832-5657	107	4	5310-00-842-1490		1
3020-00-832-5659	3	1	5310-00-842-1490	128	
3020-00-832-5659	131	12	5310-00-842-7783	80	
3020-00-832-5660	28	3	5935-00-846-3884	56	1
3020-00-832-5660	131	11	6220-00-846-9745	44	

Manufacturers Part Number Cross Referenced to Figure and Item Number — Continued

National stock No.	Figure No.	Item No.	National stock No.	Figure No.	Item No.
4820-00-849-1220	2	4	5305-00-889-3002	116	21
5310-00-850-6884	71	16	5310-00-891-1711	61	32
5310-00-851-2682	2	2	9905-00-893-3570	56	7
5305-00-851-9414	107	2	2540-00-894-1274	92	1
5310-00-853-9335	105	10	5310-00-896-1111		
5340-00-854-6729				72	5
	54	7	5310-00-896-1111	73	11
5305-00-855-0956	113	9	5975-00-899-4606	114	1
2540-00-857-0781	128	The state of the s	5975-00-899-4606	130	6
2540-00-857-0782	128		5935-00-900-6281	109	15
2590-00-857-1408	111	2	5935-00-900-6281	118	14
2540-00-857-1411	108	2	2920-00-900-7993	132	1
2540-00-857-1411	117	1	5310-00-901-0279	18	11
2590-00-857-1412	111	8		1,00000	
2510-00-858-5597	85		5310-00-901-0279	19	12
	0.27	4	2590-00-901-8125	118	13
2590-00-861-9989	61	22	2590-00-901-8126	118	11
2590-00-861-9989	63	22	4730-00-901-8657	120	4
340-00-865-7404	130	2	4730-00-901-8658	120	3
5940-00-867-5245	43	7	9905-00-901-8666	118	1
5940-00-867-5245	44	7	2530-00-901-9685	134	3
2540-00-869-0423	119	3	5310-00-903-3992	25	3
2540-00-869-0424	122	1	2920-00-903-9534		
		1		29	21
315-00-871-3858	89	5	4720-00-905-4454	27	6
310-00-877-5797	70	42	5310-00-905-4600	61	1
3310-00-877-5797	90	9	5310-00-905-4600	63	1
310-00-877-5797	91	3	6220-00-906-0159	13	7
310-00-877-5797	96	9	6220-00-906-0159	43	4
305-00-879-5904	110	7	6220-00-906-0159	44	4
5220-00-880-1624	45	10	2520-00-907-0660	17	
			11		7
220-00-880-1625	47	11	5325-00-907-0704	88	2
340-00-880-7497	50	8	5325-00-907-0704	108	3
310-00-880-7744	121	8	5325-00-907-0704	117	2
310-00-880-7744	122	13	4730-00-908-3193	16	4
310-00-880-7744	126	19	4730-00-908-3193	27	1
310-00-880-7744	127	9	4730-00-908-3193	114	12
310-00-880-7745	77	4	4730-00-908-3193	15.77(22)	
		4		141	10
310-00-880-7745	79	4	4730-00-908-3194	120	1
310-00-880-7746	6	3	4730-00-908-3195	15	13
310-00-880-7746	26	5	4730-00-908-3195	16	8
310-00-880-7746	44	18	4730-00-908-3195	19	25
310-00-880-7746	94	5	4730-00-908-3195	20	26
540-00-884-1205	98	10	4730-00-908-3195	21	29
540-00-884-1205	99	1	4730-00-908-6292	114	4
920-00-886-8081	2.50	1		737	
	33		4730-00-908-6292	115	16
990-00-886-8082	1		4730-00-908-6292	124	2
530-00-887-1341	61		2920-00-909-2483	29	17
530-00-887-1341	63		4730-00-909-8627	15	17
530-00-887-1342	66		4730-00-909-8627	16	3
540-00-887-1343	87		4730-00-909-8627	57	4
040-00-888-0732	104	3	4730-00-909-8627	114	10
310-00-889-2527	50	28			
	7000		4730-00-909-8627	115	4
310-00-889-2527	51	16	4730-00-909-8627	119	5
310-00-889-2527	52	18	4730-00-909-8627	119	6
310-00-889-2527	53	18	5306-00-911-5005	25	19
310-00-889-2527	69	16	2520-00-912-3056	60	3
310-00-889-2527	70	15	2520-00-912-3056	62	3
310-00-889-2527	132	3			
	10000000		5310-00-913-3365	29	3
310-00-889-2528	51	20	5310-00-913-3365	131	2
310-00-889-2528	52	22	2540-00-916-2095	110	14
310-00-889-2528	53	21	5340-00-916-6539	91	4
310-00-889-2528	109	5	2530-00-918-0602	68	14
310-00-889-2528	116	22	2910-00-921-5618	13	
310-00-889-2528	118	4	2910-00-921-5618	13	7
305-00-889-3000	111	11	5340-00-926-5449	13.50	
JUJ-UU-007-JUUU	111		3 5411-1111-076-5440	50	11

Manufacturers Part Number Cross Referenced to Figure and Item Number - Continued

National stock No.	Figure No.	Item No.	National stock No.	Figure No.	Item No.
5961-00-927-9393	132	1	5310-00-959-1488	125	9
365-00-927-9397	83	10	5310-00-959-7600	113	10
2540-00-930-2044	43	Control of the last	5305-00-961-8374	81	3
5330-00-930-2060	18	15	5310-00-971-7989	64	5
5330-00-930-2060	19	18	5310-00-971-7989	98	8
2590-00-930-4085	118	9	5360-00-973-2505	82	2
2590-00-930-4360	23	2	2510-00-973-2506	82	
5310-00-930-8214	73	10	5360-00-973-3187	65	11
5310-00-930-8214	80	11	6680-00-973-4187	134	1
	134	2	5310-00-975-2075	12	13
6680-00-933-3599	36	19	5310-00-975-2075	23	3
6680-00-933-3600	102	8	5310-00-975-2075	115	13
2910-00-934-1807	88	0	5310-00-975-2075	116	9
5310-00-934-9747		5	5310-00-975-2075	116	12
5310-00-934-9747	108	4	5310-00-975-2075	123	2
5310-00-934-9747	111		2530-00-979-8896	72	14
5310-00-934-9747	117	4		72	14
5310-00-934-9747	118	16	2530-00-979-8897		14
5310-00-934-9751	34	18	2530-00-979-8898	72	
5310-00-934-9751	55	6	5310-00-982-4908	71	4
5310-00-934-9751	69	32	5310-00-982-4908	72	
5310-00-934-9751	70	32	5310-00-982-5012	83	16
5310-00-934-9751	91	13	5310-00-983-8483	34	37
5310-00-934-9751	127	2	5310-00-983-8483	111	12
5310-00-934-9751	133	6	5310-00-984-1259	29	
5310-00-934-9757	36	2	5310-00-984-1259	131	
5310-00-934-9757	111	7	5310-00-984-3806	11	12
5310-00-934-9757	116	6	5310-00-984-3806	25	
5310-00-934-9757	118	20	5310-00-984-3806	25 .	16
5310-00-934-9757	122	6	5310-00-984-3806	85	13
5310-00-934-9758	19	13	5310-00-984-3806	86	10
5310-00-934-9758	100	6	5310-00-984-3806	96	14
5310-00-935-3607	60	18	5310-00-984-3806	98	13
5310-00-935-3607	62	17	5310-00-984-3806	113	1:
5310-00-935-3607	63	27	5310-00-984-3806	127	10
5310-00-935-3607	71	20	5310-00-984-3807	96	4
5310-00-935-3607	73	4	5305-00-984-4984	118	18
5310-00-935-3607	80	22	5305-00-984-4988	110	11
9320-00-935-6184	BULK		5305-00-984-6189	36	1:
6685-00-936-2139	36	17	5305-00-984-6191	22	
6620-00-938-8212	36	18	5305-00-984-6191	46	
5310-00-939-0783	131	13	5305-00-984-6195	36	2:
2530-00-939-7109	123	7	5305-00-984-6195	111	10
2540-00-939-7110	124	6	5305-00-984-6195	118	2:
5310-00-943-2141	71	22	5305-00-984-6209	127	1
	25	20	5975-00-984-6582	23	
2990-00-945-9155	125	12	5975-00-984-6582	54	
2990-00-945-9155		1	5975-00-984-6582	55	1
2540-00-945-9191	88 95	6	5975-00-984-6582	114	
2540-00-945-9192		7	5975-00-984-6582	130	1
2540-00-945-9193	95	3	5340-00-984-8540	50	1
5305-00-954-3487	115	1	5340-00-984-8540	53	1
5305-00-954-3487	119	7		130	
5305-00-957-6272	104	1	5340-00-984-8540 5305-00-988-1170	5	
5305-00-958-5251	85	10		113	1 . 1
4730-00-958-6079	18	2	5305-00-988-1721		
4730-00-958-6079	20	23	5305-00-988-1721	122	1
4730-00-958-6079	21	26	5305-00-988-1722	53	
4730-00-958-6079	27	27	5305-00-988-1723	4	
5310-00-959-1488	25	15	5305-00-988-1723	36	1
5310-00-959-1488	69	24	5305-00-988-1723	50	
5310-00-959-1488	70	24	5305-00-988-1723	51	1
5310-00-959-1488	75	6	5305-00-988-1723	52	1
5310-00-959-1488	83	4	5305-00-988-1723	54	1
5310-00-959-1488	93	4	5305-00-988-1723	55	1

Manufacturers Part Number Cross Referenced to Figure and Item Number — Continued

National stock No.	Figure No.	Item No.	National stock No.	Figure No.	Item No.
5305-00-988-1723	63	15	5975-01-010-8919	112	14
5305-00-988-1723	84	6	5975-01-010-8919	112	15
5305-00-988-1723	109	3	5120-01-017-9423	157	5
5305-00-988-1723	121	1	2540-01-020-2173	97	1
5305-00-988-1724	104	5	2540-01-023-2730	105	7
5305-00-988-1724	120	8	5340-01-024-7183	12	7
5305-00-988-1724	127	12	5340-01-024-7183	19	9
5305-00-988-1725	56	13	5340-01-026-0468	91	2
5306-00-988-2560	29	1	5305-01-032-6446	69	11
5305-00-988-3784	88	9	5340-01-033-8541	92	2
5305-00-989-7434	55	9	2910-01-034-5106	21	32
5305-00-989-7434	90	2	2910-01-034-5106	22	3
5305-00-989-7434	90	2	5305-01-036-9690	12	8
5305-00-989-7434	132	7	2590-01-038-2188	81	2
5305-00-989-7435	37	3	5325-01-038-2318	18	5
5305-00-989-7435	90	8	5325-01-038-2318	21	9
5305-00-989-7435	91	5	2540-01-038-8295	88	12
5305-00-989-7435	96	7	2540-01-040-7613	106	12
5305-00-990-6444	127	4	5340-01-046-4534	73	5
5305-00-993-1848	91	16	2990-01-047-2487	25	100
5305-00-993-2457	133	1	2990-01-047-2487	125	15
5305-00-993-2461	114	9	2510-01-049-2872	84	12
5305-00-993-2463	130	8	2510-01-052-8935	73	3
5305-00-993-2738	128	9	2510-01-052-8936	73	2
2590-00-993-4717	110	1	2510-01-052-8937	73	2
5340-00-993-6207	20	5	2920-01-053-5127	33	7
5340-00-993-6207	21	5	2520-01-054-0803	60	
5340-00-993-6207	51	19	2520-01-054-0803	62	
5340-00-993-6207	52	21	5340-01-056-2110	86	15
5340-00-993-6207	54	14	2530-01-057-5717	61	13
5305-00-995-3440	103	3	2530-01-057-5717	63	
5305-00-995-3441	133	4	2530-01-058-7420	66	
5305-00-995-3444	91	21	2920-01-060-0956	35	
5305-00-995-3569	116	11	2510-01-060-7170	73	3
6220-00-998-6142	41	16	2530-01-060-7171	66	3
2540-00-999-8862	95	3	2530-01-060-7172	66	
5365-00-999-9097	83	2	9905-01-060-8527	101	4
5310-00-999-9167	83	3	9905-01-060-8528	101	6
5310-00-999-9423	83	1	2530-01-061-7326	101	U
5975-01-010-8919	70	12	2530-01-061-7326	66	
5975-01-010-8919	112	12	2590-01-064-2788	50	

Manufacturers Part Number Cross Referened to Figure and Item Number - Continued

Part No.	FSCM	Fig. No.	Item No.	Part No.	FSCM	Fig. No.	Item No.
AN936B516	88044	42	16	MS15795-820	96906	29	14
AN936B516	88044	43	16	MS15795-822	96906	131	14
AN936B516	88044	44	16 .	MS16536-62	96906	87	
BPF-1/2	99017			MS16624-1050	96906	78	7
CMDX2-3PT573036	81348	51	15	MS16626-1062	96906	11	15
C0011110CA	35510	131	1	MS20365-428C	96906	88	15
C2TZ7517A	23040	11	9	MS20392-1C7	96906	116	18
C46-71	79960	12	8	MS20913-1S	96906	4	2
GGGC95	81348	135	7	MS20913-1S	96906	15	20
G2436164	34623	80	17	MS20913-1S	96906	18	13
AU52	19728	34	42	MS20913-1S	96906	19	19
GT70	19728	34	14	MS20913-1S	96906	123	5
JB185	81348	92	1	MS20913-3S	96906	2	6
MILH13444TYPE1	81349	BULK		MS21044N3	96906	70	42
MS15001-1	96906	59	2	MS21044N3	96906	90	9
MS15001-1	96906	61	6	MS21044N3	96906	91	3
MS15001-1	96906	63	6	MS21044N3	96906	96	9
MS15001-1	96906	78	6	MS21044N7	96906	29	6

Manufacturers Part Number Cross Referened to Figure and Item Number — Continued

Part No.	FSCM	Fig. No.	Item No.	Part No.	FSCM	Fig. No.	Item No.
MS21044N7	96906	77	9	MS24665-353	96906	75	2
MS21044N7	96906	80	12	MS24665-355	96906	80	8
4S21044N7	96906	92	7	MS24665-362	96906	113	5
AS21044N7	96906	131	5	MS25017-20	96906	110	4
MS21045-12	96906	83	16	MS25231-1873	96906	40	6
MS21045-12 MS21045-6	96906	71	9	MS25231-313	96906	110	3
MS21045-6	96906	72	4	MS27147-1	96906	109	15
	96906	83	8	MS27147-1	96906	118	14
MS21045-8			13	MS27148-2	96906	56	5
MS21083N12	96906	131 89	4	MS27183-10	96906	32	6
MS21318-29	96906		17	MS27183-10 MS27183-10	96906	33	12
MS21333-100	96906	52			96906	50	17
MS21333-101	96906	102	15	MS27183-10	96906	68	21
MS21333-102	96906	50	13	MS27183-10			38
MS21333-102	96906	53	13	MS27183-10	96906	70	
MS21333-102	96906	130	9	MS27183-10	96906	84	4
MS21333-103	96906	54	-7	MS27183-10	96906	88	13
MS21333-104	96906	51	11	MS27183-10	96906	105	16
MS21333-104	96906	52	13	MS27183-10	96906	109	7
MS21333-111	96906	109	18	MS27183-10	96906	112	5
MS21333-122	96906	47	7	MS27183-10	96906	113	11
MS21333-35	96906	68	32	MS27183-10	96906	114	8
MS21333-4	96906	19	8	MS27183-10	96906	115	8
	96906	21	11	MS27183-10	96906	116	3
MS21333-6		102	24	MS27183-10	96906	118	6
MS21333-70	96906			MS27183-10	96906	121	4
MS21333-71	96906	55	8		96906	122	17
MS21333-96	96906	51	18	MS27183-10			13
MS21333-96	96906	52	20	MS27183-10	96906	126	
MS21333-96	96906	53	16	MS27183-10	96906	127	10
MS21333-97	96906	115	15	MS27183-11	96906	125	11
MS21333-99	96906	20	5	MS27183-12	96906	14	3
MS21333-99	96906	21	5	MS27183-12	96906	25	6
MS21333-99	96906	51	19	MS27183-12	96906	94	7
MS21333-99	96906	52	21	MS27183-12	96906	105	9
MS21333-99	96906	54	14	MS27183-12	96906	106	3
MS21334-28	96906	50	11	MS27183-12	96906	124	7
MS21334-28	96906	102	19	MS27183-12	96906	126	17
MS24532-2	81349	36	3	MS27183-12	96906	127	14
	96906	36	18	MS27183-13	96906	26	7
MS24541-2	96906	107	2	MS27183-13	96906	84	10
MS24617-30		5000000	18	MS27183-13	96906	96	15
MS24621-28	96906	110	10	MS27183-13	96906	132	5
MS24621-29	96906	06				12	11
MS24621-33	96906	86	20	MS27183-14	96906		2
MS24622-15	96906	115	18	MS27183-14	96906	64	
MS24622-29	96906	115	10	MS27183-14	96906	69	23
MS24622-3	96906	115	14	MS27183-14	96906	70	23
MS24622-30	96906	113	14	MS27183-15	96906	92	4
MS24622-42	96906	115	1	MS27183-16	96906	1	5
MS24622-42	96906	119	2	MS27183-16	96906	69	29
MS24622-8	96906	118	2	MS27183-16	96906	70	28
MS24622-8	96906	122	9	MS27183-16	96906	77	8
	96906	116	11	MS27183-16	96906	80	13
MS24629-22			9	MS27183-16	96906	80	20
MS24629-47	96906	113		MS27183-17	96906	92	8
MS24629-57	96906	127	15		96906	29	19
MS24629-57	96906	128	13	MS27183-18	96906	38	2
MS24665-132	96906	116	19	MS27183-18		128	2
MS24665-281	96906	65	5	MS27183-18	96906		
MS24665-285	96906	72	6	MS27183-5	96906	34	37
MS24665-285	96906	73	12	MS27183-5	96906	111	12
MS24665-287	96906	61	24	MS27183-7	96906	111	9
MS24665-287	96906	63	24	MS27183-8	96906	32	2
MS24665-287	96906	128	5	MS27183-8	96906	91	15
MS24665-349	96906	65	4	MS27183-9	96906	91	19
MS24665-351	96906	64	1	MS28775-215	96906	33	9
MS24665-353	96906	71	15	MS28775-217	96906	33	8

Manufacturers Part Number Cross Referened to Figure and Item Number — Continued

Part No.	FSCM	Fig. No.	Item No.	Part No.	FSCM	Fig. No.	Iter No
VIS28775-244	96906	35	7 .	MS35266-80	96906	100	3
/IS29513-113	96906	34	2	MS35333-37	96906	111	3
IS29513-114	96906	34	28	MS35333-37	96906	118	17
4S29523-1	96906	7	3	MS35333-38	96906	46	14
1S29523-1	96906	26	3	MS35333-38	96906	111	6
AS3367-1-0	96906	23	1	MS35333-38	96906		
4S3367-1-0	96906	54	9	MS35333-38		118	21
IS3367-1-0	96906	114	2		96906	122	5
fS3367-1-0	96906	130	13	MS35333-39	96906	37	2
IS3367-1-0	96906	55	10	MS35333-39	96906	55	7
IS3367-2-0	96906			MS35333-39	96906	133	5
IS3367-2-0	140000000000000000000000000000000000000	114	1	MS35333-40	96906	36	11
	96906	130	6	MS35333-40	96906	49	3
IS35058-21	96906	118	25	MS35333-40	96906	50	9
1S35059-21	96906	110	13	MS35333-40	96906	51	12
IS35190-269	96906	104	1	MS35333-40	96906	52	14
IS35190-271	96906	115	3	MS35333-40	96906	53	15
IS35190-271	96906	119	1	MS35333-40	96906	54	6
IS35190-303	96906	85	10	MS35333-40	96906	55	15
S35191-289	96906	88	9	MS35333-40	96906	70	37
S35206-227	96906	118	18	MS35333-40	96906	98	9
S35206-228	96906	110	17	MS35333-40	96906	109	2
S35206-230	96906	111	11	MS35333-40	96906	114	7
S35206-241	96906	36	15	MS35333-40	96906		2
S35206-242	96906	46	13	The state of the s	505,745,755,755,754	121	
S35206-242	96906			MS35333-40	96906	130	4
	81500070	116	21	MS35333-41	96906	14	4
S35206-243	96906	22	1	MS35333-41	96906	70	10
S35206-243	96906	46	6	MS35333-41	96906	106	4
S35206-247	96906	36	22	MS35333-41	96906	121	7
S35206-247	96906	111	10	MS35333-41	96906	122	11
S35206-247	96906	118	22	MS35333-41	96906	122	12
S35206-262	96906	127	19	MS35333-42	96906	69	13
S35206-277	96906	113	3	MS35333-42	96906	98	4
S35206-277	96906	122	3	MS35333-43	96906	64	20
S35206-278	96906	53	14	MS35333-44	96906	38	5
S35206-279	96906	4	3	MS35334-19	96906	41	11
S35206-279	96906	36	12				
S35206-279				MS35334-19	96906	68	20
	96906	50	7	MS35334-19	96906	109	8
S35206-279	96906	51	10	MS35334-19	96906	118	7
S35206-279	96906	52	12	MS35334-19	96906	120	10
S35206-279	96906	54	13	MS35334-19	96906	121	6
S35206-279	96906	55	17	MS35334-19	96906	122	16
S35206-279	96906	63	15	MS35334-21	96906	115	12
535206-279	96906	84	6	MS35334-21	96906	116	13
S35206-279	96906	109	3	MS35334-23	96906	70	33
S35206-279	96906	121	1	MS35335-30	96906	108	4
S35206-280	96906	104	5	MS35335-30	96906	117	3
535206-280	96906	120	8	MS35335-30 MS35335-32	96906	90	3
335206-280	96906	127	12	MS35335-32 MS35335-32	96906		
S35206-281	96906		13			91	12
	54 6 000 000 000 000 000 000 000 000 000	56		MS35335-32	96906	100	5
S35206-284	96906	5	2	MS35335-32	96906	103	2
335207-261	96906	127	4	MS35335-32	96906	113	8
335207-263	96906	55	9	MS35335-32	96906	127	3
335207-263	96906	90	2	MS35335-32	96906	132	8
335207-263	96906	90	2	MS35335-33	96906	4	4
335207-263	96906	132	7	MS35335-33	96906	40	10
335207-265	96906	91	16	MS35335-33	96906	53	12
335207-266	96906	91	21	MS35335-33	96906	56	12
335207-269	96906	133	4	MS35335-33	96906	67	15
335207-270	96906	103	3	MS35335-33	96906	68	16
835207-279	96906	130	8	MS35335-33	96906	104	4
335207-280	96906	128	9	MS35335-33	96906	113	4
335207-280	96906	114	9	MS35335-33		200000000000000000000000000000000000000	
S35207-281 S35207-284	96906	100000000000000000000000000000000000000	25		96906	122	4
333201-209	70700	133	1	MS35335-33	96906	125	1

Manufacturers Part Number Cross Referened to Figure and Item Number — Continued

Part No.	FSCM	Fig. No.	Item No.	Part No.	FSCM	Fig. No.	Iter No
MS35335-34	96906	50	26	MS35489-19	96906	130	12
MS35335-34	96906	69	17	MS35489-20	96906	52	1
MS35335-34	96906	70	16	MS35489-20	96906	53	1
AS35335-35	96906	65	9	MS35489-23	96906	120	6
AS35338-25	96906	21	4	MS35489-23	96906	134	4
4S35338-25	96906	116	5	MS35490-11	96906	67	10
AS35338-41	96906	34	38	MS35490-17	96906	109	11
MS35338-41	96906	88	3	MS35490-17	96906	118	10
AS35338-41	96906	38	3	MS35490-8	96906	55	11
AS35338-42	96906	34	19	MS35490-9	96906	105	13
MS35338-43	96906	91	20	MS35649-202	96906	19	13
MS35338-43	96906	127	18	MS35649-202	96906	100	6
MS35338-44	96906	20	4	MS35649-262	96906	88	4
MS35338-44	96906	25	25	MS35649-262	96906	108	5
MS35338-44	96906	50	14	MS35649-262	96906	111	4
MS35338-44	96906	67	22	MS35649-262	96906	117	4
MS35338-44	96906	68	25	MS35649-262	96906	118	16
	96906	84	7	MS35649-282	96906	36	2
MS35338-44	96906	99	4	MS35649-282	96906	111	7
MS35338-44 MS35338-44	96906	100	8	MS35649-282	96906	116	6
MS35338-44 MS35338-44	96906	105	3	MS35649-282	96906	. 118	20
MS35338-44	96906	112	4	MS35649-282	96906	122	6
MS35338-44	96906	113	2	MS35650-302	96906	34	18
	96906	115	7	MS35650-302	96906	55	6
MS35338-44	96906	116	2	MS35650-302	96906	69	32
MS35338-44 MS35338-44	96906	127	11	MS35650-302	96906	70	32
	96906	128	8	MS35650-302	96906	91	13
MS35338-44	96906	59	6	MS35650-302	96906	127	
MS35338-45 MS35338-45	96906	61	2	MS35650-302	96906	133	(
MS35338-45	96906	63	2	MS35691-13	96906	105	10
MS35338-45	96906	94	4	MS35691-17	96906	2	2
MS35338-45	96906	126	18	MS35691-21	96906	12	13
MS35338-45	96906	127	8	MS35691-21	96906	23	3
MS35338-45	96906	132	4	MS35691-21	96906	115	13
MS35338-46	96906	12	12	MS35691-21	96906	116	9
MS35338-46	96906	23	4	MS35691-21	96906	116	13
MS35338-46	96906	25	2	MS35691-21	96906	123	1
MS35338-46	96906	31	3	MS35691-25	96906	61	3:
MS35338-46	96906	33	14	MS35691-5	96906	64	
MS35338-46	96906	42	13	MS35691-5	96906	98	
MS35338-46	96906	65	15	MS35692-1	96906	50	10
MS35338-46	96906	75	10	MS35692-30	96906	72	1
MS35338-46	96906	123	3	MS35692-30	96906	73	1
MS35338-47	96906	1	2	MS35692-37	96906	75	
MS35338-47	96906	60	2	MS35692-37	96906	128	
MS35338-47	96906	61	27	MS35692-45	96906	71	1
MS35338-47	96906	62	2	MS35692-53	96906	80	
MS35338-47	96906	77	3	MS35751-41	96906	25	
MS35338-47	96906	79	5	MS35751-41	96906	96	1
MS35338-48	96906	71	23	MS35751-41	96906	113	
MS35338-48	96906	78	2	MS35751-42	96906	25	1
MS35338-48	96906	128	4	MS35751-44	96906	26	1
MS35392-8	96906	74	4	MS35756-17	96906	153	1
MS35482-13	96906	57	4	MS35756-8	96906	29	1
MS35489-10	96906	19	1	MS35764-1032	96906	83	
MS35489-10	96906	68	7	MS35764-1048	96906	61	1 :
MS35489-10	96906	116	15	MS35769-18	96906	7	
MS35489-10 MS35489-14	96906	105	14	MS35769-18	96906	57	
MS35489-14 MS35489-14	96906	130	7	MS35769-18	96906	60	
MS35489-16	96906	51	1	MS35769-18	96906	62	
MS35489-19	96906	50	5	MS35782-5	96906	2	
MS35489-19	96906	53	8	MS35810-3	96906	65	
MS35489-19	96906	54	1	MS35842-10	96906	. 15	
TANDO TOTAL	96906	55	1	MS35842-10	96906	16	1

Manufacturers Part Number Cross Referened to Figure and Item Number - Continued

MS35842-10 MS35842-11 MS35842-12 MS35842-12 MS35842-12 MS35842-12 MS35842-13 MS35842-13 MS35842-13 MS35842-13 MS35842-13 MS35842-13 MS35842-13 MS35842-14 MS35842-14 MS35842-14 MS35842-14 MS35844-5 MS35844-5 MS35844-5 MS35844-5 MS35844-5 MS35844-5 MS35840-12 MS35840-12 MS35840-12 MS39020-1 MS3902	96906 96906	19 20 21 120 16 27 114 141 15 16 114 115 119 119 114 115 124 7	25 26 29 1 4 1 12 10 17 3 10 4 5 6 4 16 2 4	MS51858-10 MS51861-65C MS51922-1 MS51922-1 MS51922-13 MS51922-17 MS51922-21 MS51922-21 MS51922-21 MS51922-21 MS51922-21 MS51922-21 MS51922-21 MS51922-21 MS51922-29 MS51922-9 MS51922-9	96906 96906 96906 96906 96906 96906 96906 96906 96906 96906 96906 96906 96906	No.  100 121 84 116 96 92 25 69 70 75 83 93 125 83 113	No 2 10 5 17 4 5 15 24 24 6 4 4 9 15
MS35842-10 MS35842-11 MS35842-12 MS35842-12 MS35842-12 MS35842-13 MS35842-13 MS35842-13 MS35842-13 MS35842-13 MS35842-13 MS35842-13 MS35842-14 MS35842-14 MS35842-14 MS35842-14 MS35844-5 MS35844-5 MS35844-5 MS35844-5 MS35844-5 MS35844-5 MS35844-5 MS35844-5 MS35840-12 MS39020-1 MS39020-1 MS39020-1 MS39020-1 MS39020-1 MS39020-1 MS39020-1 MS39020-1 MS39020-1 MS39020-1 MS39020-1 MS39020-2 MS3901-2 MS3901-2 MS3901-2 MS39020-1 MS	96906 96906	21 120 16 27 114 141 15 16 114 115 119 119 114 115 124 7	26 29 1 4 1 12 10 17 3 10 4 5 6 4 16 2	MS51861-65C MS51922-1 MS51922-1 MS51922-13 MS51922-17 MS51922-21 MS51922-21 MS51922-21 MS51922-21 MS51922-21 MS51922-21 MS51922-21 MS51922-21 MS51922-21 MS51922-29 MS51922-9	96906 96906 96906 96906 96906 96906 96906 96906 96906 96906 96906	121 84 116 96 92 25 69 70 75 83 93 125 83	10 5 17 4 5 15 24 24 6 4 9
MS35842-11 MS35842-12 MS35842-12 MS35842-12 MS35842-13 MS35842-13 MS35842-13 MS35842-13 MS35842-13 MS35842-13 MS35842-13 MS35842-14 MS35842-14 MS35842-14 MS35842-14 MS35844-5 MS35844-5 MS35844-5 MS35844-5 MS35844-5 MS35844-5 MS35844-5 MS35844-5 MS35844-5 MS35844-5 MS35844-5 MS35844-5 MS35842-14 MS35842-13 MS35842-13 MS35842-13 MS35842-13 MS35842-13 MS35842-13 MS35842-13 MS35842-13 MS35842-13 MS35842-13 MS35842-13 MS35842-13 MS35842-13 MS35842-13 MS35842-13 MS35842-13 MS35842-14 MS35842-13 MS35842-13 MS35842-13 MS35842-13 MS35842-13 MS35842-13 MS35842-13 MS35842-13 MS35842-13 MS35842-13 MS35842-13 MS35842-13 MS35842-13 MS35842-14 MS35842-13 MS35842-13 MS35842-13 MS35842-13 MS35842-13 MS35842-13 MS35842-13 MS35842-13 MS35842-13 MS35842-13 MS35842-13 MS35842-13 MS35842-14 M	96906 96906	21 120 16 27 114 141 15 16 114 115 119 119 114 115 124 7	29 1 4 1 12 10 17 3 10 4 5 6 4 16 2	MS51922-1 MS51922-1 MS51922-13 MS51922-17 MS51922-21 MS51922-21 MS51922-21 MS51922-21 MS51922-21 MS51922-21 MS51922-21 MS51922-21 MS51922-29 MS51922-5 MS51922-9	96906 96906 96906 96906 96906 96906 96906 96906 96906 96906 96906	84 116 96 92 25 69 70 75 83 93 125 83 113	5 17 4 5 15 24 24 6 4 9
MS35842-12 MS35842-12 MS35842-13 MS35842-13 MS35842-13 MS35842-13 MS35842-13 MS35842-13 MS35842-13 MS35842-13 MS35842-14 MS35842-14 MS35842-14 MS35842-14 MS35844-5 MS35844-5 MS35844-5 MS35844-5 MS35844-5 MS35844-5 MS35844-5 MS35844-5 MS35844-5 MS35844-5 MS35844-5 MS35844-5 MS35844-5 MS35842-14 MS35842-13 MS35842-13 MS35842-13 MS35842-13 MS35842-13 MS35842-13 MS35842-13 MS35842-13 MS35842-13 MS35842-13 MS35842-14 MS35842-13 MS35842-13 MS35842-13 MS35842-13 MS35842-13 MS35842-13 MS35842-13 MS35842-13 MS35842-14 MS	96906 96906	120 16 27 114 141 15 16 114 115 119 119 114 115 124 7 57	1 4 1 12 10 17 3 10 4 5 6 4 16	MS51922-1 MS51922-13 MS51922-17 MS51922-21 MS51922-21 MS51922-21 MS51922-21 MS51922-21 MS51922-21 MS51922-21 MS51922-21 MS51922-29 MS51922-5 MS51922-9	96906 96906 96906 96906 96906 96906 96906 96906 96906 96906	116 96 92 25 69 70 75 83 93 125 83 113	17 4 5 15 24 24 6 4 4 9
4S35842-12 4S35842-13 4S35842-13 4S35842-13 4S35842-13 4S35842-13 4S35842-13 4S35842-13 4S35842-13 4S35842-13 4S35842-14 4S35842-14 4S35842-14 4S35842-14 4S35842-14 4S35842-14 4S35844-5 4S35844-5 4S35844-5 4S35844-5 4S35909-2 4S35909-2 4S3900-1 4S39020-1 4S3904-04 4S45904-68 4S45904-68 4S45904-68 4S45904-68 4S45904-68 4S45904-68 4S45904-68 4S45904-72 4S45904-72 4S45904-72 4S45904-72 4S45904-72 4S45904-72 4S45904-72 4S45904-72 4S45904-72 4S45904-72 4S45904-72 4S45904-72 4S45904-72 4S45904-72 4S45904-72 4S45904-72 4S45904-72 4S45904-73 4S45904-74 4S45904-76 4S4	96906 96906 96906 96906 96906 96906 96906 96906 96906 96906 96906 96906 96906 96906 96906 96906 96906 96906 96906	16 27 114 141 15 16 114 115 119 119 114 115 124 7	4 1 12 10 17 3 10 4 5 6 4 16 2	MS51922-13 MS51922-17 MS51922-21 MS51922-21 MS51922-21 MS51922-21 MS51922-21 MS51922-21 MS51922-21 MS51922-29 MS51922-5 MS51922-9	96906 96906 96906 96906 96906 96906 96906 96906 96906	96 92 25 69 70 75 83 93 125 83 113	4 5 15 24 24 6 4 4 9
4835842-12 4835842-12 4835842-13 4835842-13 4835842-13 4835842-13 4835842-13 4835842-13 4835842-13 4835842-13 4835842-13 4835842-14 4835842-14 4835842-14 4835842-14 4835842-14 4835842-14 5835842-14 5835842-14 5835842-15 5835842-15 5835842-15 5835842-16 5835842-17 5835842-18 5835842-19 5835842-19 5835842-19 5835842-19 5835842-19 5835842-19 5835842-19 5835842-19 5835842-19 5835842-19 5835842-19 5835842-19 5835842-19 5835842-19 5835842-19 5835842-19 5835842-19 5835842-10	96906 96906 96906 96906 96906 96906 96906 96906 96906 96906 96906 96906 96906 96906 96906 96906 96906 96906 96906	27 114 141 15 16 114 115 119 119 114 115 124 7	1 12 10 17 3 10 4 5 6 4 16	MS51922-17 MS51922-21 MS51922-21 MS51922-21 MS51922-21 MS51922-21 MS51922-21 MS51922-21 MS51922-29 MS51922-5 MS51922-9	96906 96906 96906 96906 96906 96906 96906 96906	92 25 69 70 75 83 93 125 83 113	5 15 24 24 6 4 4 9
4S35842-12 4S35842-13 4S35842-13 4S35842-13 4S35842-13 4S35842-13 4S35842-13 4S35842-13 4S35842-13 4S35842-14 4S35842-14 4S35842-14 4S35842-14 4S35842-14 4S35842-14 4S35844-5 4S35844-5 4S35844-5 4S35844-5 4S35844-5 4S35900-2 4S39020-1 4S39020-1 4S39020-1 4S39020-1 4S39020-1 4S39020-1 4S39020-1 4S39020-1 4S39020-1 4S39020-1 4S39020-1 4S39020-1 4S39020-1 4S39020-1 4S39020-1 4S39020-1 4S3904-08 4S45904-68 4S45904-68 4S45904-68 4S45904-68 4S45904-68 4S45904-68 4S45904-72 4S45904-72 4S45904-72 4S45904-72 4S45904-72 4S45904-72 4S45904-72 4S45904-72 4S45904-72 4S45904-72 4S45904-74 4S45904-74 4S45904-76 4	96906 96906 96906 96906 96906 96906 96906 96906 96906 96906 96906 96906 96906 96906 96906 96906 96906 96906	114 141 15 16 114 115 119 119 114 115 124 7	12 10 17 3 10 4 5 6 4 16	MS51922-21 MS51922-21 MS51922-21 MS51922-21 MS51922-21 MS51922-21 MS51922-21 MS51922-29 MS51922-5 MS51922-9	96906 96906 96906 96906 96906 96906 96906 96906	25 69 70 75 83 93 125 83 113	15 24 24 6 4 4 9
4S35842-12 4S35842-13 4S35842-13 4S35842-13 4S35842-13 4S35842-13 4S35842-13 4S35842-13 4S35842-14 4S35842-14 4S35842-14 4S35842-14 4S35842-14 4S35844-5 4S35844-5 4S35844-5 4S35844-5 4S35844-5 4S35909-2 4S39020-1 4S39020-1 4S39020-1 4S39020-1 4S39020-1 4S39020-1 4S39020-1 4S39020-1 4S39020-1 4S39020-1 4S39020-1 4S39020-1 4S39020-1 4S39020-1 4S39020-1 4S39020-1 4S3904-0 4S3904-0 4S45904-68 4S45904-68 4S45904-68 4S45904-68 4S45904-68 4S45904-68 4S45904-72 4S45904-73 4S45904-74 4S45904-74 4S45904-76 4S45	96906 96906 96906 96906 96906 96906 96906 96906 96906 96906 96906 96906 96906 96906 96906 96906 96906	141 15 16 114 115 119 119 114 115 124 7	10 17 3 10 4 5 6 4 16	MS51922-21 MS51922-21 MS51922-21 MS51922-21 MS51922-21 MS51922-21 MS51922-29 MS51922-5 MS51922-9	96906 96906 96906 96906 96906 96906 96906	69 70 75 83 93 125 83 113	24 24 6 4 4 9
4S35842-13 4S35842-13 4S35842-13 4S35842-13 4S35842-13 4S35842-13 4S35842-13 4S35842-14 4S35842-14 4S35842-14 4S35842-14 4S35842-14 4S35844-5 4S35844-5 4S35844-5 4S35844-5 4S35909-2 4S3909-2 4S3900-1 4S39020-1 4S39020-1 4S39020-1 4S39020-1 4S39020-1 4S39020-1 4S39020-1 4S39020-2 4S39171-2 4S39171-2 4S39177-2 4S45904-68 4S45904-68 4S45904-68 4S45904-68 4S45904-68 4S45904-68 4S45904-68 4S45904-72 4S45904-73 4S45904-74 4S45904-74 4S45904-76 4S45904-7	96906 96906 96906 96906 96906 96906 96906 96906 96906 96906 96906 96906 96906 96906 96906 96906	15 16 114 115 119 119 114 115 124 7	17 3 10 4 5 6 4 16 2	MS51922-21 MS51922-21 MS51922-21 MS51922-21 MS51922-21 MS51922-29 MS51922-5 MS51922-9	96906 96906 96906 96906 96906 96906	70 75 83 93 125 83 113	24 6 4 4 9
4S35842-13 4S35842-13 4S35842-13 4S35842-13 4S35842-13 4S35842-14 4S35842-14 4S35842-14 4S35842-14 4S35844-5 4S35844-5 4S35844-5 4S35844-5 4S35844-5 4S35844-5 4S35844-5 4S35844-5 4S35844-5 4S35844-5 4S35909-2 4S39020-1 4S39020	96906 96906 96906 96906 96906 96906 96906 96906 96906 96906 96906 96906 96906 96906 96906	16 114 115 119 119 114 115 124 7	3 10 4 5 6 4 16 2	MS51922-21 MS51922-21 MS51922-21 MS51922-21 MS51922-29 MS51922-5 MS51922-9	96906 96906 96906 96906 96906 96906	75 83 93 125 83 113	6 4 4 9 15
IS35842-13       9         IS35842-13       9         IS35842-13       9         IS35842-14       9         IS35842-14       9         IS35842-14       9         IS35844-5       9         IS35844-5       9         IS35844-5       9         IS35844-5       9         IS35909-2       9         IS35909-1       9         IS35900-1       9         IS39020-1       9         IS39020-1       9         IS39020-1       9         IS39020-1       9         IS39020-1       9         IS39020-1       9         IS39040-1       9         IS39040-2       9         IS3904-1       9         IS3904-2       9         IS3904-2       9         IS3904-2       9         IS3904-2       9         IS3904-8       9         IS	96906 96906 96906 96906 96906 96906 96906 96906 96906 96906 96906 96906 96906 96906	114 115 119 119 114 115 124 7	10 4 5 6 4 16 2	MS51922-21 MS51922-21 MS51922-21 MS51922-29 MS51922-5 MS51922-9	96906 96906 96906 96906 96906	83 93 125 83 113	4 4 9 15
IS35842-13       9         IS35842-13       9         IS35842-14       9         IS35842-14       9         IS35842-14       9         IS35842-14       9         IS35844-5       9         IS35844-5       9         IS35844-5       9         IS35844-5       9         IS35909-2       9         IS35902-1       9         IS39020-1       9         IS3904-2       8         IS3904-2       9         IS3904-6       9         IS45904-6       9         IS45904-7       9         IS45904-7       9         IS459	96906 96906 96906 96906 96906 96906 96906 96906 96906 96906 96906	115 119 119 114 115 124 7 57	4 5 6 4 16 2	MS51922-21 MS51922-21 MS51922-29 MS51922-5 MS51922-9	96906 96906 96906 96906	93 125 83 113	4 9 15
IS35842-13       9         IS35842-14       9         IS35842-14       9         IS35842-14       9         IS35842-14       9         IS35844-5       9         IS35844-5       9         IS35844-5       9         IS35844-5       9         IS35909-2       9         IS35902-1       9         IS39020-1       9         IS3904-2       9         IS3904-2       9         IS3917-2       9         IS3904-2       9         IS3904-6       9         IS45904-68       9         IS45904-68       9         IS45904-72       9         IS45904-72       9         IS45904-72       9         IS45904-72       9	96906 96906 96906 96906 96906 96906 96906 96906 96906 96906	119 119 114 115 124 7 57	5 6 4 16 2	MS51922-21 MS51922-29 MS51922-5 MS51922-9	96906 96906 96906	125 83 113	9 15
S35842-13   93   S35842-14   94   S35842-14   95   S35842-14   96   S35842-14   96   S35844-5   96   S35844-5   96   S35844-5   96   S35844-5   96   S35844-5   96   S358902-1   96   S39020-1   96   S39020-2   81   S39020-2   96   S45904-62   96   S45904-64   96   S45904-68   96   S45904-68   96   S45904-68   96   S45904-68   96   S45904-68   96   S45904-72   96   S45904-73   96   S45904-74   96   S45904-74   96   S45904-74   96   S45904-74   96   S45904-74   96   S45904-76   96   S45904-7	96906 96906 96906 96906 96906 96906 96906 96906 96906	119 114 115 124 7 57	6 4 16 2	MS51922-29 MS51922-5 MS51922-9	96906 96906	83 113	15
S35842-14   93535842-14   93535842-14   93535842-14   93535844-5   93535844-5   93535844-5   93535844-5   93535844-5   93535844-5   93535844-5   93535844-5   93535844-5   93535844-5   93535844-5   935359020-1   93539020-1   93539020-1   93539020-1   93539020-1   93539020-1   93539020-2	96906 96906 96906 96906 96906 96906 96906 96906	114 115 124 7 57	4 16 2	MS51922-5 MS51922-9	96906	113	
S35842-14   993   S35842-14   993   S35844-5   993   S35902-1   993   S39020-1   993   S39020-1   993   S39020-1   993   S39020-1   993   S39020-1   993   S39020-2   8139171-2   993   S39021-2   993   S39021-	96906 96906 96906 96906 96906 96906 96906 96906	115 124 7 57	16 2	MS51922-9			
\$335842-14 \$35844-5 \$35844-5 \$35844-5 \$358844-5 \$358909-2 \$35909-2 \$359020-1 \$39020-1 \$39020-1 \$39020-1 \$39020-2 \$39020-1 \$39020-2 \$39020-2 \$39020-2 \$39020-2 \$39020-2 \$39020-3 \$39020-2 \$39020-2 \$39020-2 \$39020-2 \$39062-2 \$39171-2 \$39176-2 \$39176-2 \$45904-68 \$45904-68 \$45904-68 \$45904-68 \$45904-68 \$45904-68 \$45904-72 \$45904-72 \$45904-72 \$45904-72 \$45904-72 \$45904-72 \$45904-72 \$45904-72 \$45904-72 \$45904-72 \$45904-72 \$45904-72 \$45904-72 \$45904-72 \$45904-72 \$45904-74 \$45904-74 \$45904-74 \$45904-74	96906 96906 96906 96906 96906 96906 96906	124 7 57	2		96906		
S35844-5   96   S35844-5   96   S35844-5   96   S35844-5   96   S35909-2   96   S359020-1   96   S39020-1   96   S39020-1   96   S39020-1   96   S39020-1   96   S39020-2   S39020-2   S39020-2   S39062-2   S39171-2   96   S39177-2   96   S39177-2   96   S45904-68   96   S45904-72   96   S45904-74   96   S45904-76   96   S45904	96906 96906 96906 96906 96906 96906	7 57	2000	MCC1000 0		11	12
S35844-5   96   S35844-5   96   S35844-5   96   S35844-5   96   S35909-2   96   S35910-2   96   S39020-1   96   S39020-1   96   S39020-1   96   S39020-1   96   S39020-2   81   S39020-2   81   S39020-2   81   S39020-2   81   S39020-2   81   S39020-2   S39171-2   96   S39171-2   96   S39177-2   96   S45904-60   96   S45904-68   96   S45904-72   96   S45904-74   96   S45904-76	96906 96906 96906 96906 96906	57	1	MS51922-9	96906	25	7
\$335844-5 \$335844-5 \$335909-2 \$35909-2 \$399020-1 \$39020-1 \$39020-1 \$39020-3 \$39020-2 \$39020-2 \$39062-2 \$39171-2 \$39176-2 \$39177-2 \$45904-68 \$45904-68 \$45904-68 \$45904-68 \$45904-68 \$45904-68 \$45904-68 \$45904-68 \$45904-72 \$45904-74 \$45904-74 \$45904-74 \$6645904-74 \$6645904-74 \$665904-74 \$665904-74 \$665904-74 \$665904-74 \$665904-74 \$665904-74 \$665904-76	96906 96906 96906 96906		4	MS51922-9	96906	25	16
\$335844-5 \$35909-2 \$35909-2 \$399020-1 \$39020-1 \$39020-1 \$39020-3 \$39020-2 \$39020-2 \$39020-2 \$39062-2 \$39171-2 \$39176-2 \$39177-2 \$45904-60 \$45904-68 \$45904-68 \$45904-68 \$45904-68 \$45904-68 \$45904-68 \$45904-68 \$45904-72 \$45904-74 \$45904-74 \$45904-74 \$66904-74 \$66904-74 \$66904-76	96906 96906 96906	V.22	10	MS51922-9	96906	85	15
S35909-2 S35910-2 S39920-1 S39020-1 S39020-1 S39020-3 S39021-2 S39062-2 S39169-12 S39177-2 S45904-60 S45904-68 S455904-68 S45904-68 S45904-68 S45904-68 S45904-68 S45904-68 S45904-68 S45904-72 S45904-74 S65904-76	96906 96906 96906	60	16	MS51922-9	96906	86	
S35910-2 S39020-1 S39020-1 S39020-1 S39020-3 S39021-2 S39062-2 S39171-2 S39176-2 S39177-2 S45904-60 S45904-68 S45904-68 S45904-68 S45904-68 S45904-68 S45904-68 S45904-68 S45904-68 S45904-72 S45904-72 S45904-72 S45904-72 S45904-72 S45904-72 S45904-72 S45904-72 S45904-72 S45904-72 S45904-72 S45904-72 S45904-72 S45904-72 S45904-72 S45904-72 S45904-72 S45904-72 S45904-72 S45904-74 S45904-74 S45904-74 S45904-74 S45904-74 S45904-74 S45904-74 S45904-74 S45904-74 S45904-74 S45904-74 S45904-74 S45904-74 S45904-74 S45904-74 S45904-74 S45904-76	96906 96906	62	14	MS51922-9	96906	96	10
S39020-1 S39020-1 S39020-1 S39020-3 S39021-2 S39062-2 S39171-2 S39176-2 S39177-2 S45904-60 S45904-68 S45904-68 S45904-68 S45904-68 S45904-68 S45904-68 S45904-72 S45904-74 S45904-74 S45904-74 S45904-74 S45904-74 S45904-74 S45904-74 S45904-74 S45904-74 S45904-74 S65904-76	96906	33	5	MS51922-9	96906	27.5	14
S39020-1 S39020-1 S39020-3 S39021-2 S39062-2 S39169-12 S39171-2 S39176-2 S39177-2 S45904-60 S45904-68 S45904-68 S45904-68 S45904-68 S45904-68 S45904-68 S45904-72 S45904-74 S45904-74 S45904-74 S45904-74 S45904-74 S45904-74 S45904-74 S45904-74 S45904-74 S45904-74 S65904-76		33	6	MS51922-9		98	13
S39020-1 S39020-3 S39021-2 S39062-2 S39169-12 S39171-2 S39177-2 S45904-60 S45904-68 S45904-68 S45904-68 S45904-68 S45904-68 S45904-68 S45904-68 S45904-72 S45904-74 S45904-74 S45904-74 S45904-74 S45904-74 S45904-74 S45904-74 S45904-74 S45904-74 S45904-74 S45904-74 S45904-74 S45904-74 S45904-74 S45904-74 S45904-74 S45904-76	2000	41	4	MS51922-9	96906	113	15
S39020-1 S39020-3 S39021-2 S39062-2 S39169-12 S39171-2 S39177-2 S45904-60 S45904-68 S45904-68 S45904-68 S45904-68 S45904-68 S45904-68 S45904-68 S45904-68 S45904-72 S45904-74 S65904-74 S66904-74 S66904-74 S66904-74 S67904-76	96906	42	6	MS51922-9 MS51928-10	96906	127	16
\$39020-3 \$39021-2 \$39062-2 \$39169-12 \$39171-2 \$39176-2 \$39177-2 \$45904-60 \$45904-68 \$45904-68 \$45904-68 \$45904-68 \$45904-68 \$45904-68 \$45904-72 \$45904-74 \$45904-74	06906	56	2		96906	52	8
\$39021-2 \$39062-2 \$39169-12 \$39171-2 \$39176-2 \$39177-2 \$45904-60 \$45904-68 \$45904-68 \$45904-68 \$45904-68 \$45904-68 \$45904-68 \$45904-68 \$45904-72 \$45904-74 \$45904-74 \$45904-74	06906	56	7	MS51928-10	96906	52	11
\$39062-2 \$39169-12 \$39171-2 \$39176-2 \$39177-2 \$45904-60 \$45904-68 \$45904-68 \$45904-68 \$45904-68 \$45904-68 \$45904-68 \$45904-72 \$45904-74 \$45904-74 \$45904-74	6906	134	2	MS51928-10	96906	53	6
\$39169-12	1349			MS51928-3	96906	54	2
839171-2 839176-2 839177-2 845904-60 845904-68 845904-68 845904-68 96845904-68 969845904-68 96998645904-72 969998645904-72 969998645904-72 969998645904-72 969998645904-72 9699999999999999999999999999999999999	6906	111	5	MS51928-3	96906	55	2
\$39176-2 \$39177-2 \$45904-60 \$45904-68 \$45904-68 \$45904-68 \$45904-68 \$45904-68 \$45904-68 \$45904-72 \$45904-72 \$45904-72 \$45904-72 \$45904-72 \$45904-72 \$45904-72 \$45904-72 \$45904-72 \$45904-72 \$45904-74 \$45904-74 \$45904-74 \$45904-74 \$45904-74 \$45904-74 \$45904-74 \$45904-76	6906	112	9	MS51928-3	96906	68	11
\$39177-2 \$45904-60 \$45904-68 \$45904-68 \$45904-68 \$45904-68 \$45904-68 \$45904-68 \$45904-68 \$45904-72 \$45904-72 \$45904-72 \$45904-72 \$45904-72 \$45904-72 \$45904-72 \$45904-72 \$45904-74 \$45904-74 \$45904-74 \$45904-74 \$45904-74 \$45904-74 \$45904-76	6906	112	1	MS51928-5	96906	53	10
\$45904-60 \$45904-68 \$45904-68 \$45904-68 \$45904-68 \$45904-68 \$45904-68 \$45904-68 \$45904-72 \$45904-72 \$45904-72 \$45904-72 \$45904-72 \$45904-72 \$45904-72 \$45904-74 \$45904-74 \$45904-74 \$45904-74 \$45904-76		112	11	MS51928-8	96906	52	7
\$45904-68 96 \$45904-68 96 \$45904-68 96 \$45904-68 96 \$45904-68 96 \$45904-68 96 \$45904-72 96 \$45904-72 96 \$45904-72 96 \$45904-72 96 \$45904-72 96 \$45904-74 96 \$45904-74 96	6906	112	10	MS51928-8	96906	54	4
\$45904-68 96 \$45904-68 96 \$45904-68 96 \$45904-68 96 \$45904-68 96 \$45904-72 96 \$45904-72 96 \$45904-72 96 \$45904-72 96 \$45904-72 96 \$45904-72 96 \$45904-74 96 \$45904-74 96 \$45904-74 96 \$45904-76 96	6906	40	11	MS51928-8	96906	55	4
\$45904-68 96 \$45904-68 96 \$45904-68 96 \$45904-68 96 \$45904-68 96 \$45904-72 96 \$45904-72 96 \$45904-72 96 \$45904-72 96 \$45904-72 96 \$45904-72 96 \$45904-74 96 \$45904-74 96	6906	51	20	MS51937-8	96906	2	1
\$45904-68 96 \$45904-68 96 \$45904-68 96 \$45904-72 96 \$45904-72 96 \$45904-72 96 \$45904-72 96 \$45904-72 96 \$45904-72 96 \$45904-74 96 \$45904-74 96 \$45904-74 96	6906	52	22	MS51939-1	96906	85	7
\$45904-68 96 \$45904-68 96 \$45904-72 96 \$45904-72 96 \$45904-72 96 \$45904-72 96 \$45904-72 96 \$45904-72 96 \$45904-72 96 \$45904-74 96 \$45904-74 96 \$45904-74 96	6906	53	21	MS51939-1	96906	86	6
545904-68 96 545904-72 96 545904-72 96 545904-72 96 545904-72 96 545904-72 96 545904-72 96 545904-73 96 545904-74 96 545904-74 96 545904-74 96 545904-76 96	6906	109	5	MS51939-1	96906	91	11
845904-72 96 845904-72 96 845904-72 96 845904-72 96 845904-72 96 845904-72 96 845904-72 96 845904-73 96 845904-74 96 845904-74 96 845904-74 96	6906	116	22	MS51939-2	96906	91	
645904-72 96 645904-72 96 645904-72 96 645904-72 96 645904-72 96 645904-72 96 645904-73 96 645904-74 96 645904-74 96 645904-76 96	6906	118	4	MS51941-5	96906	127	4
345904-72 96 345904-72 96 345904-72 96 345904-72 96 345904-72 96 345904-73 96 345904-74 96 345904-74 96 345904-74 96	6906	50	28	MS51959-46	96906		22
345904-72 96 345904-72 96 345904-72 96 345904-72 96 345904-73 96 345904-74 96 345904-74 96 345904-76 96	6906	51	16	MS51967-2		44	13
645904-72 96 645904-72 96 645904-72 96 645904-73 96 645904-74 96 645904-74 96 645904-76 96	6906	52	18	MS51967-2	96906	20	3
645904-72 96 645904-72 96 645904-72 96 645904-73 96 645904-74 96 645904-74 96 645904-76 96	6906	53	18	MS51967-2	96906	21	3
645904-72 96 645904-72 96 645904-73 96 645904-74 96 645904-74 96 645904-76 96	6906	69	16		96906	25	26
445904-72 96 45904-73 96 45904-74 96 45904-74 96 45904-76 96	6906	70	15	MS51967-2	96906	50	10
45904-73 96 45904-74 96 45904-74 96 45904-76 96	6906	132	100000	MS51967-2	96906	51	13
45904-74 969 45904-74 969 45904-76 969	6906	0.75533435	3	MS51967-2	96906	52	15
45904-74 969 45904-76 969	17100100	104	16	MS51967-2	96906	54	5
45904-76 969		18	11	MS51967-2	96906	55	14
	100000000000000000000000000000000000000	19	12	MS51967-2	96906	56	16
45904-76 969	26.020(pt)	42	11	MS51967-2	96906	109	4
	6906	45	6	MS51967-2	96906	112	3
	5906	47	6	MS51967-2	96906	115	6
	5906	2	5	MS51967-2	96906	116	16
	5906	70	9	MS51967-2	96906	118	5
	5906	28	4	MS51967-2	96906	120	
	5906	49	1	MS51967-2	96906	5.005.73	11
51085-1 969	5906	112	2	MS51967-2	96906	121	3
51106-451 969	5906	80	4	MS51967-2	25002500000	125	2
		112	8	MS51967-2 MS51967-2	96906	126	15
	5906	78	3		96906	127	13
		74	6	MS51967-2	96906	130	5
, , ,	5906	74		MS51967-5	96906	121	8
51849-32 969		34	39	MS51967-5 MS51967-5	96906 96906	122 126	13 19

Manufacturers Part Number Cross Referened to Figure and Item Number — Continued

Part No.	FSCM	Fig. No.	Item No.	Part No.	FSCM	Fig. No.	Item No.
MS51967-5	96906	127	9	MS90725-32	96906	127	7
AS51967-8	96906	29	12	MS90725-33	96906	85	18
	96906	42	14	MS90725-33	96906	86	11
AS51967-8	1.0000000000000000000000000000000000000	131	1	MS90725-34	96906	126	21
AS51967-8	96906	77	4	MS90725-35	96906	86	12
AS51968-11	96906		4		96906	98	1
IS51968-11	96906	79		MS90725-35		124	4
IS51968-14	96906	78	1	MS90725-36	96906	14	5
AS51968-15	96906	71	22	MS90725-38	96906		17
/IS51968-2	96906	41	10	MS90725-38	96906	70	
4S51968-2	96906	99	3	MS90725-38	96906	106	5
AS51968-2	96906	100	7	MS90725-39	96906	27	7
AS51968-2	96906	114	6	MS90725-4	96906	40	9
AS51968-2	96906	133	3	MS90725-4	96906	53	11
AS51968-5	96906	6	3	MS90725-4	96906	116	1
MS51968-5	96906	26	5	MS90725-42	96906	104	15
AS51968-5	96906	44	18	MS90725-45	96906	70	11
	96906	94	5	MS90725-5	96906	68	18
MS51968-5		550000	1	MS90725-5	96906	70	36
AS51968-6	96906	61	1	MS90725-5	96906	105	4
AS51968-6	96906	63		MS90725-5 MS90725-5	96906	112	13
AS51968-8	96906	31	4		96906	113	1
MS51968-8	96906	98	12	MS90725-5		116	14
MS51970-3	96906	25	3	MS90725-5	96906		15
MS51988-10	96906	60	18	MS90725-5	96906	122	
MS51988-10	96906	62	17	MS90725-5	96906	126	12
MS51988-10	96906	63	27	MS90725-5	96906	130	3
MS51988-10	96906	71	20	MS90725-57	96906	45	7
MS51988-10	96906	73	4	MS90725-57	96906	46	9
MS51988-10	96906	80	22	MS90725-57	96906	47	8
MS51988-12	96906	71	13	MS90725-59	96906	65	14
	96906	97	5	MS90725-6	96906	52	8
MS51988-3	A 27 S O 57 S O	124	5	MS90725-6	96906	52	23
MS51988-5	96906		3	MS90725-6	96906	81	4
MS51988-5	96906	125			96906	84	2
MS51988-7	96906	73	10	MS90725-6	96906	104	12
MS51988-7	96906	80	11	MS90725-6		113	12
MS53048-9	96906	103	5	MS90725-6	96906		5
MS53049-1	96906	103	4	MS90725-6	96906	121	
MS53069-1	96906	74	1	MS90725-60	96906	65	10
MS53069-1	96906	81	1	MS90725-61	96906	33	13
MS75004-1	96906	50	3	MS90725-61	96906	80	9
MS75021-2	96906	56	10	MS90725-62	96906	75	9
	96906	130	2	MS90725-8	96906	33	10
MS9025-20	96906	104	2	MS90725-8	96906	118	3
MS90707-4025	100000000	733	11	MS90725-87	96906	61	33
MS90725-1	96906	121	6	MS90725-89	96906	77	6
MS90725-10	96906	109		MS90725-9	96906	112	7
MS90725-108	96906	26	20		96906	77	6
MS90725-11	96906	116	4	MS90725-95		60	6
MS90725-29	96906	122	10	MS90726-101	96906		6
MS90725-29	96906	132	2	MS90726-103	96906	77	
MS90725-3	96906		and the co	MS90726-103	96906	80	1
MS90725-3	96906	21	12	MS90726-117	96906	78	4
MS90725-3	96906	21	12	MS90726-119	96906	78	5
MS90725-3	96906	54	8	MS90726-120	96906	78	5
MS90725-3 MS90725-3	96906	115	9	MS90726-121	96906	78	5
	96906	116	20	MS90726-127	96906	78	4
MS90725-3		30	5	MS90726-135	96906	3	2
MS90725-31	96906	70	19		96906	83	17
MS90725-31	96906			MS90726-190	96906	43	15
MS90725-31	96906	121	9	MS90726-27		43	17
MS90725-31	96906	122	14	MS90726-29	96906		16
MS90725-31	96906	132	6	MS90726-29	96906	44	
MS90725-32	96906	11	10	MS90726-29	96906	50	25
MS90725-32	96906	85	17	MS90726-33	96906	18	10
MS90725-32	96906	124	3		96906	19	11
MS90725-32	96906	125	10	MS90726-33			
MS90725-32	96906	126	16	MS90726-34	96906	28	1

Manufacturers Part Number Cross Referened to Figure and Item Number - Continued

Part No.	FSCM	Fig. No.	Item No.	Part No.	FSCM	Fig.	Item No
MS90726-34	96906	94	1	10884971	19207	119	4
MS90726-37	96906	59	5	10884982	19207	29	3
1S90726-38	96906	69	18	10884982	19207	131	2
IS90726-4	96906	67	21	10884984	19207	8	3
IS90726-4	96906	68	24	10884988	19207	1	
IS90726-5	96906	32	4	10884989	19207	25	1
S90726-5	96906	39	1	10884989	19207	113	11
IS90726-5	96906	68	22	10884990	19207		6
IS90726-5	96906	133	10	10884990	19207	25	16
IS90726-59	96906	25	13	10885003	19207	113 126	16
IS90726-59	96906	125	7	10885004	19207		10
IS90726-6	96906	88	14	10885005	19207	127	24
IS90726-62	96906	25	21	10885006	19207	127	23
IS90726-62	96906	98	7	10885007	19207	127	17
IS90726-62	96906	125	13	10885008		127	17
IS90726-64	96906	93	5	10885009	19207	148	10
IS90726-64	96906	98	3	10885011	19207	126	7
IS90726-69	96906	69	12	10885012	19207	126	1
S90726-69	96906	75	3	10885012	19207	148	9
IS90726-8	96906	64	4	10885015-1	19207	126	11
IS90726-85	96906	92	9	10885028	19207	114	5
IS90726-88	96906	1	4		19207	84	13
IS90726-90	96906	62	6	10885047	19207	61	22
IS90726-93	96906	77		10885047	19207	63	22
S90726-94	96906	77	6	10885048	19204	61	23
S90726-94	96906		7	10885048	19204	63	23
S90726-96	96906	80	1	10885102	19207	29	2
S90726-98	96906	60 77	9	10885110	19207	29	5
S90726-98	96906		2	10885110	19207	131	7
S90727-123	96906	79	1	10885111	19207	29	10
S90727-66	96906	71	21	10885112	19207	63	26
S90727-69	96906	71	8	10885113	19207	63	16
S90727-71	96906	72	9	10885113	19207	72	12
S90727-84	96906	72	1	10885113	19207	73	9
S90727-84	96906	60	1	10885150	19207	83	14
S90727-84 S90727-86		62	1	10885154	19207	49	7
S90727-86	96906	57	8	10885159	19207	72	2
S90727-86	96906	64	11	10885160	19207	72	2
S90727-86 S90727-90	96906	80	23	10885161	19207	72	3
S90727-90 S90727-90	96906	29	9	10885162	19207	72	3
S90727-90 S90727-92	96906	131	8	10885163	19207	72	15
	96906	80	19	10885163	19207	73	5
S90727-95	96906	73	1	10885166	19207	72	10
S90727-97	96906	80	18	10885166	19207	73	15
590727-99	96906	71	14	10885167	19207	72	7
590728-5	96906	67	16	10885168	19207	72	8
590728-5	96906	68	17	10885503	19207	69	31
590728-64	96906	29	4	10885504	19207	69	3
590728-64	96906	131	3	10885508	19207	69	14
59160-14	96906	76	1	10885508	19207	70	13
9379-2	96906	12	7	10885510	19207	69	30
39379-2	96906	19	9	10885510	19207	70	29
3516-1-1	81349	36	21	10885511	19207	69	10
3516-1-1	81349	118	23	10885514	19207	11	5
REF	33333	74	7	10885517	19207	70	14
1804	03477	9	5	10885517	19207	69	15
859	19728	34	24	10885518	19207	69	28
374979	19207	48	4	10885518	19207	70	27
882088	19207	40	8	10885522	18876	26	19
82088	19207	52	3	10885522	18876	29	8
382088	19207	53	22	10885522	18876	131	6
884934	19207	124	1	10885524	19207	29	7
84943	19207	111	2	10885540	19207	57	5
884969-1	19207	114	11	10885540	19207	64	8
884970	19207	130	8	10885549	19207	89	1

Manufacturers Part Number Cross Referened to Figure and Item Number — Continued

Part No.	FSCM	Fig. No.	Item No.	Part No.	FSCM	Fig. No.	Ite:
0885551	19207	112	6	10944427	19207	91	9
0885561	19207	108	2	10945121-1	19207	91	14
0885561	19207	117	1	10945121-2	19207	91	10
	19207	60	14	10947439	19207	132	1
0885570		62	13	10947517-1	19207	131	4
0885570	19207				19207	60	3
0886344-3	19207	19	27	10950772		62	3
0920608	19207	116	24	10950772	19207		17
0921812	19207	111	8	10950775	19207	115	
0921819	19207	72	14	10950776	19207	85	4
0921821	19207	108	1	10950781	19207	129	
0921829	19207	128	15	10950782	19207	13	10
0921830	19207	128	1	10950783	19207	13	12
0921833	19207	128	3	10950785	19207	13	14
0921834	19207	128	14	10950786	19207	92	3
	19207	128	7	10950807	19207	134	3
0921841			14	10950807	19207	29	21
0921842	19207	72			19207	98	10
0921848	19207	128	12	10950816		99	1
0921849	19207	128	11	10950816	19207		
0921860	19207	74	2	10950818	19207	98	15
0921883	19207	82		10950821	19207	107	1
0921884	19207	82	3	10950822	19207	107	4
0921885	19207	82	1	10950831	19207	29	2
0921886	19207	82	2	10950833-2	19207	50	32
	19207	26	1	10950839	19207	127	20
0921887		18	2	10950842	19207	102	14
0921892	19207		23	10950854	19207	123	1
0921892	19207	20			19207	71	24
0921892	19207	21	26	10950856-1		71	24
10921892	19207	27	27	10950856-2	19207		
10921893	19207	29	1	10950856-3	19207	71	24
10921895	19207	65	11	10950857	19207	83	10
10921897	19207	65	8	10950858-1	19207	83	3
10921898	19207	49	6	10950858-2	19207	83	1
10921905-1	19207	88	2	10950859	19207	83	1 2
	19207	108	3	10950861	19207	98	11
10921905-1		117	2	10950870	19207	93	1 2
10921905-1	19207		23	10950883	19207	94	10
10921906	19207	102		10950884	19207	94	
10921908	19207	11	13		19207	94	1
10929868	19207	29	17	10950885		94	
10930164	19207	81	5	10950886	19207		
10936812	19207	124	6	10950887	19207	94	
10936838	19207	88	8	10950888	19207	94	
10936840	19207	88	7	10950889	19207	94	1
10936870	19207	107	1	10950890-1	19207	90	
	19207	107	4	10950890-2	19207	91	1
10936882		128	10	10950891-2	19207	91	1
10939501	19207		177, 200	10950891-3	19207	90	1
10939502	19207	128	10	10950891-3	19207	91	1
10939509	19207	80	5		7.5 (0.650 pp.) (0.65)	90	
10939513	19207	67	18	10950950	19207	119	
10939520	18876	133	9	10950978-10	19207		
10939535	19207	109	13	10950980	19207	51	
10939547	19207	127	21	10950980	19207	51	
10939551-1	19207	116	10	10950981	19207	54	1
10939551-2	19207	115	11	10950982	19207	7	
10939563-7	19207	120	7	10950984	19207	13	
	19207	120	5	10950985	19207	107	
10939563-8			3	10950992	19207	51	1
10939569	19207	114		10950992	19207	52	1
10939570	19207	115	2		19207	53	1
10939572	19207	119	3	10950992			
10939573	19207	118	1	11588723-2	19207	BULK	
10939576	19207	113	13	11598841	19207	96	1
10939581	19207	17	7	11598847	19207	90	
10939599	19207	119	8	11598849	19207	88	
10737377	19207	50	1	11598850	19207	95	

Manufacturers Part Number Cross Referened to Figure and Item Number — Continued

11598859       192         11598866       192         11598875-1       192         11598880       192         11598880       192         11598906       192         11598910       192         11598911       192         11598914-1       192         11598915       192         11598916       192         11598917       192         11598918       192         11598921       192         11598922       192         11598923       192         11598926       192         11598927       192         11598930       192         11598950       192         11598951-1       192         11598951-2       192         11598966       192         11598977       192         115989878       192         115989879       192         115989891       192         11598992       192         11599001       192         11599002       192         11599021       192         11599021       192         11599021	07 96 07 96 07 96 07 96 07 95 07 95 07 95 07 96 07 96 07 96 07 96 07 96 07 96 07 96 07 96 07 107 107 107 107 107 15 16 07 88 07 72 07 72 07 72 07 65	1 11 6 3 20 12 7 6 12 10 10 8 1 4 11 11 10 12 1 1	11630414 11630417 11630418 11630420 11630420 11630437-1 11630456 11630463-3 11630490-3 11630490-3 11630491-1 11630491-2 11630492 11630493 11630494-1 11630494-2 11630497	19207 19207 19207 19207 19207 19207 19207 19207 19207 19207 19207 19207 19207 19207 19207 19207 19207	117 7 26 25 125 129 129 97 91 67 90 108 90 108 90	No. 1 6 8 24 5 6 5 1 7 7 20 10 18 4 17 7 7 9
1598875-1	07 96 07 96 07 96 07 25 07 125 07 95 07 95 07 96 07 96 07 96 07 96 07 96 07 107 107 107 107 1307 143 07 43 07 15 07 16 07 88 07 72 07 72 07 65	6 3 20 12 7 6 12 10 10 8 1 4 11 10 12 1	11630418 11630420 11630420 11630437-1 11630437-2 11630456 11630463-3 11630490-3 11630490-3 11630491-1 11630491-2 11630492 11630493 11630494-1 11630494-2	19207 19207 19207 19207 19207 19207 19207 19207 19207 19207 19207 19207 19207 19207 19207	7 26 25 125 129 129 97 91 67 90 108 90 108 90	6 8 24 5 6 5 1 7 20 10 18 4 17 7
1598875-2 1598880 192 1598880 193 1598906 193 1598910 193 1598911 193 1598914-1 1598914-2 1598915 1598922 1598925 1598926 1598926 1598930 192 1598950 192 1598951-1 1598951-1 1598951-2 1598966 192 1598973 192 1598976 192 1598979 192 1598980 192 1598971 192 15989900 1599001 1920 1599001 1920 1599001 1920 1599001 1920 1599001 1920 1599001 1920 1599002 1920 1599022 1920 1599022 1920 1599022 1920 1599022 1920 1599022 1920 1599022 1920 1599022 1920 1599022 1920 1599022 1920 1599021 1920 1599022 1920 1599022 1920 1599021 1920 1599021 1920 1599021 1920 1599021 1920 1599021 1920 1599022 1920 1599021 1920 1599022 1920 1599021 1920 1599021 1920 1599022 1920 1599021 1920 1599021 1920 1599021 1920 1599021 1920 1599021 1920 1599021 1920 1599022 1920 1599021 1920 1599022 1920 1599021 1599021 159021 159001 159001 159001 159001 159001 159001 159001 159	07 96 07 25 07 125 07 95 07 95 07 96 07 96 07 96 07 96 07 96 07 107 107 107 107 107 1307 43 07 43 07 43 07 43 07 45 07 96 07 9	6 3 20 12 7 6 12 10 10 8 1 4 11 10 12 1	11630418 11630420 11630420 11630437-1 11630437-2 11630456 11630463-3 11630490-3 11630490-3 11630491-1 11630491-2 11630492 11630493 11630494-1 11630494-2	19207 19207 19207 19207 19207 19207 19207 19207 19207 19207 19207 19207 19207 19207	26 25 125 129 129 97 91 67 90 108 90 108 90	8 24 5 6 5 1 7 20 10 18 4 17 7 9
1598880       192         1598880       192         1598906       192         1598910       192         1598911       192         1598914-1       192         1598915       192         1598921       192         1598922       192         1598923       192         1598926       192         1598930       192         1598930       192         1598951-1       192         1598951-2       192         1598951-3       192         1598966       192         1598973       192         598979       192         598980       192         598991       192         598999-1       192         599001       192         599001-1       192         599002       192         599001-1       192         599021       192         599021       192         599021       192         599021       192         599022       192         599021       192         599022       192         601	07	20 12 7 6 12 10 10 8 1 4 11 10 12 1	11630420 11630420 11630437-1 11630437-2 11630456 11630463-3 11630490-3 11630490-3 11630491-1 11630491-2 11630492 11630493 11630494-1 11630494-2	19207 19207 19207 19207 19207 19207 19207 19207 19207 19207 19207 19207 19207	25 125 129 129 97 91 67 90 108 90 108 90	24 5 6 5 1 7 20 10 18 4 17 7
1598880       192         1598906       192         1598910       192         1598911       192         1598914-1       192         1598915       192         1598921       192         1598922       192         1598923       192         1598926       192         1598930       192         1598930       192         1598951-1       192         598951-2       192         598951-2       192         598973       192         598976       192         598978       192         598981       192         598999-1       192         5989901       192         599001       192         599001-1       192         599002       192         599001-1       192         599021       192         599021       192         599021       192         599021       192         599022       192         601291       192         601292       192         603388       192         613407-	07         125           07         95           07         95           07         96           07         96           07         96           07         96           07         107           07         107           07         43           07         43           07         15           07         16           07         72           07         72           07         65           07         65           07         65	12 7 6 12 10 10 8 1 4 11 10 12 1	11630420 11630437-1 11630437-2 11630456 11630463-3 11630490-3 11630490-3 11630491-1 11630491-2 11630492 11630493 11630494-1 11630494-2	19207 19207 19207 19207 19207 19207 19207 19207 19207 19207 19207 19207	125 129 129 97 91 67 90 108 90 108 90	5 6 5 1 7 20 10 18 4 17 7
1598906       192         1598910       192         1598911       192         1598914-1       192         1598915       192         1598921       192         1598922       192         1598923       192         1598926       192         1598930       192         1598930       192         1598951-1       192         598951-2       192         598966       192         598973       192         598976       192         598980       192         598981       192         598999-1       192         599001       192         599001       192         599002       192         599001-1       192         599021       192         599020-1       192         599021       192         599021       192         599022       192         601291       192         601292       192         605388       192         613407-1       192	95 97 97 98 97 96 97 96 97 96 97 96 97 96 97 107 107 107 43 97 43 97 43 97 15 16 16 17 16 17 16 17 16 17 16 17 16 17 16 17 16 17 17 16 17 17 17 17 18 18 19 19 19 19 19 19 19 19 19 19	12 7 6 12 10 10 8 1 4 11 10 12 1	11630437-1 11630437-2 11630456 11630463-3 11630490-3 11630490-3 11630491-1 11630491-2 11630492 11630493 11630494-1 11630494-2	19207 19207 19207 19207 19207 19207 19207 19207 19207 19207 19207 19207	129 129 97 91 67 90 108 90 108 90 108 91	6 5 1 7 20 10 18 4 17 7
1598910       192         1598911       192         1598914-1       192         1598915       192         1598921       192         1598922       192         1598923       192         1598926       192         1598930       192         1598930       192         1598951-1       192         1598951-2       192         1598951-3       192         1598951-1       192         1598951-2       192         1598966       192         598978       192         598980       192         598981       192         598999-1       192         599001       192         599001       192         599002       192         599001-1       192         599020-1       192         599021       192         599021       192         599021       192         599022       192         601291       192         601292       192         605388       192         613407-1       192 <td>07         95           07         95           07         96           07         96           07         96           07         96           07         107           07         43           07         43           07         43           07         16           07         88           07         72           07         65           07         65           07         65</td> <td>7 6 12 10 10 8 1 4 11 10 12 1</td> <td>11630437-2 11630456 11630463-3 11630490-3 11630490-3 11630491-1 11630491-2 11630492 11630493 11630494-1 11630494-2</td> <td>19207 19207 19207 19207 19207 19207 19207 19207 19207 19207 19207</td> <td>129 97 91 67 90 108 90 108 90 108 91</td> <td>5 1 7 20 10 18 4 17 7</td>	07         95           07         95           07         96           07         96           07         96           07         96           07         107           07         43           07         43           07         43           07         16           07         88           07         72           07         65           07         65           07         65	7 6 12 10 10 8 1 4 11 10 12 1	11630437-2 11630456 11630463-3 11630490-3 11630490-3 11630491-1 11630491-2 11630492 11630493 11630494-1 11630494-2	19207 19207 19207 19207 19207 19207 19207 19207 19207 19207 19207	129 97 91 67 90 108 90 108 90 108 91	5 1 7 20 10 18 4 17 7
1598910       192         1598911       192         1598914-1       192         1598915       192         1598915       192         1598921       192         1598922       192         1598925       192         1598926       192         1598930       192         1598930       192         1598951-1       192         598951-2       192         598966       192         598973       192         598976       192         598980       192         598981       192         598999-1       192         599001       192         599001       192         599002       192         599001-1       192         599020-1       192         599021       192         599021       192         599021       192         599022       192         601291       192         601292       192         605388       192         613407-1       192	95 97 96 97 96 97 96 97 96 97 96 97 107 107 107 43 97 43 97 43 97 43 97 15 97 16 97 16 97 17 16 17 17 16 17 17 17 17 17 17 17 17 17 17	6 12 10 10 8 1 4 11 10 12 1	11630456 11630463-3 11630485 11630490-3 11630491-1 11630491-2 11630492 11630493 11630494-1 11630494-2	19207 19207 19207 19207 19207 19207 19207 19207 19207 19207	97 91 67 90 108 90 108 90 108 91	1 7 20 10 18 4 17 7
1598911	07     96       07     96       07     96       07     96       07     107       07     43       07     43       07     43       07     15       07     16       07     72       07     72       07     65       07     65       07     65       07     65	12 10 10 8 1 4 11 10 12	11630463-3 11630485 11630490-3 11630491-1 11630491-2 11630492 11630493 11630494-1 11630494-2	19207 19207 19207 19207 19207 19207 19207 19207 19207	91 67 90 108 90 108 90 108 91	7 20 10 18 4 17 7
1598914-1	96 97 96 97 96 97 97 107 107 107 43 97 43 97 43 97 15 97 16 97 16 97 17 16 97 16 97 17 16 97 17 18 19 19 19 19 19 19 19 19 19 19	10 10 8 1 4 11 10 12 1	11630485 11630490-3 11630491-1 11630491-2 11630492 11630493 11630494-1 11630494-2	19207 19207 19207 19207 19207 19207 19207 19207	67 90 108 90 108 90 108 91	20 10 18 4 17 7
192   192	96       97     96       97     107       97     107       97     43       97     43       97     43       97     15       97     16       97     72       97     72       97     65       90     65	10 8 1 4 11 10 12 1	11630490-3 11630490-3 11630491-1 11630491-2 11630492 11630493 11630494-1 11630494-2	19207 19207 19207 19207 19207 19207 19207	90 108 90 108 90 108 91	10 18 4 17 7 9
.598915     192       .598921     192       .598922     192       .598925     192       .598926     192       .598930     192       .598950     192       .598951-1     192       .598951-2     192       .598966     192       .598973     192       .598976     192       .598980     192       .598981     192       .598999-1     192       .598999-2     192       .599001     192       .599002     192       .599002-1     192       .599020-1     192       .599021     192       .599022     192       .599022     192       .599022     192       .599022     192       .501150     192       .601291     192       .601292     192       .601292     192       .6013407-1     192	96       97     107       97     107       97     43       97     43       97     43       97     15       97     16       97     72       97     72       97     65       90     65	8 1 4 11 10 12 1	11630490-3 11630491-1 11630491-2 11630492 11630493 11630494-1 11630494-2	19207 19207 19207 19207 19207 19207	108 90 108 90 108 91	18 4 17 7 9
.598921         192           .598922         192           .598925         192           .598926         192           .598927         192           .598930         192           .598950         192           .598951-1         192           .598951-2         192           .598966         192           .598973         192           .598979         192           .598980         192           .598999-1         192           .598999-2         192           .599000         192           .599001         192           .599002         192           .599001-1         192           .599002         192           .599021         192           .599021         192           .599021         192           .599022         192           .599022         192           .599022         192           .599021         192           .599022         192           .599021         192           .599022         192           .599022         192 <t< td=""><td>07     107       07     107       07     43       07     43       07     43       07     15       07     16       07     88       07     72       07     72       07     65       07     65       07     65       07     65       07     65</td><td>1 4 11 10 12 1</td><td>11630491-1 11630491-2 11630492 11630493 11630494-1 11630494-2</td><td>19207 19207 19207 19207 19207</td><td>90 108 90 108 91</td><td>4 17 7 9</td></t<>	07     107       07     107       07     43       07     43       07     43       07     15       07     16       07     88       07     72       07     72       07     65       07     65       07     65       07     65       07     65	1 4 11 10 12 1	11630491-1 11630491-2 11630492 11630493 11630494-1 11630494-2	19207 19207 19207 19207 19207	90 108 90 108 91	4 17 7 9
.598922         192           .598925         192           .598926         192           .598927         192           .598930         192           .598950         192           .598951-1         192           .598951-2         192           .598966         192           .598973         192           .598979         192           .598981         192           .598999-1         192           .598999-2         192           .599001         192           .599001         192           .599001         192           .599001         192           .599001         192           .599001         192           .599002         192           .599001         192           .599021         192           .599021         192           .599022         192           .599021         192           .599022         192           .599022         192           .599021         192           .599022         192           .599022         192	07     107       07     43       07     43       07     43       07     15       07     16       07     88       07     72       07     72       07     65       07     65       07     65       07     65       07     65	4 11 10 12 1	11630491-2 11630492 11630493 11630494-1 11630494-2	19207 19207 19207 19207	108 90 108 91	17 7 9
598925         192           598926         192           598927         192           598930         192           598950         192           598951-1         192           598951-2         192           598966         192           598973         192           598980         192           598981         192           598999-1         192           598999-2         192           599001         192           599001         192           599002         192           599001-1         192           599002         192           599001         192           599002         192           599001         192           599002         192           599002         192           599020-1         192           599021         192           599022         192           601291         192           601292         192           605388         192           613407-1         192	07 43 07 43 07 43 07 15 07 16 07 88 07 72 07 72 07 72 07 65	11 10 12 1	11630492 11630493 11630494-1 11630494-2	19207 19207 19207	90 108 91	7 9
598926         192           598927         192           598930         192           598950         192           598951-1         192           598951-2         192           598966         192           598973         192           598980         192           598981         192           598999-1         192           598999-2         192           599001         192           599001         192           599002         192           599001-1         192           599002         192           599001         192           599002         192           599001         192           599002         192           599001         192           599002         192           59902         192           59902         192           59902         192           59902         192           59902         192           59902         192           59902         192           59902         192           59902         192     <	77 43 77 43 77 15 77 16 77 88 77 72 77 72 77 72 77 65 77 90 77 65	10 12 1 1	11630493 11630494-1 11630494-2	19207 19207	108 91	9
598927         192           598930         192           598930         192           598950         192           598951-1         192           598951-2         192           598966         192           598973         192           598976         192           598981         192           598999-1         192           598999-2         192           599000         192           599001         192           599002         192           599001-1         192           599002         192           599001         192           599002         192           599001         192           599002         192           599015         192           599020-1         192           599021         192           599022         192           599022         192           501291         192           505388         192           513407-1         192	77 43 77 15 77 16 77 88 77 72 77 72 77 72 77 65 77 90 77 65	12 1 1	11630494-1 11630494-2	19207	91	
598930         192           598930         192           598950         192           598951-1         192           598951-2         192           598960         192           598973         192           598976         192           598980         192           598981         192           598999-1         192           599000         192           599001         192           599001         192           599002         192           599001-1         192           599002         192           599001         192           599002         192           599015         192           599020-1         192           599021         192           599022         192           599022         192           501291         192           501292         192           505388         192           513407-1         192	15 16 17 18 18 17 18 18 17 17 17 17 17 17 18 18 19 17 19 19 19 19 19 19 19 19 19 19 19 19 19	1 1	11630494-2		91	
598930         192           598950         192           598951-1         192           598951-2         192           598960         192           598966         192           598973         192           598979         192           598980         192           598999-1         192           598999-2         192           599000         192           599001         192           599002         192           599001         192           599002         192           599001         192           599002         192           599001         192           599002         192           599015         192           599020-1         192           599021         192           599022         192           599022         192           601291         192           601292         192           605388         192           613407-1         192	16 88 17 88 17 72 17 72 17 65 17 90 17 65	1				
598950         192           598951-1         192           598951-2         192           598960         192           598966         192           598973         192           598976         192           598980         192           598981         192           598999-1         192           599000         192           599001         192           599001         192           599002         192           599001         192           599002         192           599001         192           599001         192           599001         192           599002         192           599001         192           599002         192           599020-1         192           599021         192           599022         192           599022         192           501291         192           505388         192           513407-1         192	88 97 72 97 72 97 65 90 97 65				91	10
5598951-1         192           5598951-2         192           5598960         192           5598966         192           5598973         192           5598976         192           5598979         192           5588980         192           558899-1         192           558999-2         192           5599000         192           5599001         192           5599001         192           5599001         192           5699002         192           5699001         192           5699002         192           5699001         192           5699002         192           5699015         192           5699020-1         192           5699021         192           5699022         192           569022         192           5601291         192           5601292         192           5605388         192           5613407-1         192	72 72 77 72 77 65 77 90 77 65		11 111.31797/	19207	1	10
5588951-2       192         5588960       192         5588966       192         5588973       192         5588976       192         5588979       192         5588980       192         5588981       192         5588999-1       192         5599000       192         5599001       192         5599001       192         5599002       192         599001       192         599002       192         599001       192         599002       192         599001       192         599002       192         599015       192         599020-1       192         599021       192         599022       192         599021       192         599022       192         501291       192         501292       192         505388       192         513407-1       192	77 72 77 65 77 90 77 65	C 77.77	11630498	19207	1	3
598960         192           598966         192           598973         192           598976         192           598979         192           598980         192           598981         192           598999-1         192           598999-2         192           599001         192           599001         192           599001-1         192           599002         192           599003         192           599004         192           599005         192           599001         192           599002         192           599001         192           599002         192           599015         192           599020-1         192           599021         192           599022         192           599022         192           601291         192           601292         192           605388         192           613407-1         192	77 72 77 65 77 90 77 65	13	11630502	19207	95	
598960       192         598966       192         598973       192         598976       192         598979       192         598980       192         598981       192         598999-1       192         599000       192         599001       192         599001       192         599001       192         599002       192         599001       192         599002       192         599001       192         599002       192         599001       192         599015       192         599020-1       192         599021       192         599022       192         599022       192         599022       192         501291       192         501292       192         505388       192         513407-1       192	65 90 97 65	13	11630502			5
5588966       192         5588973       192         5588976       192         5588979       192         558880       192         5588981       192         5588999-1       192         5598999-2       192         599000       192         599001       192         599001       192         599002       192         599002       192         599015       192         599020-1       192         599020-1       192         599021       192         599022       192         599022       192         501150       192         501291       192         505388       192         513407-1       1926	90 97 65	17	11630502	19207	129	4
598973       192         598976       192         598979       192         598980       192         598981       192         598999-1       192         598999-2       192         599001       192         599001       192         599001-1       192         599002       192         599015       192         599020-1       192         599020-1       192         599021       192         599022       192         599022       192         599022       192         501150       192         501291       192         505388       192         513407-1       1926	07 65	. 7		19207	95	1
558876       192         558879       192         558880       192         5588981       192         5588999-1       192         5589999-2       192         5599000       192         5599001       192         5599001-1       192         5599002       192         5699003       192         5699004       192         5699005       192         5699001       192         569902       192         569902       192         569902       192         569902       192         569902       192         56902       192         56902       192         56902       192         560129       192         5601291       192         560388       192         5613407-1       192			11630514	19207	67	4
598979       192         598980       192         598981       192         598999-1       192         598999-2       192         599000       192         599001       192         599001-1       192         599002       192         599003       192         599004       192         59902       192         59902       192         59902       192         59902       192         59902       192         59902       192         59902       192         59902       192         59902       192         59902       192         59902       192         59902       192         59902       192         50150       192         50129       192         50129       192         505388       192         513407-1       192		18	11630515	19207	67	27
598980       192         598981       192         598999-1       192         598999-2       192         599000       192         599001       192         599001-1       192         599002       192         599003       192         599004       192         599005       192         599015       192         599020-1       192         599021       192         599021       192         599022       192         599022       192         501150       192         501291       192         501292       192         505388       192         513407-1       1926		7	11630515	19207	68	30
598981       192         598999-1       192         598999-2       192         599000       192         599001       192         599001       192         599001       192         599002       192         599003       192         599004       192         59902       192         59902       192         59902       192         59902       192         59902       192         59902       192         59902       192         59902       192         59902       192         59902       192         59902       192         5015       192         50129       192         501291       192         505388       192         513407-1       1926		4	11630516	19207	67	3
598999-1       192         598999-2       192         599000       192         599001       192         599001       192         599001       192         599002       192         599002       192         599015       192         599020-1       192         599021       192         599022       192         599022       192         599022       192         59150       192         59150       192         59129       192         59129       192         59129       192         59129       192         59129       192         59129       192         59129       192         59129       192         59129       192         59129       192         59129       192         59129       192         59129       192         59129       192         59129       192         59129       192         59129       192         59129       192		7	11630516	19207	68	3
598999-2       192         599000       192         599001       192         599001       192         599001       192         599002       192         599002       192         599015       192         599020-1       192         599021       192         599022       192         599022       192         599022       192         501150       192         501291       192         505388       192         513407-1       192		1	11630520	19207	52	9
599000       192         599001       192         599001       192         599001       192         599001       192         599002       192         599002       192         599015       192         599020-1       192         599021       192         599021       192         599022       192         599022       192         501150       192         501291       192         505388       192         513407-1       1926		5	11630528	19207	40	4
599001     1920       599001     1920       599001-1     1920       599002     1920       599002     1920       599015     1920       599020-1     1920       599021     1920       599021     1920       599022     1920       599022     1920       501150     1920       501291     1920       505388     1920       513407-1     1920	300	5	11630530	19207	95	3
599001     1920       599001-1     1920       599002     1920       599002     1920       599015     1920       599020-1     1920       599021     1920       599021     1920       599022     1920       599022     1920       501150     1920       501291     1920       505388     1920       513407-1     1920	7 96	17	11630559	19207	95	6
599001-1     1920       599002     1920       599002     1920       599015     1920       599020-1     1920       599021     1920       599021     1920       599022     1920       599022     1920       501150     1920       501291     1920       505388     1920       513407-1     1920	7 54	11	11630560	19207	95	7
599001-1     1920       599002     1920       599002     1920       599015     1920       599020-1     1920       599021     1920       599021     1920       599022     1920       599022     1920       501150     1920       501291     1920       505388     1920       513407-1     1920	7 55	13	11630566	19207	88	
5599002     1926       5599002     1926       5599015     1926       5599020-1     1926       5599021     1926       5599021     1926       5599022     1926       5599022     1926       601150     1926       601291     1926       601292     1926       605388     1926       613407-1     1926		5	11630570	19207		1
599002     1920       599015     1920       599020-1     1920       599020-1     1920       599021     1920       599022     1920       599022     1920       599029     1920       501150     1920       501291     1920       501292     1920       505388     1920       513407-1     1920		3	11630570		85	8
599015     1920       599020-1     1920       599020-1     1920       599021     1920       599021     1920       599022     1920       599022     1920       501150     1920       501291     1920       501292     1920       505388     1920       513407-1     1920		3		19207	86	8
599020-1     1920       599020-1     1920       599021     1920       599021     1920       599022     1920       599022     1920       501150     1920       501291     1920       501292     1920       505388     1920       513407-1     1920	The state of the s		11630577	19207	91	2
599020-1     1920       599021     1920       599021     1920       599022     1920       599022     1920       501150     1920       501291     1920       501292     1920       505388     1920       513407-1     1920		2	11630578	19207	91	1
599021     1926       599021     1926       599022     1926       599022     1926       501150     1926       501291     1926       501292     1926       505388     1926       513407-1     1926		4	11630579-1	19207	92	2
599021     1926       599022     1926       599022     1926       601150     1926       601291     1926       501292     1926       605388     1926       513407-1     1926		10	11630579-2	19207	92	6
599022     1920       599022     1920       599022     1920       501150     1920       501291     1920       501292     1920       505388     1920       513407-1     1920		3	11630581	19207	133	8
699022     1926       601150     1926       601291     1926       601292     1926       605388     1926       613407-1     1926	7 131	11	11630582-1	19207	50	30
501150     1920       501291     1920       501292     1920       505388     1920       513407-1     1920		1	11630582-2	19207	50	29
501291 1920 501292 1920 505388 1920 513407-1 1920	7   131	12	11630591	19207	8	5
501292 1920 505388 1920 513407-1 1920	7 13	9	11630595	19207	74	1
501292 1920 505388 1920 513407-1 1920	7 13	8	11630595	19207	81	
505388 1920 513407-1 1920		11	11630596	19207		1
513407-1 1920		8	11630596		61	25
		18	11630599	19207	63	25
		13		19207	76	2
513631 1920			11631857	19207	30	4
		7	11639519-1	19207	45	2
		5	11639519-2	19207	47	2
13665 1920		10	11639535	19207	47	1
13715		15	11639546	19207	45	1
13716 1920		14	11639583	19207	24	2
1920		13	11639594	19207	21	31
513719 1920		5	11639595	19207	105	7
514156 1920		10	11639632-1	19207	73	
514157 1920		11	11639632-2	19207	73	6
514174-1 1920		4	11639643	19207	13	6
514174-4 1920	/ 1 1111	3	11639643		00	
514197 1920				19207	82	5
530402 1920	7 101	2	11639645	19207	25	17
530414 1920	7 101	15 2	11639646 11639647-1	19207 19207	80 73	10 13

Manufacturers Part Number Cross Referened to Figure and Item Number — Continued

Part No.	FSCM	Fig. No.	Item No.	Part No.	FSCM	Fig. No.	Ite N
1639647-2	19207	73	13	11644854	19207	61	1
1639648-1	19207	73	2	11644854	19207	63	1
1639648-1	19207	73	3	11644854	19207	66	
1639648-2	19207	73	3	11644859	19207	101	
1639649-1	19207	73	14	11644860	19207	100	
1639649-2	19207	73	14	11644860	19207	101	
1639650-1	19207	73	2	11644861	19207	BULK	
1639650-2	19207	73	2	11644861-1	19207	105	
1639652	19207	86	1	11644861-2	19207	105	1
1639656	19207	73	8	11644864	19207	105	1
1639660	19207	25	12	11644865	19207	105	1
1639682	19207	BULK		11644870	19207	99	
1639682-1	19207	105	1	11644871-1	19207	50	2
1639685	19207	81	4	11644871-2	19207	50	2
1639698	19207	57	13	11644871-3	19207	51	
1639705	19207	25	22	11644871-3	19207	52	
1639705	19207	125	14	11644871-3	19207	53	
1639714	19207	11	18	11644871-4	19207	50	
1639715	19207	11	19	11644874	19207	104	1
1639717	19207	17	20	11644875	19207	121	
1639718	19207	11	16	11644876	19207	104	1
1639719	19207	11	17	11644878	19207	68	1 1
1639769	19207	15	12	11644880	19207	104	
1639769	19207	16	11	11644884	19207	68	1 3
	19207	68	12	11644886	19207	86	1 :
1639770-1	19207	68	8	11644887	19207	86	1
163970-2	19207	20	21	11644889	19207	104	
1639773	19207	20 21	24	11644892	19207	86	
1639773	19207	68	10	11644896	19207	55	
1639776	19207	68	4	11644901	19207	86	
1639778		70	12	11644904	19207	11	
1639791	19207 19207	70	30	11644907	19207	22	
1639795		93	44	11644909	19207	68	
1639802	19207	131	4	11644912	19207	86	
1640180	19207	132	1	11644913	19207	104	
1640367	19207		2	11644914	19207	104	
1640665	19207	105	17	11644916	19207	86	
1640666	19207	105		11644921	19207	86	
1640669	19207	71	18	11644924	19207	20	
1640670	19207	71	10	11657361	19207	84	
1640859	19207	31	7 8	11657469-3	19207	32	
1640924	19207	34	14	11657469-3	19207	33	
1640944	19207	12	7,775	11657469-3	19207	39	
1640944	19207	20	25		19207	41	
1640944	19207	21	28	11657469-3 11657469-3	19207	57	
1640994	19207	14	1 10		19207	126	
1641029	19207	83	18	11657469-3 11660407	19207	94	
1641033	19207	21	36	11660407	19207	94	
1641034	19207	75	4	11660409	19207	70	
1641035	19207	75	8	11660414	19207	107	
1641085-1	19207	86	14		19207	107	7
1641086-1	19207	86	16	11660422 11660423	19207	107	
1641104	19207	20	24		19207	70	
1641104	19207	21	27	11660426	19207	15	
1641115	19207	104	9	11660435-2	7177757727420	16	
1641116	19207	104	11	11660435-2	19207 19207	15	
1644830	19207	108	1	11660435-5		16	
1644833	19207	58	3	11660435-5	19207	20	
1644833	19207	65	16	11660435-5	19207		
1644836	19207	130	1	11660435-5	19207	21	
1644837	19207	130	14	11660436	19207	15	
1644838	19207	131	15	11660436	19207	16	
11644844	19207	131	9	11660440	19207	107	
11644850	19207	23	6	11660442	19207	107	189
11644853	19207	84	14	11660443	19207	107	4

Manufacturers Part Number Cross Referened to Figure and Item Number - Continued

Part No.	FSCM	Fig. No.	Item No.	Part No.	FSCM	Fig. No.	Ite:
1660444	19207	9	9	11669298	19207	35	8
1660451	19207	53	7	11669299	19207	35	9
1660453	19207	61	7	11669386	19207	35	3
1660453	19207	63	7	11669387	19207	35	1
1660454	19207	59	1	11669388	19207		3
1660454	19207	61	4	11669390		35	
1660454	19207	63	4		19207	35	
1660455	19207	61	30	11681675	19207	16	1
1660455	19207			11681676	19207	16	
1660458		63	29	11681677	19207	19	26
1660458	19207	61	29	11681686	19207	16	13
	19207	63	28	11681688	19207	21	35
1660459	19207	61	11	11681689	19207	21	18
1660459	19207	63	11	11681690	19207	19	2
1660470-1	19207	93	6	11681691	19207	19	22
1660470-2	19207	93	2	11681694	19207	19	20
1660495	19207	26	10	11681695	19207	19	
1660498	19207	26	11	11681696	19207		24
1660506	19207	61	3		100 000 000 000 000	19	6
1660506	19207			11681698	19207	19	9
1660507	19207	63 59	3	11681699	19207	19	14
1660511	The state of the s		3	11681705	19207	19	10
	19207	81	2	11681707	19207	19	17
1660517-1	19207	18	16	11681709	19207	12	4
1660519	19207	20	2	11681729	19207	157	5
1660519	19207	21	2	11681738	19207	97	6
1660528	19207	70	43	117957	24617	119	. 16
1660531	19207	34	21	118831	21450	34	
1660531	19207	35	6	1218048	00447	0000011	26
660543	19207	34	22	12259426	2000 1000	26	4
660569-1	19207	33	2		19207	60	19
660569-2	19207	33		12259426	19207	62	16
1660569-3	77)49(17)59/41		4	12259428	19207	60	5
	19207	33	3	12259428	19207	62	5
1662913	19207	12	10	12259526	19207	33	7
1663000	19207	105	5	12259579	19207	35	
1663065	19207	34	20	12259752-1	19207	34	
1663066	19207	34		12259752-2	19207	34	
1663066	19207	34	23	125859	21450	102	8
1663067	19207	101	6	137398	24617	21	7
663067-1	19207	101	4	137404	21450		
663279	19207	70	39	137404		20	20
668003	19207	12	1		21450	21	23
668004	19207	12		137420	24617	15	10
	1 1 1 1 1 1 1 1 1 1 1 1 1 1 1 1 1 1 1 1		9	1393C1K07	78940	17	1
668005	19207	97	7	1394961	12204	34	29
668295	19207	105	8	1394963	12204	34	32
668569	19207	34	36	1395C2	78940	17	4
668570	19207	34	35	140353	21450	112	9
669083	19207	106	6	142427	21450	19	3
669140	19207	31	7	142427	21450	21	
669158	19207	67	14	142431	24617		10
669159	19207	68	27	142432	700000000000000000000000000000000000000	15	4
669161-1	19207	61	13	143343	21450	102	9
669161-1	19207				24617	8	2
		63	13	148-14593-4	14798	BULK	
669161-2	19207	61	19	17C18035-40	80244	112	12
669161-2	19207	63	18	17C18035-40	80244	112	14
669180	19207	66	3	17C18035-40	80244	112	15
669189-2	19207	60	4	17C18035-60	19207	BULK	
669189-2	19207	62	4	178453	12204	31	2
669189-3	19207	60	15	178453	21450	12	6
669189-3	19207	62	9	178466	21450	102	22
669190	19207	63	17	178466	24617	21	12
669191	19207	61	34	178681			
669191	19207			A 2000 (AAC - CONTROL )	21450	18	17
		63	31	178681	21450	20	18
669194-1	19207	60	10	178681	21450	21	20
669194-1 669297	19207	62	8	178785	21450	24	4
	19207	35	10	187343	12204	8	4

Part No.	FSCM	Fig. No.	Item No.	Part No.	FSCM	Fig. No.	Ite:
90877	19207	44	14	446914	19207	45	4
90877	19207	45	5	446914	19207	46	4
90877	19207	46	3	446914	19207	47	4
90877	19207	47	5	453019	21450	39	. 3
91245	21450	13	16	455209	21450	34	34
		26	9	455215	21450	34	31
91677	21450	85	12	455219	21450	34	41
91677	21450		3	503622	19207	104	10
93093	19207	45	3		19207	69	7
93093	19207	47		5160323	19207	70	8
14C1K07	78940	17	3	5160323	19207	102	13
71431	21450	61	28	5167154		69	9
71431	21450	63	30	5167419	19207		7
00X3	79470	9	17	5167419	19207	70	1 0
004943	34623	80	21	5167888	19207	69	1
2C14155-1	80244	7	7	5167888	19207	70	1
2C14155-1	80244	26	2	5214539	19207	69	5
2C14155-1	80244	89	3	5214539	19207	70	5
20463	24617	21	33	5262172	19207	8	1
20475	21450	19	7	5262187	19207	9	14
20473	21450	19	23	5262187	19207	19	21
23437	21450	21	17	5262187	19207	21	16
	21450	32	8	5294507	19207	42	12
23477		68	33	5303469	19207	66	8
23477	21450		12	5307299	19207	61	1 5
23545	24617	50		5307299	19207	63	
23545	24617	102	20		19207	41	1
24208	21450	4	1	5310615		34	40
24208	21450	15	19	5346775	19207		1:
24208	21450	16	14	5346782	19207	34	
24208	21450	51	17	5346784	19207	34	1
24208	21450	52	19	5381088	19207	38	
24208	21450	53	19	5381233	19207	38	
24209	24617	27	3	544190	21450	65	1 7
24505	21450	13	3	546880	21450	34	1 4
24633	21450	67	28	5470DG108	83299	7	
24635	21450	20	13	547002	19207	15	1
	21450	27	17	5601318-2	19207	92	
24635		67	17	5702186	19207	59	
24635	21450	18	7	5702207	19207	5	
24673	21450		í	5702208	19207	6	
25379	21450	87	10777		19207	87	
25389	24617	87	5	5702243	19207	66	
25575	21450	112	17	5702244		33	
25592	24617	69	27	5702245	19207	F 15.200	
125623	21450	26	22	5702247	19207	61	
25623	21450	69	33	5702247	19207	63	
125623	21450	70	34	5702254	19207	1	
25623	21450	85	2	5702259	19207	128	
25639	21450	69	11	5703300	19207	128	
25639	24617	23	7	5703303	19207	72	
25826	21450	32	3	5703309	19207	13	
	24617	19	4	5703310	19207	43	
25827	24617	13	5	5703312	19207	65	
125848		22	8	5703314	19207	49	
125848	24617			5703326	19207	87	
131780	21450	89	2	5703383	19207	61	
32655	21450	51	6	5703383	19207	63	4
40485	21450	86	7			61	
441MAM1	05415	48	3	5703385	19207		
441375	21450	85	6	5703385	19207	63	111
441375	21450	86	5	5704174	19207	50	
441375	21450	102	- 6	5704603	19207	34	1
444146	24617	16	12	5704841	19207	106	
444577	30379	18	14	5704848	19207	60	
444577	30379	19	15	5704848	19207	62	
	21450	7	8	5704849	19207	61	
444683 446914	19207	43	14	5704849	19207	63	

Manufacturers Part Number Cross Referened to Figure and Item Number — Continued

Part No.	FSCM	Fig. No.	Item No.	Part No.	FSCM	Fig. No.	Item No.
5704853	19207	25	10 10 10 10	7059149	19207	83	11
5704853	19207	125	15	7059536	19207	34	16
704857	19207	35	3.73 H 42	7059537	19207	34	33
704887	19207	66	in the same	7059815	19207		
704888	19207	66		7059815		61	8
704889	19207				19207	63	8
		66		7059816	19207	61	9
83708	21450	50	4	7059816	19207	63	9
902542C	34623	80	15	7062167	19207	18	4
902543	19207	80	14	7062167-1	19207	20	8
92635	24617	91	7	7062167-1	19207	21	8
92636	19207	91	6	7062167-1	19207	27	
94221	24617	34	7	7063812			25
94224	21450				19207	76	3
		34	43	7064588	19207	69	8
968861C	34623	80	23	7064900	19207	43	8
00X3	79470	15	3	7064900	19207	44	9
5A32	78940	17	2	7071436	19207	92	2
156024	19207	57	1	7076223	19207	135	2
161059A	19207	100	î	73017B			
200102	19207	32	7		64104	9	6
13893				7320533	19207	50	2
	12204	34	13	7320658	19207	46	14
566675	19207	93	1	7320711	19207	42	4
001423	19207	66	1	7324397	19207	69	19
006868	19207	14	2	7324397	19207	70	18
006868	19207	106	1	7324407	19207	68	14
012848	19207	109	14	7331162			
017601					19207	83	5
	19207	13	7	7331166	19207	13	4
17616	19207	69	22	7331166	19207	22	6
017616	19207	70	22	7331178	19207	85	13
)17647	19207	31	5	7331196	19207	85	11
017829	19207	102	25	7331197	19207	50	15
017830	19207	103	1	7331197	19207		
25878	19207	66	7			51	2
025881		3.5%		7331197	19207	52	4
	19207	66	4	7331198	19207	51	4
025882	19207	66	2	7331198	19207	52	5
)25883	19207	66	9	7331198	19207	53	4
25887	19207	66	6	7331229	19207	95	4
35410	19207	69	4	7331229	19207	129	3
35410	19207	-70	4	7331243			3
35426	19207				19207	95	2
		65	2	7331243	19207	129	2
36787	19207	BULK		7331256	19207	25	4
36787	19207	112	14	7331260	19207	25	8
36787	19207	112	15	7331265	19207	25	17
144860	19207	7	1	7331267	19207	25	
44861	19207	15	2	7331269	19207		12
45096	19207					25	18
		13	13	7331286	19207	97	2
45096	19207	20	13	7331296	19207	61	21
45097	19207	22	4	7331296	19207	63	21
45098	19207			7331315	19207	96	2
45099	19207	21	32	7331315	19207	97	4
45099	19207	22	3	7331315	19207	129	111
45799	19207	29	20	7331320	19207		7
46603						85	5
	19207	57	6	7331320	19207	86	4
46603	19207	64	9	7331328	19207	31	1
46621	19207	14	8	7331366	19207	25	10
46622	19207	18	12	7331368	19207	25	1
46648	19207	60	7	7331368	19207	147	12
46648	19207	62	18	7221260	19207		
46648	5-30/4-27/5-2			7221270		87	6
	19207	71	12	7331372	19207	87	7
46649	19207	25	14	7331373	19207	87	4
56634	19207	56	15	7331383	19207	85	14
56709	19207	56	14	7331383	19207	86	9
59131	19207	31	6	7331407	19207	67	2
59147	19207	67	26	7331407	19207	68	2

Manufacturers Part Number Cross Referened to Figure and Item Number — Continued

Part No.	FSCM	Fig. No.	Item No.	Part No.	FSCM	Fig. No.	Item No.
7331409	19207	26	15	7348578	19207	34	6
331413	19207	107	4	7351043	19207	22	2
331414	19207	107	1	7355736	19207	29	21
331419	19207	102	27	7357953	19207	46	8
331422-2	19207	102	3	7358620	19207	36	7
331423	19207	102	2	7358621	19207	36	20
331429	19207	102	21	7358622	19207	36	·16
340695	19207	61	12	7358623	19207	36	6
7340695	19207	63	12	7358624	19207	36	4
7342996	19207	74	3	7358625	19207	36	5
7345065	19207	18	1	7358626	19207	36	13
7345065	19207	21	22	7368702	19207	37	1
7345090	19207	97	1	7368801	19207	59	4
7345097	19207	95	5	7368808	19207	59	4
	19207	129	4	7368813	19207	65	13
7345097		95	1	7371102	19207	75	18
7345100	19207		123		19207	23	11
7345100	19207	129	1	7371194			
7345115	19207	18	9	7372262	19207	103	6 5
7345115	19207	20	16	7372705	19207	98 69	2
7345116	19207	18	8	7373354	19207		
7345120	19207	18	6	7373354	19207	70	2
7345120	19207	20	14	7374885	19207	34	10
7345121	19207	18	18	7374887	19207	34	11
7345121	19207	20	17	7374888	19207	34	1
7345121	19207	21	19	7374893	19207	34	17
7345124	19207	67	6	7375146	19207	13	1
7345125	19207	67	- 5	7375373	19207	34	3
7345125	19207	68	5	7375377	19207	34	5
7345136	19207	67	11	7385988	19207	118	9
7345138	19207	67	12	7389566	19207	48	1
7345139	19207	67	8	7410218	19207	26	6
7345140	19207	88	10	7410218	19207	28	2
7345149	19207	88	11	7410218	19207	30	2
7345157	19207	129	5	7411761	19207	58	2
7345176	19207	102	5	7413827	19207	102	12
7345178	19207	102	11	7520725	19207	4	5
7345178	19207	102	17	7520725	19207	64	15
7345178	19207	102	26	7521550	19207	37	3
7345178	19207	102	1	7521550	19207	90	8
7345179	19207	102	18	7521550	19207	91	5
7345187	19207	26	21	7521550	19207	96	7
7345189	19207	91	2	7524043	19207	120	2
7345194	19207	91	1	7525940	19207	42	2
7345195	19207	97	3	7525997	19207	46	7
	19207	39	4	7526020	19207	46	2
7345210			1000	7528480	19207	44	15
7345234	19207	135	6	7535871	19207	126	20
7345244	19207	135	0	7535885	19207	BULK	20
7345298	19207	BULK		11	19207	112	16
7345299	19207	BULK		7535950		The state of the s	1
7345299	19207	126	6	7535958	19207	111	11
7345299	19207	148	11	7535960	19207	129	0.000000
7345300	19207	BULK		7535978	19207	123	1
7345300	19207	126	5	7535983	19207	8	9
7345301	19207			7536094	19207	120	3
7345301	19207	BULK		7536099	19207	147	9
7345301-1	19207	127	1	7536099-1	19207	25	23
7345304	19207	BULK		7536103	19207	147	19
7345391	19207	127	5	7536114	19207	123	6
7345392	19207	127	5	7536117	19207	147	6
7347547	19207	34	27	7536127	19207	123	4
7347734	19207	36	1	7536130	19207	123	8
7347734	19207	46	12	7536132	19207	61	15
7348578	19207	35	2	7536132	19207	63	15

Manufacturers Part Number Cross Referened to Figure and Item Number — Continued

Part No.	FSCM	Fig. No.	Item No.	Part No.	FSCM	Fig. No.	Iter No
536140	19207	60	20	8338566	19207	41	18
536140	19207	62	19	8338566	19207	42	5
536151	19207	51	8	8338566	19207	45	8
536186	19207	9	15	8338566	19207	46	11
36186	19207	15	6	8338566	19207	47	10
38146	19207	41	5	8338566	19207	56	4
97462	19207	67	24	8338566	19207		
97462	19207	68	15			70	40
			0.00	8338567	19207	41	17
97487	19207	84	8	8338567	19207	42	7
97608	19207	61	10	8338567	19207	45	9
97608	19207	63	10	8338567	19207	46	10
00242	19207	116	23	8338567	19207	47	9
03461	19207	18	5	8338567	19207	56	6
03461	19207	21	9	8338567	19207	70	41
03467	19207	51	5	8338572	19207	49	5
03467	19207	52	6	8338572	19207	110	10
03467	19207	53	5	The accompanies of the control of th			
			3	8338573	19207	49	4
04051	19207	BULK		8338573	19207	110	11
16721	19207	80	6	8342300	19207	71	7
19775	19207	50	20	8342323	19207	28	5
20853	19207	56	3	8359955	19207	84	9
21422	19207	50	8	8359956	19207	60	8
22333	19207	56	9	8359956	19207	62	7
23309	72869	56	8	8359973	19207	60	11
28831	19207	54	12	8359973	19207	62	10
28831	19207	55	16	8359976	19207	67	9
					1.0000000000000000000000000000000000000	10000	10000
28831	19207	109	10	8359976	19207	68	9
28831	19207	152	12	8359992	19207	23	9
28852	19207	36	19	8359993	19207	83	13
41403	19207	98	6	8359994	19207	83	7
44376	19207	30	1	8366993	19207	116	24
63325	19207	120	9	8376490	19207	48	2
70037	19207	51	14	8376496	19207	13	2
70037	19207	52	16	8378661	19207	46	5
50152	19207	135	5	8378785			1
					19207	46	1
51734	19207	110	5	8380699	19207	38	1
51737	19207	110	12	8386475	19207	43	3
51753	19207	110	6	8386475	19207	44	3
54511	19207	36	17	8386476	19207	43	6
71262	18876	110	7	8386476	19207	44	6
71263	19207	110	9	8386477	19207	43	7
82399	19207	13	7	8386477	19207	44	7
82399	19207	43	4	8389357	19207	81	3
82399	19207	44	4	8396186	19207	39	5
		0.000					
86147	19207	118	12	84001-1	29201	30	3
86167	19207	110	14	8675947	19207	116	8
86168	19207	110	8	8675948	19207	120	4
86170	19207	110	2	8687084	19207	43	2
86254	19207	109	1	8687084	19207	44	2
86297	19207	BULK		8689205	19207	112	12
86298	19207	BULK		8689207	19207	BULK	
86299	19207	BULK		8690460	19207	85	8
98568	19207	27	4	8690460	19207	86	8
U0534A	04741	34	9	8690509		L 0.0000 0	
		56.53			19207	127	6
29624	19207	20	27	8694464	19207	44	11
29624	19207	21	30	8705443	19207	69	21
29781	19207	19	16	8705443	19207	70	21
29786	19207	34	30	8707493	19207	126	2
29787	19207	34	25	8707498	19207	110	16
35233	19207	43	9	8707574	19207	109	9
35233	19207	44	10	8707574	19207	118	8
38561	19207	40		8708306	19207	A 100 March 1985	0
		7,533	3			BULK	11
38562 38564	19207 19207	40	2	8710631	19207	118	11
	1 10207	40	1	8710635	19207	118	15

Manufacturers Part Number Cross Referened to Figure and Item Number - Continued

Part No.	FSCM	Fig. No.	Item No.	Part No.	FSCM	Fig. No.	Item No.
3710636	19207	118	13	8754067	19207	11	4
710637	19207	109	17	8754068	19207	11	8
710670	19207	118	24	8754069	19207	11	2
710856	19207	118	19	8754071	19207	11	3
711121	19207	122	8	8754072	19207	69	26
712325	19207	18	15	8754072	19207	70	26
	19207	19	18	8754073	19207	11	1
712325		77	7113	8754076	19207	11	11
712348	19207		1	A STANDON STANDS OF THE STANDS		58	1000
712351	19207	134	1	8754081	19207		1
712356	19207	56	1	8754098	19207	57	2
712357	19207	43	1	8754098	19207	87	3
712360	19207	43	13	8754099	19207	57	3
712391	19207	61	. 16	8754124	19207	49	9
712391	19207	71	17	8754125	19207	49	8
712392	19207	61	16	8754126	19207	32	1
712392	19207	71	17	8754127	19207	. 32	9
712393	19207	67	25	8754129	19207	23	2
712393	19207	68	28	8754130	19207	23	5
712394	19207	67	29	8754153	19207	24	3
	19207	68	31	8754159	19207	71	27
712394			23	8754160	19207	71	27
712395	19207	67			19207	23	
712395	19207	68	26	8754175			8
712396	19207	67	1	8754176	19207	24	5
712396	19207	68	1	8754177	19207	24	1
712410	19207	133	7	8754179	19207	6	4
712416	19207	135	3	8754182	19207	6	5
712418	19207	122	1	8754183	19207	6	1
719880	19207	122	7	8754184	19207	6	2
720449	19207	110	1	8754200	19207	42	15
720660	19207	122	2	8754216	19207	1	8
724501	19207	109	12	8754237	19207	64	13
724763	19207	56	17	8754263	19207	74	11
				8754263	19207	82	6
741435	19207	41	6			64	14
741437	19207	41	19	8754267	19207		
741441	19207	41	12	8754269	19207	67	19
741442	19207	41	8	8754272	19207	65	3
741442	19207	42	9	8754273	19207	65	12
741443	19207	41	13	8754274	19207	65	6
741446	19207	41	2	8754275	19207	64	12
741447	19207	41	16	8754276	19207	64	18
741461	19207	41	9	8754277	19207	64	17
741462	19207	41	1	8754278	19207	64	7
741491	19207	41	3	8754279	19207	64	6
			7	8754281	19207	64	21
3741492	19207	41		The state of the s	19207	64	3
741492	19207	42	8	8754282			
741644	19207	44	1	8754285	19207	64	16
741645	19207	44	1	8754288	19207	57	7
741646	19207	44	12	8754288	19207	64	10
741648	19207	44	12	8754289	19207	65	1
741650	19207	43	5	8754319	19207	5	4
741650	19207	44	5	8754320	19207	5	5
741651	19207	44	8	8754321	19207	5	3
743027	19207	36	9	8754337	19207	33	15
747986	19207	42	10	8754338	19207	33	1
	19207	42	3	8754354	19207	64	19
747987				8754402	19207	71	26
747988	19207	42	1		19207	71	26
754039	19207	79	6	8754403			
754039	19207	80	14	8754404	19207	71	26
754044	19207	79	2 2	8754412	19207	5	1
754044	19207	80	2	8754415	19207	71	19
754046	19207	79	3	8754416	19207	71	19
3754046	19207	80	3	8754433	19207	8	8
8754047	21450	89	5	8754436	19207	8	6
JIJ TOTI	19207	11	14	8754440	19207	61	20

TM 9-2320-218-20P

Manufacturers Part Number Cross Referened to Figure and Item Number - Continued

Part No.	FSCM	Fig. No.	Item No.	Part No.	FSCM	Fig. No.	Item No.
8754440	19207	63	20	8754667	19207	38	6
8754445	19207	72	11	8754668	19207	75	5
3754445	19207	82	4	8754669-1	19207	36	10
3754456	19207	71	25	8754676	00000	1	6
3754464	19207	84	12	8754679	19207	î	7
3754523	19207	69	20	8754683	19207	î	9
3754523	19207	70	20	8754688	19207	60	12
3754526	19207	68	19	8754688	19207	62	11
3754526	19207	69	34	8754689	19207	60	13
754526	19207	70	36	8754689	19207	62	12
754527	19207	11	6	8754698	19207	61	26
754527	19207	69	25	8754707	19207	24	20
3754527	19207	70	25	8754723	19207	84	
754548	19207	8	7	8754731			3
3754549	19207	15	8		19207	72	16
754551				8754732	19207	72	17
	19207	9	4	8754737	19207	83	12
754554	19207	9	1	8754740	19207	98	2
754571	19207	69	6	8754741	19207	98	14
754571	19207	70	6	8754753	19207	50	23
754572	19207	25	5	8754758	19207	50	31
754579	19207	26	14	8754760	19207	50	21
754580	19207	27	2	8754761	19207	50	22
754585	19207	BULK		8754765	19207	50	18
754585	19207	9	16	8754793	19207	85	3
754586	19207	9	18	8754805	19207	84	1
754587	19207	15	9	8754814	19207	83	9
754588	19207	15	7	8754815	19207	27	6
754589	19207	9	13	8754843	19207	85	9
754589	19207	15	5	8754846	19207	85	16
754590	19207	9	8	8754850	19207	87	2
754590	19207	9	11	8754863	19207	50	19
754591	19207	102	10	8754890	19207	77	5
754593	19207	9	7	8754891	19207	71	5
754593-1	19207	9	7	8754900	19207	88	6
754594	19207	9	12	8754948	19207	88	5
754594-1	19207	9	12	8754955	19207	26	18
754595	19207	9	2	8754955	19207	29	11
754596	19207	9	3	8754975	19207	129	6
754597	19207	28	3	8762093	19207	61	14
754598	19207	27	8	8762093		77.57	
754604	19207	15	18	III	19207	63	14
754604	19207	16		8764823	19207	12	2
			6	8764823	19207	18	3
754604	19207	22	18	8764823	19207	20	22
754613	19207	2	3	8764823	19207	21	25
754618	19207	27	10	8764823	19207	21	34
754620	19207	27	9	905	75543	110	15
754621	19207	27	5	929636	65909	56	11
754660	19207	3	1	9407529	19207	104	8
754661	19207	3	3	9427524	24617	26	17
754663	19207	12	5	959-24	78385	116	7
754663	19207	18	5				

By Order of the Secretary of the Army:

BERNARD W. ROGERS General, United States Army Chief of Staff


Official:

J. C. PENNINGTON
Brigadier General, United States Army
The Adjutant General

## Distribution:

To be distributed in accordance with DA Form 12-38, Organizational maintenance requirements for Truck, ½ Ton, 4x4, M151 Series.

♥U.S. GOVERNMENT PRINTING OFFICE: 1979-650-002/1001





## SOMETHING WRONG WITH THIS MANUAL?

THEN... JOT DOWN THE DOPE ABOUT IT ON THIS FORM. CUT IT OUT, FOLD IT AND DROP IT IN THE MAIL!

FROM: (YOUR UNIT'S COMPLETE ADDRESS)
Commander:
397 Th. Supply and Service Bn. ATTN: SS& John adoe Corpus Christi Jexas 78400

e cam ber 30, 1978

PUBLICATION NUMBER

53

TM 9-2320-218-20P

23

DATE

IN THIS SPACE TELL WHAT IS WRONG

**ORGANIZATIONAL MAINTENANCE REPAIR PARTS AND SPECIAL TOOLS LISTS** 

BE EXACT. . . PIN-POINT WHERE IT IS PAGE PARA-FIGURE TABLE GRAPH NO. NO. NO.

Item 8 muffler NSN 5310-00-678-3242 is moorrect, the NSN should read

2990-00-678-3241

SAMPLE

PRINTED NAME, GRADE OR TITLE, AND TELEPHONE NUMBER

JOHN Q DOE, MOTOR SGT. 838-3421

SIGN HERE:


at. John Q

DA 1 APR 78 2028-2

REPLACES DA FORM 2028-2 (TEST), 1 AUG 74, WHICH WILL BE USED UNTIL EXHAUSTED.

- IF YOUR OUTFIT WANTS TO KNOW ABOUT YOUR MANUAL "FIND," MAKE A CARBON COPY OF THIS AND GIVE IT TO YOUR HEADQUARTERS.

CUT ALONG DO. LLU LINE





# SOMETHING WRONG WITH THIS MANUAL?

THEN... JOT DOWN THE DOPE ABOUT IT ON THIS FORM, CUT IT OUT, FOLD IT AND DROP IT IN THE MAIL!

FROM: (YOUR UNIT'S COMPLETE ADDRESS)

DATE

PUBLICATION NUMBER

CUT ALONG DOLLED LINE

DATE

ORGANIZATIONAL MAINTENANCE **REPAIR PARTS AND SPECIAL TOOLS LISTS** 

TM 9-2320-218-20P BE EXACT. . . PIN-POINT WHERE IT IS IN THIS SPACE TELL WHAT IS WRONG TABLE PAGE FIGURE PARA-NO. GRAPH NO. NO. PRINTED NAME, GRADE OR TITLE, AND TELEPHONE NUMBER SIGN HERE:

FOLD BACK

DEPARTMENT OF THE ARMY

POSTAGE AND FEEDS PAID DEPARTMENT OF THE ARMY DOD 314



CUT ALONG DOTTED LINE

OFFICIAL BUSINESS
PENALTY FOR PRIVATE USE \$300

COMMANDER
U.S. ARMY TANK-AUTOMOTIVE
MATERIEL READINESS COMMAND
ATTN: DRSTA-MBA
WARREN, MI 48090

FOLD BACK



# SOMETHING WRONG WITH THIS MANUAL?

THEN... JOT DOWN THE DOPE ABOUT IT ON THIS FORM, CUT IT OUT, FOLD IT AND DROP IT IN THE MAIL!

FROM: (YOUR UNIT'S COMPLETE ADDRESS)

DATE

PUBLICATION NUMBER

CUT ALONG DOLLED LINE

DATE

ORGANIZATIONAL MAINTENANCE **REPAIR PARTS AND SPECIAL TOOLS LISTS** 

TM 9-2320-218-20P BE EXACT. . . PIN-POINT WHERE IT IS IN THIS SPACE TELL WHAT IS WRONG TABLE PAGE FIGURE PARA-NO. GRAPH NO. NO. PRINTED NAME, GRADE OR TITLE, AND TELEPHONE NUMBER SIGN HERE:

FOLD BACK

DEPARTMENT OF THE ARMY

POSTAGE AND FEEDS PAID DEPARTMENT OF THE ARMY DOD 314



CUT ALONG DOTTED LINE

OFFICIAL BUSINESS
PENALTY FOR PRIVATE USE \$300

COMMANDER
U.S. ARMY TANK-AUTOMOTIVE
MATERIEL READINESS COMMAND
ATTN: DRSTA-MBA
WARREN, MI 48090

FOLD BACK



# SOMETHING WRONG WITH THIS MANUAL?

THEN... JOT DOWN THE DOPE ABOUT IT ON THIS FORM, CUT IT OUT, FOLD IT AND DROP IT IN THE MAIL!

FROM: (YOUR UNIT'S COMPLETE ADDRESS)

DATE

PUBLICATION NUMBER

CUT ALONG DOLLED LINE

DATE

ORGANIZATIONAL MAINTENANCE **REPAIR PARTS AND SPECIAL TOOLS LISTS** 

TM 9-2320-218-20P BE EXACT. . . PIN-POINT WHERE IT IS IN THIS SPACE TELL WHAT IS WRONG TABLE PAGE FIGURE PARA-NO. GRAPH NO. NO. PRINTED NAME, GRADE OR TITLE, AND TELEPHONE NUMBER SIGN HERE:

FOLD BACK

DEPARTMENT OF THE ARMY

POSTAGE AND FEEDS PAID DEPARTMENT OF THE ARMY DOD 314



CUT ALONG DOTTED LINE

OFFICIAL BUSINESS
PENALTY FOR PRIVATE USE \$300

COMMANDER
U.S. ARMY TANK-AUTOMOTIVE
MATERIEL READINESS COMMAND
ATTN: DRSTA-MBA
WARREN, MI 48090

FOLD BACK

## THE METRIC SYSTEM AND EQUIVALENTS

## LINEAR MEASURE

1 Centimeter = 10 Millimeters = 0.01 Meters = 0.3937 Inches 1 Meter = 100 Centimeters = 1,000 Millimeters = 39.37 Inches

1 Kilometer = 1,000 Meters = 0.621 Miles

### WEIGHTS

1 Gram = 0.001 Kilograms = 1,000 Milligrams = 0.035 Ounces

1 Kilogram = 1,000 Grams = 2.2 Lb

1 Metric Ton = 1,000 Kilograms = 1 Megagram = 1.1 Short Tons

### LIQUID MEASURE

1 Milliliter = 0.001 Liters = 0.0338 Fluid Ounces 1 Liter = 1,000 Milliliters = 33.82 Fluid Ounces

### SQUARE MEASURE

1 Sq Centimeter = 100 Sq Millimeters = 0.155 Sq Inches 1 Sq Meter = 10,000 Sq Centimeters = 10.76 Sq Feet

1 Sq Kilometer = 1,000,000 Sq Meters = 0.386 Sq Miles

#### CUBIC MEASURE

1 Cu Centimeter = 1,000 Cu Millimeters = 0.06 Cu Inches 1 Cu Meter = 1,000,000 Cu Centimeters = 35.31 Cu Feet

## **TEMPERATURE**

5/9 (°F -32) = °C

212° Fahrenheit is equivalent to 100° Celsius 90° Fahrenheit is equivalent to 32.2° Cesius

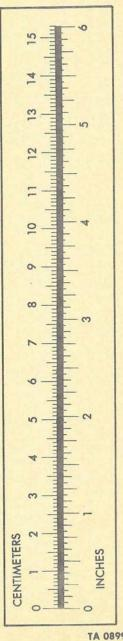
32° Fahrenheit is equivalent to 0° Celsius

9/5 C° +32 = F°

## APPROXIMATE CONVERSION FACTORS

TO CHANGE	ТО	MULTIPLY B
Inches	Centimeters	2.540
Feet	Meters	0.305
Yards	Meters	0.914
	Kilometers	1.609
Miles	Square Centimeters	6.451
Square Inches		0.093
Square Feet	Square Meters	
Square Yards	Square Meters	0.836
Square Miles	Square Kilometers	2.590
Acres	Square Hectometers	0.405
Cubic Feet	Cubic Meters	0.028
Cubic Yards	Cubic Meters	0.765
Fluid Ounces	Milliliters	29.573
	Liters	0.473
Pints		0.946
Quarts	Liters	3.785
Gallons	Liters	AND DESCRIPTION OF THE PERSON
Ounces	Grams	28.349
Pounds	Kilograms	0.454
Short Tons	Metric Tons	0.907
Pound-Feet	Newton-Meters	1.356
	Kilopascals	6.895
Pounds Per Square Inch	Kilometers Per Liter	0.425
Miles Per Gallon		1.609
Miles Per Hour	Kilometers Per Hour	1.009

TO CHANGE	то	MULTIPLY BY
	Inches	0.394
Centimeters		3.280
Meters		1.094
Meters	Yards	0.621
Kilometers	Miles	
Square Centimeters	Square Inches	0.155
Square Meters	Square Feet	10.764
Square Meters	Square Yards	1.196
Square Kilometers	Square Miles	0.386
Square Hectometers	Acres	2.471
Cubic Meters	Cubic Feet	35.315
	Cubic Yards	1.308
Cubic Meters	Fluid Ounces	0.034
Milliliters		2.113
Liters	Pints	1.057
Liters	Quarts	0.264
Liters	Gallons	
Grams	Ounces	0.035
Kilograms	Pounds	2.205
Metric Tons	Short Tons	1.102
Newton-Meters	Pound-Feet	0.738
	Pounds Per Square Inch	0.145
Kilopascals	Miles Per Gallon	2.354
Kilometers Per Liter	Miles Per Hour	0.621
Kilometers Per Hour	Willes Fel Hour	



TA 089991

